Health & Human Services

Health & Human Services	121
Office of Health & Human Services	123
Health & Human Services	127
Office of Health & Human Services	128
Age Strong	129
Age Strong Administration	136
Age Strong Operations	137
Age Strong Transportation	138
Programs & Partnerships	139
Boston Centers for Youth & Families	143
Administrative & Policy	150
Sports & Fitness	151
Youth & Family Services	152
Child Care & Out-of-School	153
Boston VETS	167
Veterans' Services	171
Commission for Persons With Disabilities	173
Disabilities	177
Fair Housing & Equity	179
Fair Housing Commission	185
Office for Immigrant Advancement	187
Immigrant Advancement	192
Public Health Commission	195
Public Health Services	204
PHC Administration	206
Public Health Property	207
Youth Engagement & Employment	229
Youth Engagement & Employment	234

Health & Human Services

Marty Martinez, Chief of Human Services

Cabinet Mission

The Health and Human Services Cabinet is committed to promoting the health and well-being of the City's residents particularly the most vulnerable. The provision of social, recreational, health and support services to city residents, particularly the homeless, persons with disabilities, women, the elderly, youth, immigrants and veterans, will be coordinated and made available in a customer-friendly and culturally sensitive manner. The Cabinet enforces all antidiscrimination laws and protections under the jurisdiction of the City, and advocates for the advancement of policies and legislation to address the needs of individuals and groups, supports disease and injury prevention, delivers emergency health services and health education and promotion services within the City.

Operating Budget		Total Actual '18	Total Actual '19	Total Approp '20	Total Budget '21
	Office of Health & Human Services	0	0	0	2,405,798
	Age Strong	3,568,632	3,723,852	3,965,665	4,446,097
	Boston Centers for Youth & Families	29,151,769	27,468,083	29,605,788	29,051,675
	Boston VETS	3,233,627	2,937,050	4,705,679	4,612,875
	Commission for Persons With Disabilities	428,128	400,491	487,540	510,616
	Fair Housing & Equity	258,665	290,704	318,366	317,514
	Office for Immigrant Advancement	443,901	411,935	627,767	1,125,549
	Public Health Commission	79,563,339	87,967,402	93,405,427	106,473,529
	Youth Engagement & Employment	6,336,200	6,091,124	6,990,581	7,818,028
	Total	122,984,261	129,290,641	140,106,813	156,761,681

Capital Budget Expenditures	Actual '18	Actual '19	Estimated '20	Projected '21
Boston Centers for Youth & Families Public Health Commission	7,999,504 2,061,451	3,597,802 2,630,896	3,750,000 2,652,300	15,700,000 18,642,381
Total	10,060,955	6,228,698	6,402,300	34,342,381

External Funds Expenditures		Total Actual '18	Total Actual '19	Total Approp '20	Total Budget '21
	Age Strong	7,656,314	7,181,393	6,704,203	7,636,308
	Boston Centers for Youth & Families	1,364,631	1,709,416	1,414,333	1,168,014
	Fair Housing & Equity	740,267	711,800	791,543	737,846
	Office for Immigrant Advancement	347,514	254,130	241,000	241,000
-	Youth Engagement & Employment	950,818	856,047	936,920	1,000,000
	Total	11,059,544	10,712,786	10,087,999	10,783,168

Office of Health & Human Services Operating Budget

Marty Martinez, Chief of Health & Human Services, Appropriation 388000

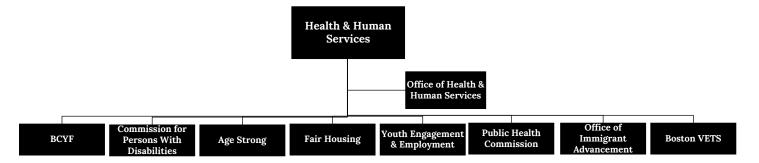
Department Mission

The Office of Health & Human Services oversees all programs and operations of the Health & Human Services Cabinet. The Office also provides centralized policy development and coordination.

Operating Budget	Program Name	Total Actual '18	Total Actual '19	Total Approp	Total Budget '21
	Mayor's Office of Food Access Office of Health & Human Services	0	0 0	0	774,722 1,631,076
	Total	0	0	0	2,405,798
Operating Budget		Actual '18	Actual '19	Approp '20	Budget '21

Operating Budget	Actual '18	Actual '19	Approp '20	Budget '21
Personnel Services Non Personnel	0	0	0	945,648 1,460,150
Total	0	0	0	2,405,798

Office of Health & Human Services Operating Budget



Description of Services

The Office of Health & Human Services oversees the operations of the individual departments within the cabinet. The Office also provides policy development and support for those departments and the Food Access and Public Safety programs.

Department History

Personnel Services	FY18 Expenditure	FY19 Expenditure	FY20 Appropriation	FY21 Adopted	Inc/Dec 20 vs 21
51000 Permanent Employees 51100 Emergency Employees 51200 Overtime 51600 Unemployment Compensation	0 0 0 0	0 0 0 0	0 0 0 0	945,648 0 0 0	945,648 0 0 0
51700 Workers' Compensation Total Personnel Services	0	0	0	0 945,648	0 945,648
Contractual Services	FY18 Expenditure	FY19 Expenditure	FY20 Appropriation	FY21 Adopted	Inc/Dec 20 vs 21
52100 Communications 52200 Utilities 52400 Snow Removal 52500 Garbage/Waste Removal 52600 Repairs Buildings & Structures 52700 Repairs & Service of Equipment 52800 Transportation of Persons 52900 Contracted Services Total Contractual Services	0 0 0 0 0 0 0	0 0 0 0 0 0 0 0	0 0 0 0 0 0 0 0	1,000 0 0 0 0 0 0 1,447,000 1,448,000	1,000 0 0 0 0 0 0 1,447,000 1,448,000
Supplies & Materials	FY18 Expenditure	FY19 Expenditure	FY20 Appropriation	FY21 Adopted	Inc/Dec 20 vs 21
53000 Auto Energy Supplies 53200 Food Supplies 53400 Custodial Supplies 53500 Med, Dental, & Hosp Supply 53600 Office Supplies and Materials 53700 Clothing Allowance 53800 Educational Supplies & Mat	0 0 0 0 0 0	0 0 0 0 0 0	0 0 0 0 0 0	0 500 0 0 11,500 0	0 500 0 0 11,500 0
53900 Misc Supplies & Materials Total Supplies & Materials	0	0	0	0 12,000	0 12,000
				-	
Total Supplies & Materials	0	0	0	12,000	12,000
Total Supplies & Materials Current Chgs & Oblig 54300 Workers' Comp Medical 54400 Legal Liabilities 54500 Aid To Veterans 54600 Current Charges H&I 54700 Indemnification 54800 Reserve Account 54900 Other Current Charges	0 FY18 Expenditure 0 0 0 0 0 0	0 FY19 Expenditure 0 0 0 0 0 0 0 0 0 0	0 FY20 Appropriation 0 0 0 0 0 0 0 0 0 0 0 0	12,000 FY21 Adopted 0 0 0 0 0 0 150	12,000 Inc/Dec 20 vs 21 0 0 0 0 0 0 0 150
Total Supplies & Materials Current Chgs & Oblig 54300 Workers' Comp Medical 54400 Legal Liabilities 54500 Aid To Veterans 54600 Current Charges H&I 54700 Indemnification 54800 Reserve Account 54900 Other Current Charges Total Current Chgs & Oblig	0 FY18 Expenditure 0 0 0 0 0 0 0	0 FY19 Expenditure 0 0 0 0 0 0 0	0 FY20 Appropriation 0 0 0 0 0 0 0	12,000 FY21 Adopted 0 0 0 0 0 150 150	12,000 Inc/Dec 20 vs 21 0 0 0 0 0 0 150 150
Total Supplies & Materials Current Chgs & Oblig 54300 Workers' Comp Medical 54400 Legal Liabilities 54500 Aid To Veterans 54600 Current Charges H&I 54700 Indemnification 54800 Reserve Account 54900 Other Current Charges Total Current Chgs & Oblig Equipment 55000 Automotive Equipment 55400 Lease/Purchase 55600 Office Furniture & Equipment 55900 Misc Equipment	0 FY18 Expenditure 0 0 0 0 0 0 0 0 0 FY18 Expenditure 0 0 0 0 0 0 0 0 0 0	FY19 Expenditure 0 0 0 0 0 0 0 0 0 FY19 Expenditure 0 0 0 0 0 0 0 0 0 0 0 0 0 0 0 0 0 0	FY20 Appropriation 0 0 0 0 0 0 0 0 0 0 FY20 Appropriation 0 0 0 0 0 0 0 0 0 0 0 0 0 0 0 0 0 0	12,000 FY21 Adopted 0 0 0 0 150 150 FY21 Adopted 0 0 0 0 0 0 0 0 0 0 0 0 0 0 0 0 0 0	12,000 Inc/Dec 20 vs 21 0 0 0 0 0 150 150 Inc/Dec 20 vs 21 0 0 0 0 0 0 0 0 0 0 0 0 0 0 0 0 0 0
Current Chgs & Oblig 54300 Workers' Comp Medical 54400 Legal Liabilities 54500 Aid To Veterans 54600 Current Charges H&I 54700 Indemnification 54800 Reserve Account 54900 Other Current Charges Total Current Chgs & Oblig Equipment 55000 Automotive Equipment 55400 Lease/Purchase 55600 Office Furniture & Equipment 55900 Misc Equipment Total Equipment	0 FY18 Expenditure 0 0 0 0 0 0 0 0 FY18 Expenditure 0 0 0 0 0 0 0 0 0 0 0 0 0	FY19 Expenditure 0 0 0 0 0 0 0 0 0 FY19 Expenditure 0 0 0 0 0 0 0 0 0 0 0	FY20 Appropriation 0 0 0 0 0 0 0 0 0 0 FY20 Appropriation 0 0 0 0 0 0 0 0 0 0 0 0 0 0 0 0 0 0 0	12,000 FY21 Adopted 0 0 0 0 0 150 150 FY21 Adopted 0 0 0 0 0 0 0 0 0 0 0 0 0	12,000 Inc/Dec 20 vs 21 0 0 0 0 0 150 150 Inc/Dec 20 vs 21 0 0 0 0 0 0 0 0 0 0 0 0 0 0 0 0 0 0

Department Personnel

Title	Union Code	Grade	Position	FY21 Salary	Title	Union Code	Grade	Position	FY21 Salary
Chief of Human Services Dir of Food Initiative Spec Asst to Chief of Human Services	CDH EXM MYN	NG NG NG	1.00 1.00 4.00	150,412 92,065 281,576	Special Asst II Staff - Asst Staff Assistant II Staff Asst Total	MYO MYN MYO MYO	11 NG 06 05	1.00 1.00 2.00 1.00	105,141 46,947 111,900 55,607 843,648
					Adjustments Differential Payments Other Chargebacks Salary Savings FY21 Total Request				0 102,000 0 0 945,648

Program 1. Health & Human Services

Marty Martinez, Manager, Organization 388100

Program Description

The Office of Health & Human Services oversees all programs and operations of the Health & Human Services Cabinet. The Office also provides centralized policy development and coordination

Operating Budget	Actual '18	Actual '19	Approp '20	Budget '21
Personnel Services Non Personnel	0	0 0	0 0	586,076 1,045,000
Total	0	0	0	1,631,076

Program 2. Mayor's Office Food Access

Catalina Lopez-Ospina, Director, Organization 388200

Program Description

The Office of Food Access works to make healthy food more available and affordable in Boston

Operating Budget	Actual '18	Actual '19	Approp '20	Budget '21
Personnel Services	0	0	0	359,572
Non Personnel	0	0	0	415,150
Total	0	0	0	774,722

Age Strong Operating Budget

Emily Shea, Commissioner, Appropriation 387000

Department Mission

The mission of the Age Strong Commission is to enhance the quality of life for Boston's senior citizens through developing, planning, coordinating, implementing, and monitoring the delivery of programs and services to the elderly in an efficient and effective manner. These activities are provided in collaboration with various federal, state, and City agencies, along with neighborhood service providers and senior citizen groups.

Selected Performance Goals

Age Strong Operations

Keep older adults engaged, informed and connected to resources, services, and programs.

Age Strong Transportation

• Provide accessible, reliable, discounted and free transportation options to Boston's older adults.

Programs & Partnerships

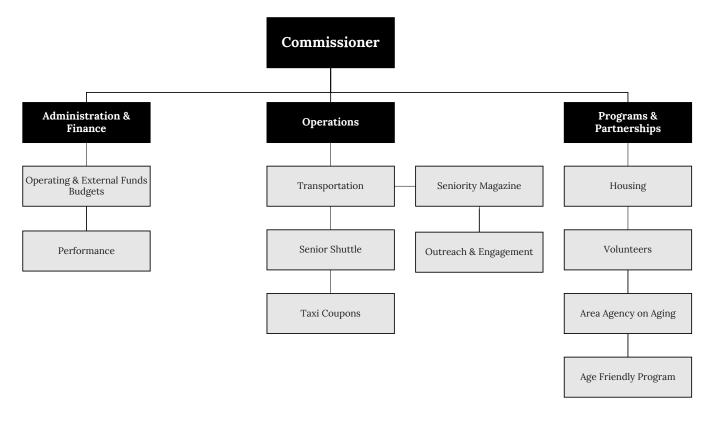
- Promote meaningful volunteer engagement opportunities to Boston's older adults.
- Set course for successful aging programs, policies and practices in Boston.

Operating Budget	Program Name	Total Actual '18	Total Actual '19	Total Approp '20	Total Budget '21
	Age Strong Administration Age Strong Operations Age Strong Transportation Programs & Partnerships	972,677 955,975 1,455,308 184,672	1,061,716 1,015,786 1,378,199 268,151	975,121 830,607 1,534,829 625,108	1,002,773 1,268,483 1,514,701 660,140
	Total	3,568,632	3,723,852	3,965,665	4,446,097

External Funds Budget	Fund Name	Total Actual '18	Total Actual '19	Total Approp	Total Budget '21
	Area Agency On Aging (AAA)	4,144,039	4,613,075	3,389,982	4,109,288
	ARRA - Congregate Nutrition Services	0	0	0	0
	ARRA - Home Delivered Nutrition Services	0	0	0	0
	Boston Partnership Older Adults	0	0	0	0
	Elderly Universal Fund	113,855	46,266	101,425	100,000
	EOEA Formula Grant	1,032,833	1,019,747	1,082,988	1,064,286
	Keep Seniors Connect	0	0	0	0
	MassDOT Mobility Management Grant	0	35,000	0	0
	MCOA Respite	0	23,746	64,085	68,195
	Medicare Rx Program	0	0	0	0
	Mobility Assistance Program	0	0	0	35,000
	Nutrition Services Incentive Program	371,122	387,318	349,004	352,818
	Prevention Wellness Trust Fund	67,176	0	0	0
	Reach 2010	0	0	0	0
	Retired Senior Volunteers Program	137,323	120,889	125,783	137,753
	S.H.I.N.E.	0	0	0	0
	Senior Aides Program	0	0	0	0
	Senior Companion Program	268,418	272,829	233,330	280,840
	State Elder Lunch Program	1,521,548	1,681,892	1,488,128	1,488,128

	Total	7,656,314	8,200,762	6,834,725	7,636,308
Operating Budget		Actual '18	Actual '19	Approp '20	Budget '21
	Personnel Services Non Personnel	2,786,666 781,966	2,902,048 821,804	3,048,659 917,006	3,327,606 1,118,491
	Total	3,568,632	3,723,852	3,965,665	4,446,097

Age Strong Operating Budget



Authorizing Statutes

- Enabling Legislation, CBC Ord. § 12-3.1.
- Powers and Duties, CBC Ord. § 12-3.2.

Description of Services

Those services which are developed, planned, coordinated, and delivered by the Age Strong Commission include assistance in applying for government benefits and community-based services, discount programs, health screening programs, housing programs, transportation, advocacy, employment and volunteer programs, counseling services and information and referrals. The Commission also coordinates and monitors neighborhood-based nutrition, legal, health, transportation and other elderly services, and senior centers.

Department History

Personnel Services	FY18 Expenditure	FY19 Expenditure	FY20 Appropriation	FY21 Adopted	Inc/Dec 20 vs 21
51000 Permanent Employees	2,682,649	2,831,897	3,009,001	3,287,948	278,947
51100 Emergency Employees	0	0	0	0	0
51200 Overtime 51600 Unemployment Compensation	18,756 3,261	27,282 0	11,500 5,000	11,500 5,000	0
51700 Workers' Compensation	82,000	42,869	23,158	23,158	0
Total Personnel Services	2,786,666	2,902,048	3,048,659	3,327,606	278,947
Contractual Services	FY18 Expenditure	FY19 Expenditure	FY20 Appropriation	FY21 Adopted	Inc/Dec 20 vs 21
52100 Communications	27,515	45,918	26,000	26,000	0
52200 Utilities	0	0	0	0	0
52400 Snow Removal	0	0	0	0	0
52500 Garbage/Waste Removal 52600 Repairs Buildings & Structures	0	0	0	0	0
52700 Repairs & Service of Equipment	66,979	62,624	69,655	72,000	2,345
52800 Transportation of Persons	56,793	46,020	53,800	42,300	-11,500
52900 Contracted Services	339,366	367,861	501,800	716,800	215,000
Total Contractual Services	490,653	522,423	651,255	857,100	205,845
Supplies & Materials	FY18 Expenditure	FY19 Expenditure	FY20 Appropriation	FY21 Adopted	Inc/Dec 20 vs 21
53000 Auto Energy Supplies	69,112	64,023	65,160	60,000	-5,160
53200 Food Supplies	85,858	98,237	112,126	112,126	0
53400 Custodial Supplies 53500 Med, Dental, & Hosp Supply	0	0	0	0	0
53600 Office Supplies and Materials	11,110	12,271	11,200	10,200	-1,000
53700 Clothing Allowance	15,050	8,571	12,250	12,250	0
53800 Educational Supplies & Mat	0	0	0	0	0
53900 Misc Supplies & Materials	8,363	12,890	13,975	13,975	-6 160
Total Supplies & Materials	189,493	195,992	214,711	208,551	-6,160
			214,711 FY20 Appropriation	208,551 FY21 Adopted	
Total Supplies & Materials Current Chgs & Oblig 54300 Workers' Comp Medical	189,493 FY18 Expenditure 22,492	195,992 FY19 Expenditure 1,977	214,711 FY20 Appropriation 5,000	208,551 FY21 Adopted 5,000	-6,160 Inc/Dec 20 vs 21
Total Supplies & Materials Current Chgs & Oblig 54300 Workers' Comp Medical 54400 Legal Liabilities	189,493 FY18 Expenditure 22,492 845	195,992 FY19 Expenditure 1,977 0	214,711 FY20 Appropriation 5,000 6,040	208,551 FY21 Adopted 5,000 6,640	-6,160 Inc/Dec 20 vs 21 0 600
Total Supplies & Materials Current Chgs & Oblig 54300 Workers' Comp Medical 54400 Legal Liabilities 54500 Aid To Veterans	189,493 FY18 Expenditure 22,492 845 0	195,992 FY19 Expenditure 1,977	214,711 FY20 Appropriation 5,000	208,551 FY21 Adopted 5,000 6,640 0	-6,160 Inc/Dec 20 vs 21
Total Supplies & Materials Current Chgs & Oblig 54300 Workers' Comp Medical 54400 Legal Liabilities	189,493 FY18 Expenditure 22,492 845	195,992 FY19 Expenditure 1,977 0 0	214,711 FY20 Appropriation 5,000 6,040 0	208,551 FY21 Adopted 5,000 6,640	-6,160 Inc/Dec 20 vs 21 0 600 0
Total Supplies & Materials Current Chgs & Oblig 54300 Workers' Comp Medical 54400 Legal Liabilities 54500 Aid To Veterans 54600 Current Charges H&I 54700 Indemnification 54800 Reserve Account	189,493 FY18 Expenditure 22,492 845 0 0 0 0	195,992 FY19 Expenditure 1,977 0 0 0 0 0 0	214,711 FY20 Appropriation 5,000 6,040 0 0 0 0	208,551 FY21 Adopted 5,000 6,640 0 0 0 0	-6,160 Inc/Dec 20 vs 21 0 600 0 0 0 0
Total Supplies & Materials Current Chgs & Oblig 54300 Workers' Comp Medical 54400 Legal Liabilities 54500 Aid To Veterans 54600 Current Charges H&I 54700 Indemnification 54800 Reserve Account 54900 Other Current Charges	189,493 FY18 Expenditure 22,492 845 0 0 0 21,778	195,992 FY19 Expenditure 1,977 0 0 0 0 0 73,059	214,711 FY20 Appropriation 5,000 6,040 0 0 0 40,000	208,551 FY21 Adopted 5,000 6,640 0 0 0 41,200	-6,160 Inc/Dec 20 vs 21 0 600 0 0 0 1,200
Total Supplies & Materials Current Chgs & Oblig 54300 Workers' Comp Medical 54400 Legal Liabilities 54500 Aid To Veterans 54600 Current Charges H&I 54700 Indemnification 54800 Reserve Account 54900 Other Current Charges Total Current Chgs & Oblig	189,493 FY18 Expenditure 22,492 845 0 0 0 21,778 45,115	195,992 FY19 Expenditure 1,977 0 0 0 0 73,059 75,036	214,711 FY20 Appropriation 5,000 6,040 0 0 0 40,000 51,040	208,551 FY21 Adopted 5,000 6,640 0 0 0 41,200 52,840	-6,160 Inc/Dec 20 vs 21 0 600 0 0 0 1,200 1,800
Current Chgs & Oblig 54300 Workers' Comp Medical 54400 Legal Liabilities 54500 Aid To Veterans 54600 Current Charges H&I 54700 Indemnification 54800 Reserve Account 54900 Other Current Charges Total Current Chgs & Oblig Equipment	189,493 FY18 Expenditure 22,492 845 0 0 0 21,778 45,115 FY18 Expenditure	195,992 FY19 Expenditure 1,977 0 0 0 0 73,059 75,036 FY19 Expenditure	214,711 FY20 Appropriation 5,000 6,040 0 0 40,000 51,040 FY20 Appropriation	208,551 FY21 Adopted 5,000 6,640 0 0 41,200 52,840 FY21 Adopted	-6,160 Inc/Dec 20 vs 21 0 600 0 0 0 1,200 1,800 Inc/Dec 20 vs 21
Current Chgs & Oblig 54300 Workers' Comp Medical 54400 Legal Liabilities 54500 Aid To Veterans 54600 Current Charges H&I 54700 Indemnification 54800 Reserve Account 54900 Other Current Charges Total Current Chgs & Oblig Equipment 55000 Automotive Equipment	189,493 FY18 Expenditure 22,492 845 0 0 0 21,778 45,115 FY18 Expenditure 0	195,992 FY19 Expenditure 1,977 0 0 0 0 73,059 75,036 FY19 Expenditure	214,711 FY20 Appropriation 5,000 6,040 0 0 40,000 51,040 FY20 Appropriation	208,551 FY21 Adopted 5,000 6,640 0 0 41,200 52,840 FY21 Adopted	-6,160 Inc/Dec 20 vs 21 0 600 0 0 0 1,200 1,800 Inc/Dec 20 vs 21
Current Chgs & Oblig 54300 Workers' Comp Medical 54400 Legal Liabilities 54500 Aid To Veterans 54600 Current Charges H&I 54700 Indemnification 54800 Reserve Account 54900 Other Current Charges Total Current Chgs & Oblig Equipment 55000 Automotive Equipment 55400 Lease/Purchase	189,493 FY18 Expenditure 22,492 845 0 0 0 21,778 45,115 FY18 Expenditure 0 56,705	195,992 FY19 Expenditure 1,977 0 0 0 0 73,059 75,036 FY19 Expenditure 0 28,353	214,711 FY20 Appropriation 5,000 6,040 0 0 40,000 51,040 FY20 Appropriation 0 0	208,551 FY21 Adopted 5,000 6,640 0 0 41,200 52,840 FY21 Adopted 0 0 0	-6,160 Inc/Dec 20 vs 21 0 600 0 0 0 1,200 1,800 Inc/Dec 20 vs 21 0 0
Current Chgs & Oblig 54300 Workers' Comp Medical 54400 Legal Liabilities 54500 Aid To Veterans 54600 Current Charges H&I 54700 Indemnification 54800 Reserve Account 54900 Other Current Charges Total Current Chgs & Oblig Equipment 55000 Automotive Equipment 55400 Lease/Purchase 55600 Office Furniture & Equipment	189,493 FY18 Expenditure 22,492 845 0 0 0 21,778 45,115 FY18 Expenditure 0 56,705 0	195,992 FY19 Expenditure 1,977 0 0 0 0 73,059 75,036 FY19 Expenditure	214,711 FY20 Appropriation 5,000 6,040 0 0 40,000 51,040 FY20 Appropriation 0 0 0	208,551 FY21 Adopted 5,000 6,640 0 0 41,200 52,840 FY21 Adopted 0 0 0 0 0 0	-6,160 Inc/Dec 20 vs 21 0 600 0 0 0 1,200 1,800 Inc/Dec 20 vs 21 0 0 0
Current Chgs & Oblig 54300 Workers' Comp Medical 54400 Legal Liabilities 54500 Aid To Veterans 54600 Current Charges H&I 54700 Indemnification 54800 Reserve Account 54900 Other Current Charges Total Current Chgs & Oblig Equipment 55000 Automotive Equipment 55400 Lease/Purchase	189,493 FY18 Expenditure 22,492 845 0 0 0 21,778 45,115 FY18 Expenditure 0 56,705	195,992 FY19 Expenditure 1,977 0 0 0 0 73,059 75,036 FY19 Expenditure 0 28,353 0	214,711 FY20 Appropriation 5,000 6,040 0 0 40,000 51,040 FY20 Appropriation 0 0	208,551 FY21 Adopted 5,000 6,640 0 0 41,200 52,840 FY21 Adopted 0 0 0	-6,160 Inc/Dec 20 vs 21 0 600 0 0 0 1,200 1,800 Inc/Dec 20 vs 21 0 0
Current Chgs & Oblig 54300 Workers' Comp Medical 54400 Legal Liabilities 54500 Aid To Veterans 54600 Current Charges H&I 54700 Indemnification 54800 Reserve Account 54900 Other Current Charges Total Current Chgs & Oblig Equipment 55000 Automotive Equipment 55400 Lease/Purchase 55600 Office Furniture & Equipment 55900 Misc Equipment	189,493 FY18 Expenditure 22,492 845 0 0 0 21,778 45,115 FY18 Expenditure 0 56,705 0 0	195,992 FY19 Expenditure 1,977 0 0 0 0 73,059 75,036 FY19 Expenditure 0 28,353 0 0	214,711 FY20 Appropriation 5,000 6,040 0 0 40,000 51,040 FY20 Appropriation 0 0 0 0 0 0 0 0 0 0 0 0 0 0 0 0 0 0	208,551 FY21 Adopted 5,000 6,640 0 0 41,200 52,840 FY21 Adopted 0 0 0 0 0 0	-6,160 Inc/Dec 20 vs 21 0 600 0 0 0 1,200 1,800 Inc/Dec 20 vs 21 0 0 0 0
Current Chgs & Oblig 54300 Workers' Comp Medical 54400 Legal Liabilities 54500 Aid To Veterans 54600 Current Charges H&I 54700 Indemnification 54800 Reserve Account 54900 Other Current Charges Total Current Chgs & Oblig Equipment 55000 Automotive Equipment 55400 Lease/Purchase 55600 Office Furniture & Equipment Total Equipment Other	189,493 FY18 Expenditure 22,492 845 0 0 20 21,778 45,115 FY18 Expenditure 0 56,705 0 0 56,705 FY18 Expenditure	195,992 FY19 Expenditure 1,977 0 0 0 0 73,059 75,036 FY19 Expenditure 0 28,353 0 0 28,353	214,711 FY20 Appropriation 5,000 6,040 0 0 40,000 51,040 FY20 Appropriation 0 0 0 0 0 0 0 0 0 0 0 0 0 0 0 0 0 0	208,551 FY21 Adopted 5,000 6,640 0 0 41,200 52,840 FY21 Adopted 0 0 0 0 0 FY21 Adopted	-6,160 Inc/Dec 20 vs 21 0 600 0 0 1,200 1,800 Inc/Dec 20 vs 21 0 0 0 0 0 0 0 0 0 0 0 0 0 0 0 0 0 0
Current Chgs & Oblig 54300 Workers' Comp Medical 54400 Legal Liabilities 54500 Aid To Veterans 54600 Current Charges H&I 54700 Indemnification 54800 Reserve Account 54900 Other Current Charges Total Current Chgs & Oblig Equipment 55000 Automotive Equipment 55400 Lease/Purchase 55600 Office Furniture & Equipment 55900 Misc Equipment Total Equipment	189,493 FY18 Expenditure 22,492 845 0 0 20 21,778 45,115 FY18 Expenditure 0 56,705 0 0 56,705	195,992 FY19 Expenditure 1,977 0 0 0 0 73,059 75,036 FY19 Expenditure 0 28,353 0 0 28,353	214,711 FY20 Appropriation 5,000 6,040 0 0 40,000 51,040 FY20 Appropriation 0 0 0 0 0 0 0 FY20 Appropriation	208,551 FY21 Adopted 5,000 6,640 0 0 41,200 52,840 FY21 Adopted 0 0 0 0 0 0	-6,160 Inc/Dec 20 vs 21 0 600 0 0 1,200 1,800 Inc/Dec 20 vs 21 0 0 0 0 Inc/Dec 20 vs 21
Total Supplies & Materials Current Chgs & Oblig 54300 Workers' Comp Medical 54400 Legal Liabilities 54500 Aid To Veterans 54600 Current Charges H&I 54700 Indemnification 54800 Reserve Account 54900 Other Current Charges Total Current Chgs & Oblig Equipment 55000 Automotive Equipment 55400 Lease/Purchase 55600 Office Furniture & Equipment Total Equipment Other 56200 Special Appropriation 57200 Structures & Improvements 58000 Land & Non-Structure	189,493 FY18 Expenditure 22,492 845 0 0 20 21,778 45,115 FY18 Expenditure 0 56,705 0 0 56,705 FY18 Expenditure	195,992 FY19 Expenditure 1,977 0 0 0 0 73,059 75,036 FY19 Expenditure 0 28,353 0 0 28,353 FY19 Expenditure	214,711 FY20 Appropriation 5,000 6,040 0 0 40,000 51,040 FY20 Appropriation 0 0 0 0 0 0 0 0 0 0 0 0 0 0 0 0 0 0	208,551 FY21 Adopted 5,000 6,640 0 0 41,200 52,840 FY21 Adopted 0 0 0 0 0 0 0 0 0 0 0 0 0 0 0 0 0 0	-6,160 Inc/Dec 20 vs 21 0 600 0 0 1,200 1,800 Inc/Dec 20 vs 21 0 Inc/Dec 20 vs 21
Total Supplies & Materials Current Chgs & Oblig 54300 Workers' Comp Medical 54400 Legal Liabilities 54500 Aid To Veterans 54600 Current Charges H&I 54700 Indemnification 54800 Reserve Account 54900 Other Current Charges Total Current Chgs & Oblig Equipment 55000 Automotive Equipment 55400 Lease/Purchase 55600 Office Furniture & Equipment 55900 Misc Equipment Total Equipment Other 56200 Special Appropriation 57200 Structures & Improvements	189,493 FY18 Expenditure 22,492 845 0 0 0 21,778 45,115 FY18 Expenditure 0 56,705 0 0 56,705 FY18 Expenditure	195,992 FY19 Expenditure 1,977 0 0 0 0 73,059 75,036 FY19 Expenditure 0 28,353 0 0 28,353 FY19 Expenditure	214,711 FY20 Appropriation 5,000 6,040 0 0 40,000 51,040 FY20 Appropriation 0 0 0 0 0 0 0 0 0 0 0 0 0 0 0 0 0 0	208,551 FY21 Adopted 5,000 6,640 0 0 41,200 52,840 FY21 Adopted 0 0 0 FY21 Adopted	-6,160 Inc/Dec 20 vs 21 0 600 0 0 1,200 1,800 Inc/Dec 20 vs 21 0 0 0 Inc/Dec 20 vs 21 0 0 0 0 0

Department Personnel

Title	Union Code	Grade	Position	FY21 Salary	Title	Union Code	Grade	Position	FY21 Salary
Adm Dir for Age-Friendly Boston	EXM	05	1.00	80,858	Dispatcher	AFT	10	1.00	40,069
Adm Dir for Transportation	EXM	05	1.00	80,858	Driver	AFT	10	21.00	965,566
Adm Dir of Volunteer Programs	EXM	05	0.30	22,415	Exec Asst	MYO	06	1.00	59,815
Admin Dir of Outreach & Engagement	EXM	05	1.00	80,858	Executive Director	MYO	08	1.00	82,608
Admin Director of Communications	EXM	05	1.00	80,858	Fleet Main Manager	SU6	12	1.00	64,998
Administrative Assistant	SU6	07	1.20	47,948	Housing Spec	SU6	11	2.00	101,609
Advocacy & Benefits Coordinator	SU6	14	0.63	36,947	Office Clerk	SU6	04	1.00	47,546
Advocacy Representative	SU6	10	5.04	272,005	Office Manager	SU6	15	1.00	73,088
Asst Dir	MYO	05	1.00	50,631	Outreach & Engagement Spc (Elderly)	SU6	15	1.00	73,088
Commissioner Elderly Affairs	CDH	NG	1.00	105,288	Prin Personnel Officer (Elderly)	SE1	06	1.00	60,314
Dep Commis of Prgs & Partnership	MYN	NG	0.50	42,565	Receptnist	SU6	06	1.00	41,457
Dep Commissioner of Finance	MYN	NG	0.80	68,104	Scheduler	AFT	10	3.00	148,252
Dep Commissioner of Operations	MYN	NG	1.00	85,130	Scheduling Manager	SU6	15	1.00	73,088
Director of Development	SU6	15	1.00	53,429	SrBudgetAnalyst(Eld/Fiscal) Staff Assistant I	SE1 MYO	06 05	1.00 2.00	90,319 114,724
					Total			55	3,144,435
					Adjustments				
					Differential Payments				0
					Other				254,200
					Chargebacks				110.690
					Salary Savings FY21 Total Request				-110,689 3,287,946

External Funds History

Personnel Services	FY18 Expenditure	FY19 Expenditure	FY20 Appropriation	FY21 Adopted	Inc/Dec 20 vs 21
51000 Permanent Employees	1,177,278	1,092,967	1,276,936	1,323,952	47,016
51100 Emergency Employees 51200 Overtime	122,729 0	180,175 312	153,000 0	240,431 0	87,431 0
51300 Part Time Employees	0	0	0	0	0
51400 Health Insurance	310,965	293,309	194,716	208,277	13,561
51500 Pension & Annuity 51600 Unemployment Compensation	114,374	103,826 0	116,677 0	124,965 0	8,288 0
51700 Workers' Compensation	0	0	0	0	0
51800 Indirect Costs 51900 Medicare	0 15,901	0 14,240	26,801 18,800	22,972 20,132	-3,829 1,332
Total Personnel Services	1,741,247	1,684,829	1,786,930	1,940,729	153,799
Contractual Services	FY18 Expenditure	FY19 Expenditure	FY20 Appropriation	FY21 Adopted	Inc/Dec 20 vs 21
52100 Communications	21,492	21,000	23,000	26,000	3,000
52200 Utilities	0	0	0	0	0
52400 Snow Removal 52500 Garbage/Waste Removal	0	0	0	0	0
52600 Repairs Buildings & Structures	0	0	0	0	0
52700 Repairs & Service of Equipment 52800 Transportation of Persons	300 26,363	150 47,564	0 54,700	0 7,200	0 -47,500
52900 Contracted Services	5,395,112	5,209,326	4,731,791	5,551,283	819,492
Total Contractual Services	5,443,267	5,278,040	4,809,491	5,584,483	774,992
Supplies & Materials	FY18 Expenditure	FY19 Expenditure	FY20 Appropriation	FY21 Adopted	Inc/Dec 20 vs 21
53000 Auto Energy Supplies	57	0	0	0	0
53200 Food Supplies 53400 Custodial Supplies	56,342 0	17,038 0	42,276 0	54,096 0	11,820 0
53500 Med, Dental, & Hosp Supply	0	0	0	0	0
53600 Office Supplies and Materials	11,579	8,587	7,365	5,275	-2,090
		,	0		,
53700 Clothing Allowance	0	4,928	0	0	0
53700 Clothing Allowance 53800 Educational Supplies & Mat 53900 Misc Supplies & Materials	0 0 19,927	4,928 0 41,803	0 11,875	0 0 1,000	0 -10,875
53700 Clothing Allowance 53800 Educational Supplies & Mat	0	4,928 0	0	0	0
53700 Clothing Allowance 53800 Educational Supplies & Mat 53900 Misc Supplies & Materials	0 0 19,927	4,928 0 41,803	0 11,875	0 0 1,000	0 -10,875
53700 Clothing Allowance 53800 Educational Supplies & Mat 53900 Misc Supplies & Materials Total Supplies & Materials Current Chgs & Oblig 54300 Workers' Comp Medical	0 0 19,927 87,905 FY18 Expenditure	4,928 0 41,803 72,356 FY19 Expenditure	0 11,875 61,516 FY20 Appropriation	0 0 1,000 60,371 FY21 Adopted	0 -10,875 -1,145 Inc/Dec 20 vs 21
53700 Clothing Allowance 53800 Educational Supplies & Mat 53900 Misc Supplies & Materials Total Supplies & Materials Current Chgs & Oblig 54300 Workers' Comp Medical 54400 Legal Liabilities	0 0 19,927 87,905 FY18 Expenditure 0 0	4,928 0 41,803 72,356 FY19 Expenditure 0 0	0 11,875 61,516 FY20 Appropriation 0 0	0 0 1,000 60,371 FY21 Adopted 0 0	0 -10,875 -1,145 Inc/Dec 20 vs 21 0 0
53700 Clothing Allowance 53800 Educational Supplies & Mat 53900 Misc Supplies & Materials Total Supplies & Materials Current Chgs & Oblig 54300 Workers' Comp Medical 54400 Legal Liabilities 54600 Current Charges H&I 54700 Indemnification	0 0 19,927 87,905 FY18 Expenditure 0 0 0	4,928 0 41,803 72,356 FY19 Expenditure 0 0 0	0 11,875 61,516 FY20 Appropriation 0 0 0	0 0 1,000 60,371 FY21 Adopted 0 0 0	0 -10,875 -1,145 Inc/Dec 20 vs 21 0 0 0
53700 Clothing Allowance 53800 Educational Supplies & Mat 53900 Misc Supplies & Materials Total Supplies & Materials Current Chgs & Oblig 54300 Workers' Comp Medical 54400 Legal Liabilities 54600 Current Charges H&I 54700 Indemnification 54800 Reserve Account	0 0 19,927 87,905 FY18 Expenditure 0 0 0 0	4,928 0 41,803 72,356 FY19 Expenditure 0 0 0 0	0 11,875 61,516 FY20 Appropriation 0 0 0 0	0 0 1,000 60,371 FY21 Adopted 0 0 0	0 -10,875 -1,145 Inc/Dec 20 vs 21 0 0 0 0
53700 Clothing Allowance 53800 Educational Supplies & Mat 53900 Misc Supplies & Materials Total Supplies & Materials Current Chgs & Oblig 54300 Workers' Comp Medical 54400 Legal Liabilities 54600 Current Charges H&I 54700 Indemnification	0 0 19,927 87,905 FY18 Expenditure 0 0 0	4,928 0 41,803 72,356 FY19 Expenditure 0 0 0	0 11,875 61,516 FY20 Appropriation 0 0 0	0 0 1,000 60,371 FY21 Adopted 0 0 0	0 -10,875 -1,145 Inc/Dec 20 vs 21 0 0 0
53700 Clothing Allowance 53800 Educational Supplies & Mat 53900 Misc Supplies & Materials Total Supplies & Materials Current Chgs & Oblig 54300 Workers' Comp Medical 54400 Legal Liabilities 54600 Current Charges H&I 54700 Indemnification 54800 Reserve Account 54900 Other Current Charges	0 0 19,927 87,905 FY18 Expenditure 0 0 0 0 0 0 43,071	4,928 0 41,803 72,356 FY19 Expenditure 0 0 0 0 44,229	0 11,875 61,516 FY20 Appropriation 0 0 0 0 0 46,266	0 0 1,000 60,371 FY21 Adopted 0 0 0 0 50,725	0 -10,875 -1,145 Inc/Dec 20 vs 21 0 0 0 0 0 4,459
53700 Clothing Allowance 53800 Educational Supplies & Mat 53900 Misc Supplies & Materials Total Supplies & Materials Current Chgs & Oblig 54300 Workers' Comp Medical 54400 Legal Liabilities 54600 Current Charges H&I 54700 Indemnification 54800 Reserve Account 54900 Other Current Charges Total Current Chgs & Oblig Equipment 55000 Automotive Equipment	0 0 19,927 87,905 FY18 Expenditure 0 0 0 0 0 0 43,071 43,071	4,928 0 41,803 72,356 FY19 Expenditure 0 0 0 0 44,229 44,229	0 11,875 61,516 FY20 Appropriation 0 0 0 0 46,266 46,266	0 0 1,000 60,371 FY21 Adopted 0 0 0 0 50,725 50,725	0 -10,875 -1,145 Inc/Dec 20 vs 21 0 0 0 0 0 4,459 4,459
53700 Clothing Allowance 53800 Educational Supplies & Mat 53900 Misc Supplies & Materials Total Supplies & Materials Current Chgs & Oblig 54300 Workers' Comp Medical 54400 Legal Liabilities 54600 Current Charges H&I 54700 Indemnification 54800 Reserve Account 54900 Other Current Charges Total Current Chgs & Oblig Equipment 55000 Automotive Equipment 55400 Lease/Purchase	0 0 19,927 87,905 FY18 Expenditure 0 0 0 0 0 43,071 43,071 FY18 Expenditure 298,388 0	4,928 0 41,803 72,356 FY19 Expenditure 0 0 0 0 44,229 44,229 FY19 Expenditure 0 0	0 11,875 61,516 FY20 Appropriation 0 0 0 0 46,266 46,266 FY20 Appropriation 0 0 0 0	0 0 1,000 60,371 FY21 Adopted 0 0 0 0 50,725 50,725 FY21 Adopted 0 0	0 -10,875 -1,145 Inc/Dec 20 vs 21 0 0 0 0 4,459 4,459 Inc/Dec 20 vs 21
53700 Clothing Allowance 53800 Educational Supplies & Mat 53900 Misc Supplies & Materials Total Supplies & Materials Current Chgs & Oblig 54300 Workers' Comp Medical 54400 Legal Liabilities 54600 Current Charges H&I 54700 Indemnification 54800 Reserve Account 54900 Other Current Charges Total Current Chgs & Oblig Equipment 55000 Automotive Equipment 55400 Lease/Purchase 55600 Office Furniture & Equipment	0 0 19,927 87,905 FY18 Expenditure 0 0 0 0 0 43,071 43,071 FY18 Expenditure 298,388 0 0	4,928 0 41,803 72,356 FY19 Expenditure 0 0 44,229 44,229 FY19 Expenditure 0 0 0 9,049	0 11,875 61,516 FY20 Appropriation 0 0 0 0 0 46,266 46,266 FY20 Appropriation 0 0	0 0 1,000 60,371 FY21 Adopted 0 0 0 0 50,725 50,725 FY21 Adopted 0 0 0	0 -10,875 -1,145 Inc/Dec 20 vs 21 0 0 0 0 4,459 4,459 Inc/Dec 20 vs 21 0 0
53700 Clothing Allowance 53800 Educational Supplies & Mat 53900 Misc Supplies & Materials Total Supplies & Materials Current Chgs & Oblig 54300 Workers' Comp Medical 54400 Legal Liabilities 54600 Current Charges H&I 54700 Indemnification 54800 Reserve Account 54900 Other Current Charges Total Current Chgs & Oblig Equipment 55000 Automotive Equipment 55400 Lease/Purchase	0 0 19,927 87,905 FY18 Expenditure 0 0 0 0 0 43,071 43,071 FY18 Expenditure 298,388 0	4,928 0 41,803 72,356 FY19 Expenditure 0 0 0 0 44,229 44,229 FY19 Expenditure 0 0	0 11,875 61,516 FY20 Appropriation 0 0 0 0 46,266 46,266 FY20 Appropriation 0 0 0 0	0 0 1,000 60,371 FY21 Adopted 0 0 0 0 50,725 50,725 FY21 Adopted 0 0	0 -10,875 -1,145 Inc/Dec 20 vs 21 0 0 0 0 4,459 4,459 Inc/Dec 20 vs 21
53700 Clothing Allowance 53800 Educational Supplies & Mat 53900 Misc Supplies & Materials Total Supplies & Materials Current Chgs & Oblig 54300 Workers' Comp Medical 54400 Legal Liabilities 54600 Current Charges H&I 54700 Indemnification 54800 Reserve Account 54900 Other Current Charges Total Current Chgs & Oblig Equipment 55000 Automotive Equipment 55400 Lease/Purchase 55600 Office Furniture & Equipment 55900 Misc Equipment	0 0 19,927 87,905 FY18 Expenditure 0 0 0 0 0 43,071 43,071 43,071 FY18 Expenditure 298,388 0 0 42,436	4,928 0 41,803 72,356 FY19 Expenditure 0 0 0 44,229 44,229 44,229 FY19 Expenditure 0 0 0 9,049 92,890	0 11,875 61,516 FY20 Appropriation 0 0 0 0 46,266 46,266 FY20 Appropriation 0 0 0 0 0 0 0 0 0 0 0 0 0 0 0 0	0 0 1,000 60,371 FY21 Adopted 0 0 0 0 50,725 50,725 FY21 Adopted 0 0 0	0 -10,875 -1,145 Inc/Dec 20 vs 21 0 0 0 0 0 4,459 4,459 Inc/Dec 20 vs 21 0 0 0
53700 Clothing Allowance 53800 Educational Supplies & Mat 53900 Misc Supplies & Materials Total Supplies & Materials Current Chgs & Oblig 54300 Workers' Comp Medical 54400 Legal Liabilities 54600 Current Charges H&I 54700 Indemnification 54800 Reserve Account 54900 Other Current Charges Total Current Chgs & Oblig Equipment 55000 Automotive Equipment 55400 Lease/Purchase 55600 Office Furniture & Equipment 55900 Misc Equipment Total Equipment	0 0 19,927 87,905 FY18 Expenditure 0 0 0 0 43,071 43,071 FY18 Expenditure 298,388 0 0 42,436 340,824	4,928 0 41,803 72,356 FY19 Expenditure 0 0 0 44,229 44,229 FY19 Expenditure 0 0 9,049 92,890 101,939	0 11,875 61,516 FY20 Appropriation 0 0 0 0 46,266 46,266 FY20 Appropriation 0 0 0 0 0 0 0 0 0 0	0 0 1,000 60,371 FY21 Adopted 0 0 0 50,725 50,725 FY21 Adopted 0 0 0	0 -10,875 -1,145 Inc/Dec 20 vs 21 0 0 0 0 4,459 4,459 Inc/Dec 20 vs 21 0 0 0
53700 Clothing Allowance 53800 Educational Supplies & Mat 53900 Misc Supplies & Materials Total Supplies & Materials Current Chgs & Oblig 54300 Workers' Comp Medical 54400 Legal Liabilities 54600 Current Charges H&I 54700 Indemnification 54800 Reserve Account 54900 Other Current Charges Total Current Chgs & Oblig Equipment 55000 Automotive Equipment 55400 Lease/Purchase 55600 Office Furniture & Equipment 55900 Misc Equipment Total Equipment Other 56200 Special Appropriation 57200 Structures & Improvements	0 0 19,927 87,905 FY18 Expenditure 0 0 0 0 43,071 43,071 FY18 Expenditure 298,388 0 0 42,436 340,824 FY18 Expenditure	4,928 0 41,803 72,356 FY19 Expenditure 0 0 0 44,229 44,229 44,229 FY19 Expenditure 0 0 9,049 92,890 101,939 FY19 Expenditure 0 0 0 0 0 0 0 0 0 0 0 0 0 0 0 0 0 0	0 11,875 61,516 FY20 Appropriation 0 0 0 0 46,266 46,266 FY20 Appropriation 0 0 0 0 0 FY20 Appropriation	0 0 1,000 60,371 FY21 Adopted 0 0 0 0 50,725 50,725 FY21 Adopted 0 0 0 0	0 -10,875 -1,145 Inc/Dec 20 vs 21 0 0 0 4,459 4,459 Inc/Dec 20 vs 21 0 0 0 0 Inc/Dec 20 vs 21 0 0 0 0 0 0 0 0 0 0 0 0 0 0 0 0 0 0
53700 Clothing Allowance 53800 Educational Supplies & Mat 53900 Misc Supplies & Materials Total Supplies & Materials Current Chgs & Oblig 54300 Workers' Comp Medical 54400 Legal Liabilities 54600 Current Charges H&I 54700 Indemnification 54800 Reserve Account 54900 Other Current Charges Total Current Chgs & Oblig Equipment 55000 Automotive Equipment 55400 Lease/Purchase 55600 Office Furniture & Equipment 55900 Misc Equipment Total Equipment Other 56200 Special Appropriation 57200 Structures & Improvements 58000 Land & Non-Structure	0 0 19,927 87,905 FY18 Expenditure 0 0 0 0 43,071 43,071 FY18 Expenditure 298,388 0 0 42,436 340,824 FY18 Expenditure 0 0 0	4,928 0 41,803 72,356 FY19 Expenditure 0 0 0 44,229 44,229 FY19 Expenditure 0 0 9,049 92,890 101,939 FY19 Expenditure 0 0 0	0 11,875 61,516 FY20 Appropriation 0 0 0 0 46,266 46,266 FY20 Appropriation 0 0 0 0 0 0 FY20 Appropriation 0 0 0 0 0 0 0 0 0 0 0 0 0 0 0 0 0 0	0 0 1,000 60,371 FY21 Adopted 0 0 0 0 50,725 50,725 FY21 Adopted 0 0 0 0	0 -10,875 -1,145 Inc/Dec 20 vs 21 0 0 0 4,459 4,459 Inc/Dec 20 vs 21 0 0 0 0 0 Inc/Dec 20 vs 21
53700 Clothing Allowance 53800 Educational Supplies & Mat 53900 Misc Supplies & Materials Total Supplies & Materials Current Chgs & Oblig 54300 Workers' Comp Medical 54400 Legal Liabilities 54600 Current Charges H&I 54700 Indemnification 54800 Reserve Account 54900 Other Current Charges Total Current Chgs & Oblig Equipment 55000 Automotive Equipment 55400 Lease/Purchase 55600 Office Furniture & Equipment 55900 Misc Equipment Total Equipment Other 56200 Special Appropriation 57200 Structures & Improvements	0 0 19,927 87,905 FY18 Expenditure 0 0 0 0 43,071 43,071 FY18 Expenditure 298,388 0 0 42,436 340,824 FY18 Expenditure	4,928 0 41,803 72,356 FY19 Expenditure 0 0 0 44,229 44,229 44,229 FY19 Expenditure 0 0 9,049 92,890 101,939 FY19 Expenditure 0 0 0 0 0 0 0 0 0 0 0 0 0 0 0 0 0 0	0 11,875 61,516 FY20 Appropriation 0 0 0 0 46,266 46,266 FY20 Appropriation 0 0 0 0 0 FY20 Appropriation	0 0 1,000 60,371 FY21 Adopted 0 0 0 0 50,725 50,725 FY21 Adopted 0 0 0 0	0 -10,875 -1,145 Inc/Dec 20 vs 21 0 0 0 4,459 4,459 Inc/Dec 20 vs 21 0 0 0 0 Inc/Dec 20 vs 21 0 0 0 0 0 0 0 0 0 0 0 0 0 0 0 0 0 0

External Funds Personnel

Title	Union Code	Grade	Position	FY21 Salary	Title	Union Code	Grade	Position	FY21 Salary
Adm Dir of Constituen Services	EXM	05	1.00	80,524	Grants and Payroll Coordinator	SU6	13	1.00	67,589
Adm Dir of Volunteer Programs	EXM	05	0.70	52,303	Housing Coordinator (Elderly)	SU6	14	1.00	59,308
Administrative Assistant	SU6	07	0.80	32,311	Housing Spec	SU6	11	2.00	103,196
Advocacy & Benefits Coordinator	SU6	14	0.38	19,268	Information & Referral Coord	SU6	14	1.00	59,308
Advocacy Representative	SU6	10	2.96	163,226	NutritionAdvocacy&PlanningDir	SU6	15	1.00	72,305
Coord Area Agency On Aging	SU6	15	1.00	62,071	Outreach & Engagement Spec	SU6	10	1.90	100,698
Dep Commis of Prgs & Partnership	MYN	NG	0.50	42,565	Program_Monitor	SU6	10	1.00	57,042
Dep Commissioner of Finance	MYN	NG	0.20	17,026	Staff Assistant I	MYO	05	1.00	48,614
Editor/Sr Citizen Newspaper	SU6	13	1.00	67,589	Taxi Coupon Coordinator	SU6	13	1.00	67,589
Finance Assistant	SU6	10	1.00	53,224	Volunteer Prog Coord	SU6	13	2.90	156,267
					Total			23	1,382,023
					Adjustments				
					Differential Payments				0
					Other				0
					Chargebacks				0
					Salary Savings				-58,069
					FY21 Total Request				1,323,954

Program 1. Age Strong Administration

Francis Thomas, Manager, Organization 387100

Program Description

The Administration Program provides fiscal supervision of all Commission programs, and procures resources to ensure that all programs perform their mission on time and on budget. The program provides data management, purchasing, staff training, program evaluation and analysis. The Administration Program maintains a close relationship with senior citizen groups, and service providers through administrating and monitoring providers supported by Area Agency on Aging grants. Administration staff is responsible for initiating systems that increase productivity and community outreach. Administration is also responsible for financially preparing the Commission to serve the growing needs of our multicultural and linguistically diverse clients and staff and the eventual boom in the elder population.

Operating Budget		Actual '18	Actual '19	Approp '20	Budget '21
	Personnel Services Non Personnel	845,632 127,045	893,153 168,563	920,881 54.240	949,483 53,290
	Total	972.677	1.061.716	975.121	1.002.773

Program 2. Age Strong Operations

Karine Querido, Manager, Organization 387200

Program Description

The Operations Program provides seniors, caregivers, and the general public with essential information that helps to improve the quality and safety of seniors' lives. The monthly newspaper and web site offer articles and information of special interest to seniors. The Commission produces television shows for Boston Neighborhood Network and the Boston cable channel. The Operations program creates and manages internal and external relationships aimed at developing and maintaining staff, city, neighborhood, public, media and business relationships. This program promotes employment and volunteer opportunities for seniors and helps to develop, coordinate and support intergenerational and multicultural activities. It also coordinates special fundraising, recreation, health and fitness events to reduce isolation and encourage community involvement of seniors.

Operating Budget	Actual '18	Actual '19	Approp '20	Budget '21
Personnel Services Non Personnel	520,674 435,301	505,213 510,573	527,206 303,401	740,282 528,201
Total	955,975	1,015,786	830,607	1,268,483

Performance

Goal: Keep older adults engaged, informed and connected to resources, services, and programs

Performance Measures	Actual '18	Actual '19	Projected '20	Target '21
Number of Applications Completed (Housing and Benefits)	1,351	601	2,026	2,000
Number of Events and Programs	150	225	173	225
Number of Information and Service Referrals Provided	10,000	11,245	4,070	10,000
Number of Older Adults Attending Presentations	1,500	1,950	2,000	2,200
Older Adults Participating in Events and Programs	14,000	13,391	12,650	16,000

Program 3. Age Strong Transportation

Michael Killoran, Manager, Organization 387300

Program Description

Through the Age Strong Shuttle, the Transportation Program provides curb-to-curb transportation to Boston's elderly. The shuttle operates scheduled trips within Boston with medical appointments receiving highest priority, followed by grocery shopping. Social and recreational activities are provided based on availability. The Transportation Program also oversees the Taxi Discount Coupon Program and develops and maintains collaborations with other senior transportation providers, elder service organizations and city agencies to provide access to other transportation services and to help educate our seniors on pedestrian safety and safe driver issues.

Operating Budget		Actual '18	Actual '19	Approp '20	Budget '21
	nnel Services ersonnel	1,235,993 219,315	1,240,540 137,659	1,375,964 158,865	1,367,601 147,100
Total		1,455,308	1,378,199	1,534,829	1,514,701

Performance

Goal: Provide accessible, reliable, discounted and free transportation options to Boston's older adults

Performance Measures	Actual '18	Actual '19	Projected '20	Target '21
% Taxi Coupon Booklets Sold	100%	100%	100%	100%
Rides Provided to Older Adults	34,858	32,051	10,469	34,000

Program 4. Programs & Partnerships

Melissa Carlson, Manager, Organization 387400

Program Description

The Programs & Partnerships unit is where the Age Strong Commission's community service advocates provide face-to-face assistance to seniors to identify government benefits and programs that promote healthy and independent living. The advocates also provide information and referral services to Boston's older adults and their caregivers. The Advocacy and Planning unit develops and implements strategies related to emerging issues and concerns of seniors. This includes regularly assessing the needs of Boston's older adults and creating Boston's Area Plan for people over 60.

Operating Budget	Actual '18	Actual '19	Approp '20	Budget '21
Personnel Services Non Personnel	184,367 305	263,142 5,009	224,608 400,500	270,240 389,900
Total	184,672	268,151	625,108	660,140

Performance

Goal: Promote meaningful volunteer engagement opportunities to Boston's older adults

Performance Measures	Actual '18	Actual '19	Projected '20	Target '21
Avg Number of Older Adult Volunteers	370	393	441	450
Hours completed by Older Adult Volunteers	78,509	111,653	65,347	95,000

Goal: Set course for successful aging programs, policies and practices in Boston

Performance Measures	Actual '18	Actual '19	Projected '20	Target '21
Age-Friendly Boston Action Items Completed	12	15	20	15
Number of Older Adults Served by Grantees	20,790	19,853	18,704	21,000

External Funds Projects

Area Agency on Aging

Project Mission

As Boston's Area Agency on Aging (AAA), the Age Strong Commission, also known as the Elderly Commission, is a sub-grantee of federal Title III funding through the Massachusetts Executive Office of Elder Affairs. The federal funding source of this annual grant is the Administration on Aging, an agency of the Department of Health and Human Services. The AAA plans and coordinates public, private and voluntary programs to provide the best possible service for Boston's older citizens. The AAA also provides direct funding for elderly-related services throughout Boston. The AAA Unit of the Elderly Commission monitors the agencies providing services and provides technical assistance as needed. The grant awarded in FY18 totaled \$3,873,198 started on 10/01/17 and ended on 09/30/18. The FY19 award is \$3,734,042.

Caregiver Respite and Support Services

Project Mission

This one time 27-month collaborative grant of \$135,293 is provided by the U.S. Administration on Community Living, Cooperative Agreement, through the Massachusetts Association of Councils on Aging to the Commission to develop and provide new respite and support services and training to caregivers of people living with Alzheimer's disease and related dementias (ADRD) in the Commonwealth of Massachusetts thereby reduce their social isolation and improve their overall wellbeing. The FY18 award was \$70,009 and the FY19 portion is \$65,284.

Elderly Universal Fund

Project Mission

The Universal Fund is the repository for funds donated to the Age Strong Commission, also known as the Elderly Commission, to support events and services provided by the Commission for the seniors of Boston. The projected amount to be collected in FY19 is \$100,000.

EOEA Formula Award

Project Mission

As Boston's Council on Aging, the Age Strong Commission, also known as the Elderly Commission, receives the formula grant from the Massachusetts Executive Office of Elder Affairs. The annual grant provides for direct services including the community service advocates. The grant also provides resources to the housing unit which provides information, referral and direct assistance to Boston's elder tenants and homeowners. The grant starts on July 1st and ends on June 30th. Both FY18 and FY19 awards are \$1,056,840, or \$12 per senior.

Mobility Management Program

Project Mission

The Mobility Management Program of \$220,017 for multi-year is received as state funding through the Massachusetts Department of Transportation to help provide meaningful transportation options across the Commonwealth. The Commission will use funds to acquire and implement a suite of technologies, including both software and hardware to help the Age Strong Shuttle, also known as Elderly Commission's Senior Shuttle, to achieve responsive dispatching, an efficient deployment of resources, automated scheduling and dispatching, and on-board navigation assistance. The grant awarded in FY18 totaled \$170,017 and the FY19 additional award is \$50,000.

Nutrition Services Incentive Program

Project Mission

The Nutrition Services Incentive Program (NSIP), formerly called the USDA Elder Lunch Program, is received as federal funding through the Massachusetts Executive Office of Elder Affairs. The federal funding source of this annual grant is the Agency on Aging within the U.S. Department of Health and Human Services. The NSIP program is a pass through grant, providing direct funding to nutritional service providers. The grant awarded in FY18 totaled \$349,003 started on 10/01/17 and will end on 09/30/18. The FY18 award is estimated at \$341,985.

Prevention and Wellness Trust

Project Mission

This annual grant is provided by the Boston Public Health Commission, a body politic and corporate and political subdivision of the Commonwealth of Massachusetts, to the Commission and sub-grantees for the continued operation of prevention and wellness programs to the elderly of Boston. The FY17 award was \$391,624 and the remaining portion for FY18 is \$11,200.

Retired Senior Volunteers Program

Project Mission

The federal funding for the Retired Senior Volunteer Program (RSVP) comes from the Corporation for National and Community Service. The purpose of RSVP is to develop a recognized role in the community and a meaningful life in retirement for older adults through significant volunteer services. RSVP recruits and places approximately 500 senior volunteers in opportunities allowing them to use their skills, acquire new skills and explore new interests. Volunteers are partially reimbursed for meals and transportation and receive insurance coverage. Volunteers must be at least 55 years old to participate. The FY18 and FY19 awards are \$130,253, and each grant begins on April 1st.

Senior Companion Program

Project Mission

The Age Strong Commission, also known as the Elderly Commission, receives federal funding for the Senior Companion Program annually from the Corporation for National and Community Service. The Senior Companion Program offers part-time stipendiary community service opportunities for low-income persons who are 55 years and older. Volunteers provide assistance to adults with exceptional needs, development and disabilities, or other special needs throughout Boston's neighborhoods. These volunteers work 20 hours weekly and receive accident insurance in addition to a meal and travel allowance. The FY18 and FY19 awards are \$250,250, and the grant now begins on April 1st.

State Elder Lunch Program

Project Mission

This annual grant is provided by the Massachusetts Executive Office of Elder Affairs for the purpose of providing direct funding to nutritional service providers. This grant is a pass through grant, starting each year on July 1st. The FY18 and FY19 awards were \$1,363,864.

Boston Centers for Youth & Families Operating Budget

William Morales, Director, Appropriation 385000

Department Mission

The mission of Boston Centers for Youth & Families (BCYF) is to enhance the quality of life for Boston residents by partnering with community center councils, agencies and businesses to support children, youth, individuals and families. BCYF accomplishes its mission through a wide range of comprehensive programs and services according to neighborhood needs.

Selected Performance Goals

Administrative & Policy

• To support health and wellness through community center sports, fitness, and recreation programming.

Sports & Fitness

• To support health and wellness through community center sports, fitness, and recreation programming.

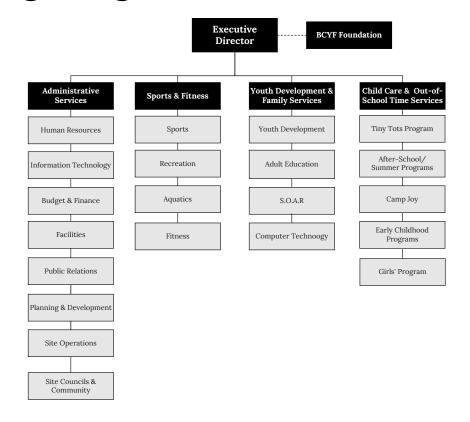
Operating Budget	Program Name	Total Actual '18	Total Actual '19	Total Approp '20	Total Budget '21
	Administrative & Policy	16,787,936	16,984,522	17,628,268	16,499,331
	Sports & Fitness	6,219,128	4,170,943	4,423,213	4,770,849
	Youth & Family Services	3,872,662	3,905,486	4,845,404	5,175,425
	Child Care & Out-of-School	2,272,043	2,407,132	2,708,903	2,606,070
	Total	29,151,769	27,468,083	29,605,788	29,051,675

Operating Budget	Actual 18	Actual '19	Approp '20	Budget '21
Personnel Se Non Personn		22,536,414 4,931,669	23,903,838 5,701,950	23,165,144 5,886,531
Total	29,151,769	27,468,083	29,605,788	29,051,675

External Funds Budget	Fund Name	Total Actual '18	Total Actual '19	Total Approp	Total Budget '21
	Boston SNAP Technical Assistance	5,000	0	0	0
	Can Share	68,677	33,334	1,133	10,000
	Center Based Daycare Program	8,080	0	0	0
	Charles E Shannon Grant	88,635	97,836	345,677	100,000
	Child & Adult Care Food	1,060	3,353	0	0
	Childhood Obesity Prevention	0	106,392	0	0
	Children's Hospital- Boston EATS	0	80,746	80,000	80,000
	City Hall Child Care	467,720	638,588	750,000	750,000
	Community-Based Violence Prev	186,488	0	0	0
	Double Up Food Bucks	0	81,401	140,000	160,000
	Mass Marketing Partnership	0	58,494	0	0
	Mayor's Food Security Action Plan	77,998	42,542	0	0
	Health & Human Services • Bosto	on Centers for Youth	& Families		143

Strategic Planning Grant	0	13,847	55,000	24,050
Street Safe Boston	438,916	478,128	0	0
Tiny Tots Program	22,057	74,756	42,523	78,014
Total	1,364,632	1,709,416	1,414,333	1,168,014

Boston Centers for Youth & Families Operating Budget



Authorizing Statutes

• Community School Program, CBC Ord. §§ 8-1-8-1.4.

Description of Services

Boston Centers for Youth & Families (BCYF) provides accessible programs, services and resources for Boston residents of all ages through its facilities, pools and one beach. BCYF community centers offer programming for all ages that includes childcare, after-school, computer instruction, preschool, youth leadership and skill development programs, adult education, senior programs, Camp Joy, sports, fitness and recreation and the Street Outreach Advocacy and Response program. BCYF collaborates with other City departments and community partners, including community center local site councils, to enhance the provision of service and leverage additional resources to better serve Boston's children, youth and families.

Department History

Personnel Services	FY18 Expenditure	FY19 Expenditure	FY20 Appropriation	FY21 Adopted	Inc/Dec 20 vs 21
51000 Permanent Employees	21,008,647	21,656,289	23,120,567	22,348,954	-771,613
51100 Emergency Employees	493,522	514,857	609,717	642,636	32,919
51200 Overtime	343,961	318,892	103,554	103,554	0
51600 Unemployment Compensation 51700 Workers' Compensation	56,765 4,327	26,763 19,613	25,000 45,000	25,000 45,000	0
Total Personnel Services	21,907,222	22,536,414	23,903,838	23,165,144	-738,694
Contractual Services	FY18 Expenditure	FY19 Expenditure	FY20 Appropriation	FY21 Adopted	Inc/Dec 20 vs 21
	-	-		-	·
52100 Communications 52200 Utilities	221,407 1,565,794	186,325 1,694,721	399,296 1,834,723	358,696 1,814,981	-40,600 -19,742
52400 Snow Removal	66,980	63,621	43,400	43,400	-19,742
52500 Garbage/Waste Removal	74,647	100,470	108,500	110,500	2,000
52600 Repairs Buildings & Structures	189,750	16,560	160,000	160,000	0
52700 Repairs & Service of Equipment	58,204	65,254	41,000	41,000	0
52800 Transportation of Persons 52900 Contracted Services	261,114 2,297,009	265,312	263,100	256,000	-7,100 164,000
Total Contracted Services	4,734,905	1,985,194 4,377,457	1,879,380 4,729,399	2,043,380 4,827,957	164,000 98,558
	, ,				
Supplies & Materials	FY18 Expenditure	FY19 Expenditure	FY20 Appropriation	FY21 Adopted	Inc/Dec 20 vs 21
53000 Auto Energy Supplies	20,392	13,363	50,648	50,648	0
53200 Food Supplies 53400 Custodial Supplies	0 33,679	1,624	500 32,000	0 32,000	-500
53500 Med, Dental, & Hosp Supply	1,331	33,314 0	1,600	1,600	0
53600 Office Supplies and Materials	29,223	19,644	23,079	61,500	38,421
53700 Clothing Allowance	0	0	0	0	0
53800 Educational Supplies & Mat	0	0	0	0	0
53900 Misc Supplies & Materials	253,851	266,584	160,000	290,000	130,000
Total Supplies & Materials	253,851 338,476	266,584 334,529	160,000 267,827	435,748	130,000 167,921
			,		,
Total Supplies & Materials Current Chgs & Oblig 54300 Workers' Comp Medical	338,476	334,529 FY19 Expenditure 7,536	267,827 FY20 Appropriation 0	435,748 FY21 Adopted 0	167,921 Inc/Dec 20 vs 21 0
Total Supplies & Materials Current Chgs & Oblig 54300 Workers' Comp Medical 54400 Legal Liabilities	338,476 FY18 Expenditure 13,382 4,400	334,529 FY19 Expenditure 7,536 4,600	267,827 FY20 Appropriation 0 4,600	435,748 FY21 Adopted 0 5,310	167,921 Inc/Dec 20 vs 21 0 710
Total Supplies & Materials Current Chgs & Oblig 54300 Workers' Comp Medical 54400 Legal Liabilities 54500 Aid To Veterans	338,476 FY18 Expenditure 13,382 4,400 0	334,529 FY19 Expenditure 7,536 4,600 0	267,827 FY20 Appropriation 0 4,600 0	435,748 FY21 Adopted 0 5,310 0	167,921 Inc/Dec 20 vs 21 0 710 0
Total Supplies & Materials Current Chgs & Oblig 54300 Workers' Comp Medical 54400 Legal Liabilities 54500 Aid To Veterans 54600 Current Charges H&I	338,476 FY18 Expenditure 13,382 4,400 0 0	334,529 FY19 Expenditure 7,536 4,600 0 0	267,827 FY20 Appropriation 0 4,600 0 0	435,748 FY21 Adopted 0 5,310 0 0	167,921 Inc/Dec 20 vs 21 0 710 0 0
Total Supplies & Materials Current Chgs & Oblig 54300 Workers' Comp Medical 54400 Legal Liabilities 54500 Aid To Veterans	338,476 FY18 Expenditure 13,382 4,400 0	334,529 FY19 Expenditure 7,536 4,600 0	267,827 FY20 Appropriation 0 4,600 0	435,748 FY21 Adopted 0 5,310 0	167,921 Inc/Dec 20 vs 21 0 710 0
Total Supplies & Materials Current Chgs & Oblig 54300 Workers' Comp Medical 54400 Legal Liabilities 54500 Aid To Veterans 54600 Current Charges H&I 54700 Indemnification 54800 Reserve Account 54900 Other Current Charges	338,476 FY18 Expenditure 13,382 4,400 0 0 0	334,529 FY19 Expenditure 7,536 4,600 0 0 0 0	267,827 FY20 Appropriation 0 4,600 0 0 0 0	435,748 FY21 Adopted 0 5,310 0 0 0 0	167,921 Inc/Dec 20 vs 21 0 710 0 0 0 0
Total Supplies & Materials Current Chgs & Oblig 54300 Workers' Comp Medical 54400 Legal Liabilities 54500 Aid To Veterans 54600 Current Charges H&I 54700 Indemnification 54800 Reserve Account	338,476 FY18 Expenditure 13,382 4,400 0 0 0 0 0	334,529 FY19 Expenditure 7,536 4,600 0 0 0 0 0	267,827 FY20 Appropriation 0 4,600 0 0 0 0 0	435,748 FY21 Adopted 0 5,310 0 0 0 0 0	167,921 Inc/Dec 20 vs 21 0 710 0 0 0 0 0
Total Supplies & Materials Current Chgs & Oblig 54300 Workers' Comp Medical 54400 Legal Liabilities 54500 Aid To Veterans 54600 Current Charges H&I 54700 Indemnification 54800 Reserve Account 54900 Other Current Charges	338,476 FY18 Expenditure 13,382 4,400 0 0 0 0 58,347	334,529 FY19 Expenditure 7,536 4,600 0 0 0 101,050	267,827 FY20 Appropriation 0 4,600 0 0 0 0 152,100	435,748 FY21 Adopted 0 5,310 0 0 0 300,289	167,921 Inc/Dec 20 vs 21 0 710 0 0 0 148,189
Total Supplies & Materials Current Chgs & Oblig 54300 Workers' Comp Medical 54400 Legal Liabilities 54500 Aid To Veterans 54600 Current Charges H&I 54700 Indemnification 54800 Reserve Account 54900 Other Current Charges Total Current Chgs & Oblig	338,476 FY18 Expenditure 13,382 4,400 0 0 0 58,347 76,129	334,529 FY19 Expenditure 7,536 4,600 0 0 101,050 113,186	267,827 FY20 Appropriation 0 4,600 0 0 0 152,100 156,700	435,748 FY21 Adopted 0 5,310 0 0 0 300,289 305,599	167,921 Inc/Dec 20 vs 21 0 710 0 0 0 148,189 148,899
Total Supplies & Materials Current Chgs & Oblig 54300 Workers' Comp Medical 54400 Legal Liabilities 54500 Aid To Veterans 54600 Current Charges H&I 54700 Indemnification 54800 Reserve Account 54900 Other Current Charges Total Current Chgs & Oblig Equipment 55000 Automotive Equipment 55400 Lease/Purchase	338,476 FY18 Expenditure 13,382 4,400 0 0 0 58,347 76,129 FY18 Expenditure 0 83,343	334,529 FY19 Expenditure 7,536 4,600 0 0 101,050 113,186 FY19 Expenditure 0 90,820	267,827 FY20 Appropriation 0 4,600 0 0 0 152,100 156,700 FY20 Appropriation 0 118,024	435,748 FY21 Adopted 0 5,310 0 0 0 300,289 305,599 FY21 Adopted 0 84,647	167,921 Inc/Dec 20 vs 21 0 710 0 0 0 148,189 148,899 Inc/Dec 20 vs 21 0 -33,377
Total Supplies & Materials Current Chgs & Oblig 54300 Workers' Comp Medical 54400 Legal Liabilities 54500 Aid To Veterans 54600 Current Charges H&I 54700 Indemnification 54800 Reserve Account 54900 Other Current Charges Total Current Chgs & Oblig Equipment 55000 Automotive Equipment 55400 Lease/Purchase 55600 Office Furniture & Equipment	338,476 FY18 Expenditure 13,382 4,400 0 0 0 58,347 76,129 FY18 Expenditure 0 83,343 2,046	334,529 FY19 Expenditure 7,536 4,600 0 0 101,050 113,186 FY19 Expenditure 0 90,820 9,838	267,827 FY20 Appropriation 0 4,600 0 0 0 152,100 156,700 FY20 Appropriation 0 118,024 0	435,748 FY21 Adopted 0 5,310 0 0 300,289 305,599 FY21 Adopted 0 84,647 50,000	167,921 Inc/Dec 20 vs 21 0 710 0 0 0 148,189 148,899 Inc/Dec 20 vs 21 0 -33,377 50,000
Total Supplies & Materials Current Chgs & Oblig 54300 Workers' Comp Medical 54400 Legal Liabilities 54500 Aid To Veterans 54600 Current Charges H&I 54700 Indemnification 54800 Reserve Account 54900 Other Current Charges Total Current Chgs & Oblig Equipment 55000 Automotive Equipment 55400 Lease/Purchase 55600 Office Furniture & Equipment 55900 Misc Equipment	338,476 FY18 Expenditure 13,382 4,400 0 0 0 58,347 76,129 FY18 Expenditure 0 83,343 2,046 9,648	334,529 FY19 Expenditure 7,536 4,600 0 0 101,050 113,186 FY19 Expenditure 0 90,820 9,838 5,839	267,827 FY20 Appropriation 0 4,600 0 0 0 152,100 156,700 FY20 Appropriation 0 118,024 0 100,000	435,748 FY21 Adopted 0 5,310 0 0 0 300,289 305,599 FY21 Adopted 0 84,647 50,000 182,580	167,921 Inc/Dec 20 vs 21 0 710 0 0 0 148,189 148,899 Inc/Dec 20 vs 21 0 -33,377 50,000 82,580
Total Supplies & Materials Current Chgs & Oblig 54300 Workers' Comp Medical 54400 Legal Liabilities 54500 Aid To Veterans 54600 Current Charges H&I 54700 Indemnification 54800 Reserve Account 54900 Other Current Charges Total Current Chgs & Oblig Equipment 55000 Automotive Equipment 55400 Lease/Purchase 55600 Office Furniture & Equipment 55900 Misc Equipment Total Equipment	338,476 FY18 Expenditure 13,382 4,400 0 0 58,347 76,129 FY18 Expenditure 0 83,343 2,046 9,648 95,037	334,529 FY19 Expenditure 7,536 4,600 0 0 101,050 113,186 FY19 Expenditure 0 90,820 9,838 5,839 106,497	267,827 FY20 Appropriation 0 4,600 0 0 0 152,100 156,700 FY20 Appropriation 0 118,024 0 100,000 218,024	435,748 FY21 Adopted 0 5,310 0 0 300,289 305,599 FY21 Adopted 0 84,647 50,000 182,580 317,227	167,921 Inc/Dec 20 vs 21 0 710 0 0 0 148,189 148,899 Inc/Dec 20 vs 21 0 -33,377 50,000 82,580 99,203
Total Supplies & Materials Current Chgs & Oblig 54300 Workers' Comp Medical 54400 Legal Liabilities 54500 Aid To Veterans 54600 Current Charges H&I 54700 Indemnification 54800 Reserve Account 54900 Other Current Charges Total Current Chgs & Oblig Equipment 55000 Automotive Equipment 55400 Lease/Purchase 55600 Office Furniture & Equipment 55900 Misc Equipment Total Equipment	338,476 FY18 Expenditure 13,382 4,400 0 0 0 58,347 76,129 FY18 Expenditure 0 83,343 2,046 9,648 95,037 FY18 Expenditure	334,529 FY19 Expenditure 7,536 4,600 0 0 101,050 113,186 FY19 Expenditure 0 90,820 9,838 5,839 106,497 FY19 Expenditure	267,827 FY20 Appropriation 0 4,600 0 0 0 152,100 156,700 FY20 Appropriation 0 118,024 0 100,000 218,024 FY20 Appropriation	435,748 FY21 Adopted 0 5,310 0 0 0 300,289 305,599 FY21 Adopted 0 84,647 50,000 182,580 317,227 FY21 Adopted	167,921 Inc/Dec 20 vs 21 0 710 0 0 0 148,189 148,899 Inc/Dec 20 vs 21 0 -33,377 50,000 82,580 99,203 Inc/Dec 20 vs 21
Total Supplies & Materials Current Chgs & Oblig 54300 Workers' Comp Medical 54400 Legal Liabilities 54500 Aid To Veterans 54600 Current Charges H&I 54700 Indemnification 54800 Reserve Account 54900 Other Current Charges Total Current Chgs & Oblig Equipment 55000 Automotive Equipment 55400 Lease/Purchase 55600 Office Furniture & Equipment 55900 Misc Equipment Total Equipment Other	338,476 FY18 Expenditure 13,382 4,400 0 0 58,347 76,129 FY18 Expenditure 0 83,343 2,046 9,648 95,037 FY18 Expenditure 2,000,000	334,529 FY19 Expenditure 7,536 4,600 0 0 101,050 113,186 FY19 Expenditure 0 90,820 9,838 5,839 106,497 FY19 Expenditure	267,827 FY20 Appropriation 0 4,600 0 0 0 152,100 156,700 FY20 Appropriation 0 118,024 0 100,000 218,024 FY20 Appropriation	435,748 FY21 Adopted 0 5,310 0 0 300,289 305,599 FY21 Adopted 0 84,647 50,000 182,580 317,227 FY21 Adopted	167,921 Inc/Dec 20 vs 21 0 710 0 0 0 148,189 148,899 Inc/Dec 20 vs 21 0 -33,377 50,000 82,580 99,203 Inc/Dec 20 vs 21 -330,000
Total Supplies & Materials Current Chgs & Oblig 54300 Workers' Comp Medical 54400 Legal Liabilities 54500 Aid To Veterans 54600 Current Charges H&I 54700 Indemnification 54800 Reserve Account 54900 Other Current Charges Total Current Chgs & Oblig Equipment 55000 Automotive Equipment 55400 Lease/Purchase 55600 Office Furniture & Equipment 55900 Misc Equipment Total Equipment Other 56200 Special Appropriation 57200 Structures & Improvements	338,476 FY18 Expenditure 13,382 4,400 0 0 0 58,347 76,129 FY18 Expenditure 0 83,343 2,046 9,648 95,037 FY18 Expenditure 2,000,000 0	334,529 FY19 Expenditure 7,536 4,600 0 0 101,050 113,186 FY19 Expenditure 0 90,820 9,838 5,839 106,497 FY19 Expenditure 0 0 0 0 0 0 0 0 0 0	267,827 FY20 Appropriation 0 4,600 0 0 0 152,100 156,700 FY20 Appropriation 0 118,024 0 100,000 218,024 FY20 Appropriation 330,000 0	435,748 FY21 Adopted 0 5,310 0 0 0 300,289 305,599 FY21 Adopted 0 84,647 50,000 182,580 317,227 FY21 Adopted 0 0 0	167,921 Inc/Dec 20 vs 21 0 710 0 0 0 148,189 148,899 Inc/Dec 20 vs 21 0 -33,377 50,000 82,580 99,203 Inc/Dec 20 vs 21 -330,000 0
Total Supplies & Materials Current Chgs & Oblig 54300 Workers' Comp Medical 54400 Legal Liabilities 54500 Aid To Veterans 54600 Current Charges H&I 54700 Indemnification 54800 Reserve Account 54900 Other Current Charges Total Current Chgs & Oblig Equipment 55000 Automotive Equipment 55400 Lease/Purchase 55600 Office Furniture & Equipment Total Equipment Other 56200 Special Appropriation 57200 Structures & Improvements 58000 Land & Non-Structure	338,476 FY18 Expenditure 13,382 4,400 0 0 0 58,347 76,129 FY18 Expenditure 0 83,343 2,046 9,648 95,037 FY18 Expenditure 2,000,000 0 0	334,529 FY19 Expenditure 7,536 4,600 0 0 101,050 113,186 FY19 Expenditure 0 90,820 9,838 5,839 106,497 FY19 Expenditure 0 0 0 0 0 0 0 0 0	267,827 FY20 Appropriation 0 4,600 0 0 0 152,100 156,700 FY20 Appropriation 0 118,024 0 100,000 218,024 FY20 Appropriation 330,000 0 0	435,748 FY21 Adopted 0 5,310 0 0 300,289 305,599 FY21 Adopted 0 84,647 50,000 182,580 317,227 FY21 Adopted 0 0 0 0 0 0	167,921 Inc/Dec 20 vs 21 0 710 0 0 0 148,189 148,899 Inc/Dec 20 vs 21 0 -33,377 50,000 82,580 99,203 Inc/Dec 20 vs 21 -330,000 0 0
Total Supplies & Materials Current Chgs & Oblig 54300 Workers' Comp Medical 54400 Legal Liabilities 54500 Aid To Veterans 54600 Current Charges H&I 54700 Indemnification 54800 Reserve Account 54900 Other Current Charges Total Current Chgs & Oblig Equipment 55000 Automotive Equipment 55400 Lease/Purchase 55600 Office Furniture & Equipment 55900 Misc Equipment Total Equipment Other 56200 Special Appropriation 57200 Structures & Improvements	338,476 FY18 Expenditure 13,382 4,400 0 0 0 58,347 76,129 FY18 Expenditure 0 83,343 2,046 9,648 95,037 FY18 Expenditure 2,000,000 0	334,529 FY19 Expenditure 7,536 4,600 0 0 101,050 113,186 FY19 Expenditure 0 90,820 9,838 5,839 106,497 FY19 Expenditure 0 0 0 0 0 0 0 0 0 0	267,827 FY20 Appropriation 0 4,600 0 0 0 152,100 156,700 FY20 Appropriation 0 118,024 0 100,000 218,024 FY20 Appropriation 330,000 0	435,748 FY21 Adopted 0 5,310 0 0 0 300,289 305,599 FY21 Adopted 0 84,647 50,000 182,580 317,227 FY21 Adopted 0 0 0	167,921 Inc/Dec 20 vs 21 0 710 0 0 0 148,189 148,899 Inc/Dec 20 vs 21 0 -33,377 50,000 82,580 99,203 Inc/Dec 20 vs 21 -330,000 0

Department Personnel

Title	Union	Grade	Position	FY21 Salary	Title	Union	Grade	Position	FY21 Salary
	Code			•		Code			·
Admin Coordinator	SE2	08	29.00	3,065,496	MaintWkr/Custodian	SU5	06	1.00	36,863
Aquatics Manager	SE2	05	2.00	165,760	Network Administrator	SE2	08	1.00	108,468
Associate Director	MYN	NG	1.00	75,638	Office Assistant	SU5	06	5.00	240,943
Asst Pool Manager	SE2	03	3.00	165,296	Payroll Clerk	SU5	13	2.00	112,404
Asst Strategy & Ops Mngr (BCYF)	SE2	03	1.00	44,747	Pool Manager	SE2	04	4.00	301,763
Athletic Assistant	SU5	04	25.00	989,355	Program Administrator	EXM	NG	1.00	115,085
Athletic Director	SU5	07	27.00	1,323,340	Program Assist I	SU5	04	6.00	258,391
Bookkeeper	SU5	10	1.00	58,071	Program Assistant II	SU5	05	2.00	81,031
Building Assistant	SU5	04	14.00	586,313	Program Mngr	SE2	06	5.00	449,574
Building Manager	SU5	07	17.00	834,645	Program Supv	SE2	04	29.00	2,026,495
Commissioner	CDH	NG	1.00	115,085	Receptionist.	SU5	04	1.00	38,085
Computer Instructor	SU5	14	12.00	757,833	Resources Development Manager	SE2	05	2.00	155,497
Deputy Commissioner	MYN	NG	2.00	204,166	Service Delivery Mgr(SOAR BCYF)	EXM	05	1.00	54,408
Dir Human Resources	EXM	08	1.00	94,848	SOAR Program Director	EXM	08	1.00	101,084
Dir of Programming	MYN	NG	1.00	105,822	Spec Asst	MYN	NG	1.00	84,407
Dir-Operations	MYN	NG	1.00	86,887	Special Assistant I (CC)	SE2	05	4.00	303,881
Elderly Service Worker	SU5	07	2.00	96,900	Special Asst II	MYO	11	4.00	419,312
Exec Asst (CC)	SE2	06	1.00	90,319	Sr Streetworker	SU5	11	4.00	210,384
Executive_Assistant	MYO	07	1.00	77,610	Staff Assist	SU5	10	22.00	1,225,958
Facilities Manager	SE2	07	1.00	99,243	Staff Assistant II	MYO	06	2.00	138,743
GED Tester	SU5	13	1.00	65,297	Staff Asst	MYO	05	1.00	64,557
Grants Manager	SE2	07	2.00	198,487	Staff Asst III	MYO	07	1.00	77,610
Head Lifeguard	SU5	07	2.00	102,442	Strategy & Oprs Mgr(SOAR BCYF)	EXM	05	1.00	54,408
Head Teacher	SU5	11	0.50	22,403	Streetworkers	SU5	09	28.00	1,474,769
Lead Teacher	SU5	10	0.50	29,036	Supervisor Athletic Facil	SE1	07	1.00	99,243
Lifeguard	SU5	04	26.00	956,896	Teacher I	SU5	08	0.50	26,719
Lifeguard II	SU5	05	24.00	1,032,362	Technology Specialist	SU5	13	1.00	65,297
Maint Worker/Custodian	SU5	06	17.00	814,869	Unit Manager	SE2	07	2.00	180,491
,					Youth Worker	SU5	08	39.00	1,991,414
					Total			388	22,756,450
					Adjustments				
					Differential Payments				35,000
					Other				557,499
					Chargebacks				0
					Salary Savings				-1,000,000
					FY21 Total Request				22,348,949

External Funds History

Personnel Services	FY18 Expenditure	FY19 Expenditure	FY20 Appropriation	FY21 Adopted	Inc/Dec 20 vs 21
51000 Permanent Employees	964,067	759,765	598,043	708,122	110,079
51100 Emergency Employees	51,749	51,682	255,677	0	-255,677
51200 Overtime 51300 Part Time Employees	0	2,054 0	0	0	0
51400 Health Insurance	127,458	218,369	140,000	0	-140,000
51500 Pension & Annuity 51600 Unemployment Compensation	44,273 0	77,931 0	48,000 0	0	-48,000 0
51700 Workers' Compensation	0	0	0	0	0
51800 Indirect Costs 51900 Medicare	0 6,621	0 11,942	0 6,480	0	0 -6,480
Total Personnel Services	1,194,168	1,121,743	1,048,200	708,122	-340,078
Contractual Services	FY18 Expenditure	FY19 Expenditure	FY20 Appropriation	FY21 Adopted	Inc/Dec 20 vs 21
52100 Communications	9,401	3,751	0	0	0
52200 Utilities 52400 Snow Removal	0	0	0	0	0
52500 Garbage/Waste Removal	0	0	0	0	0
52600 Repairs Buildings & Structures 52700 Repairs & Service of Equipment	0	0	0	0	0
52800 Transportation of Persons	8,452	962	0	0	0
52900 Contracted Services	134,434	453,762	366,133	459,892	93,759
Total Contractual Services	152,287	458,475	366,133	459,892	93,759
Supplies & Materials	FY18 Expenditure	FY19 Expenditure	FY20 Appropriation	FY21 Adopted	Inc/Dec 20 vs 21
53000 Auto Energy Supplies 53200 Food Supplies	0 1,302	0 7,997	0	0	0
53400 Custodial Supplies	16	0	0	0	0
53500 Med, Dental, & Hosp Supply 53600 Office Supplies and Materials	524 0	166 1,346	0	0	0
53700 Clothing Allowance	0	0	0	0	0
53800 Educational Supplies & Mat 53900 Misc Supplies & Materials	0 13,110	0 41,644	0	0	0
Total Supplies & Materials	14,952	51,153	0	0	0
Current Chgs & Oblig	FY18 Expenditure	FY19 Expenditure	FY20 Appropriation	FY21 Adopted	Inc/Dec 20 vs 21
54300 Workers' Comp Medical	0	0	0	0	0
54400 Legal Liabilities	0	0	0	0	0
54600 Current Charges H&I 54700 Indemnification	0	0	0	0	0
54800 Reserve Account	0	0	0	0	0
54900 Other Current Charges Total Current Chgs & Oblig	2,750 2,750	49,813 49,813	0	0	0
Equipment	FY18 Expenditure	FY19 Expenditure	FY20 Appropriation	FY21 Adopted	Inc/Dec 20 vs 21
55000 Automotive Equipment	0	0	0	0	0
55400 Lease/Purchase	0	0	0	0	0
55600 Office Furniture & Equipment 55900 Misc Equipment	0 474	0 28,232	0	0	0
Total Equipment	474	28,232	0	0	0
Other	FY18 Expenditure	FY19 Expenditure	FY20 Appropriation	FY21 Adopted	Inc/Dec 20 vs 21
56200 Special Appropriation	0	0	0	0	0
57200 Structures & Improvements 58000 Land & Non-Structure	0	0	0	0	0
Total Other	0	0	0	0	0
Grand Total	1,364,631	1,709,416	1,414,333	1,168,014	-246,319
	-,- 0 1,001	-,. 00,110	-, -1 1,000	-,-00,011	= 10,010

External Funds Personnel

Title	Union Code	Grade	Position	FY21 Salary	Title	Union Code	Grade	Position	FY21 Salary
Asst Teacher	SU5	04	1.00	45,935	Head Teacher	SU5	11	0.50	22,403
Director	SU5	13	1.00	65,297	Lead Teacher	SU5	10	2.50	145,034
					Teacher I	SU5	08	8.50	429,452
					Total			14	708,121
					Adjustments				
					Differential Payments				0
					Other				0
					Chargebacks				0
					Salary Savings				0
					FY21 Total Request				708,121

Program 1. Administrative & Policy

William Morales, Manager, Organization 385100

Program Description

The Administrative Services Division is responsible for the overall operation of BCYF and includes budget and finance, human resources, facilities management, public relations, planning and development and information technology. The division is responsible for ensuring the fiscal integrity and effectiveness of BCYF, training BCYF staff and leveraging additional resources. The division also includes Chief of Health and Human Services and The Office of Food Access. The division works with community centers to build their capacity to serve as neighborhood hubs for services, resources and programming and supports community outreach and partnership development, including the development of local community center site councils.

Operating Budget		Actual '18	Actual '19	Approp '20	Budget '21
	Personnel Services Non Personnel	12,659,030 4,128,906	13,205,443 3,779,079	13,290,477 4,337,791	12,187,480 4,311,851
	Total	16,787,936	16,984,522	17,628,268	16,499,331

Performance

Goal: To support health and wellness through community center sports, fitness, and recreation programming

Performance Measures	Actual '18	Actual '19	Actual '19 Projected '20	
# of Community Center Visits # of Program participants # of Programs offered	850,000 93,000 4,600	920,018 93,932 4,608	388,939 46,481 2,646	900,000 92,000 4,800
# of Teen visits % of evening visits	140,000	204,596	68,578	140,000 20%
% of weekend visits				10%

Program 2. Sports & Fitness

Vacant, Manager, Organization 385200

Program Description

The Sports and Fitness Division is responsible for developing and coordinating citywide sports and fitness programming for children and youth including various clinics, leagues, and classes aimed at developing athletic skills and sense of sportsmanship. The division works to address the obesity epidemic and support the health and wellness of Boston residents through partnerships and programming. The division also provides training for community center athletic staff and volunteers.

Operating Budget	Actual '18	Actual '19	Approp '20	Budget '21
Personnel Services Non Personnel	4,218,196 2,000,932	4,170,411 532	4,423,213 0	4,770,849 0
Total	6,219,128	4,170,943	4,423,213	4,770,849

Performance

Goal: To support health and wellness through community center sports, fitness, and recreation programming

Performance Measures	Actual '18	Actual '19	Projected '20	Target '21
# of Aquatic Program Participants	24,000	29,969	16,781	33,000
# of girls program participants	2,300	2,515	1,532	2,500

Program 3. Youth & Family Services

Pamela Leins, Interim Deputy Commissioner, Organization 385300

Program Description

The Youth Development and Family Services Division is responsible for providing resources and access to educational and skill development programming for youth and adults. The division oversees adult education and youth leadership. The division also includes the Streetworker outreach and intervention program.

Operating Budget	Actual '18	Actual '19	Approp '20	Budget '21
Personnel Services Non Personnel	3,827,767 44,895	3,904,879 607	4,644,726 200,678	4,765,347 410,078
Total	3,872,662	3,905,486	4,845,404	5,175,425

Program 4. Child Care & Out-of-School

Chantelle Ransome, Manager, Organization 385400

Program Description

The Child Care and Out-Of-School Division oversees all Tiny Tot, out-of-school time, summer, preschool, girls and family programming at community centers, ensuring that it is high-quality, outcome driven and responsive to neighborhood needs. The division is responsible for supporting early childhood programming at community centers. The division also oversees Camp Joy, a therapeutic recreation program for children and adults with special needs.

Operating Budget		Actual '18	Actual '19	Approp '20	Budget '21
	onnel Services Personnel	1,202,229 1,069,814	1,255,681 1,151,451	1,545,422 1,163,481	1,441,468 1,164,602
Total		2,272,043	2,407,132	2,708,903	2,606,070

External Funds Projects

Boston Food Policy

Project Mission

Supported by funding from local grant foundations, the Food Policy Council will support healthy eating and nutritional advancement in Boston's neighborhoods. The grants will support cooking classes for Boston Public School parents, assistance to food trucks that supply nutritional options and a community supported agriculture program aimed at seniors.

Can Share

Project Mission

Can Share fund raising supports the Office of Food Access' Double Bucks and Healthy Incentives Program (HIP). These programs enable SNAP beneficiaries to increase their buying power at Boston farmer's markets and at brick and mortar stores that provide access to fresh food.

Center Based Day Care Program

Project Mission

The Center Based Daycare Program represents two external resources to support daycare programs located at BCYF centers. The first external resource was a grant funding by the Massachusetts Department of Early Education and Care to provide for 21 daycare slots at community centers. The second external resource was the Community Child Care Voucher Program which is an agreement to provide funding by Child Care Choices of Boston which also receives their funding from the Massachusetts Department of Early Education and Care.

Charles E. Shannon Grant

Project Mission

Funded by the Executive Office of Public Safety and Security in partnership with proven successful faith and community based organizations and city agencies for focused Prevention, Intervention and Suppression support services to youth at risk or involved in gang related activity in hopes of reducing gun and gang related violence in hot spot areas of city.

Child & Adult Care Food Program

Project Mission

BCYF child care programs participate in the USDA Child and Adult Care Food Program. Meals are provided by Boston Public Schools and are available without a separate charge to participating children. Annual funding is provided by the Commonwealth of Massachusetts, Department of Early Education and Care.

City Hall Child Care Program

Project Mission

The City Hall Child Care Program provides quality infant, toddler and preschool care for children and their families. The funding for this program comes from parental fees and state vouchers.

Community-Based Violence Prevention

Project Mission

Funded by the Office of Juvenile Justice and Delinquency Prevention (OJJDP). The goal of this funding is to reduce youth homicides and shootings in Mattapan by increasing enforcement and accountability; providing violence interruption, conflict resolution, and opportunities to our 'shooters' and their families; and mobilizing the community through a saturated social norms and consequences campaign.

Food Resiliency Study

Project Mission

This is a one-time grant, funded in FY15, to study gaps in food resilience in Boston and address them through substantive policy and programmatic changes on a city level.

James Curley Recreation Center

Project Mission

Get Text.

Mayor's Food Security Action Plan

Project Mission

This three-year grant in the amount of \$195,000 from United Way of Massachusetts Bay and Merrimack Valley, is for the purpose of supporting the Mayor's Food Security Action Plan through the hire of a Food Security Action Plan Fellow.

Mass Marketing Partnership

Project Mission

The Mass Marketing Partnership Grant will provide funding in the amount of \$100,000 to be expended by June 30, 2019 from Massachusetts Office of Travel & Tourism to provide equipment for the fitness center and pre-school classroom at the Roslindale Community Center.

Safe and Successful Youth Initiative Program

Project Mission

Boston's Safe and Successful Youth Initiative Program was a grant of \$274,601 in 2011 provided by the Commonwealth of Massachusetts' Safe and Successful Youth Initiative. The Boston Public Health commission was the lead city agency providing resources to Boston Centers for Youth and Families, Jobs and Community Services, the Boys and Girls Club, and Boston Medical Center's Violence Intervention Advocacy Program. Through this program, BCYF was able to deploy staff in areas of the city that experienced high levels of crime, or 'hot spots'. Staff intervened, mediated and provided teens and their families with referrals for service in an effort to alleviate the stress that leads to violence.

Street Safe Grant

Project Mission

The Street Safe Grant will provide funding in the amount of \$3,100,000 from the Boston Foundation to enhance anti-violence measures. Violence Interrupters work with "Proven-Risk/At-Risk" youth in a variety of capacities, including providing case management, conflict and resolution, trauma services and outreach and support to family members of youth served. This funding is expected to increase access to targeted youth reaching 550-600 individuals annually, as well as facilitate on-going training for outreach workers in critical areas.

Tiny Tots Program

Project Mission

The Tiny Tots Program is funding provided by community center site councils to support the personnel and fringe costs for existing city employees that staff the Tiny Tots programs at each center. The current agreement has site councils covering 50% of costs.

Boston Centers for Youth & Families Capital Budget

Overview

The City's Capital Plan for BCYF targets an increase to programming capacity at the City's community centers and supports high-quality facilities. Community centers provide families, children and teens with enriching programs such as after school care, athletics, job and computer training.

FY21 Major Initiatives

- Construction will continue throughout FY21 at BCYF Paris Street Pool to enhance interior conditions and accessibility, and transform the facility's connection with nearby outdoor spaces.
- Construction will begin for a major renovation project at BCYF Curley Community Center to implement climate resiliency plans and ADA compliance.
- Design will begin for a new North End Community Center.
- Begin planning for major upgrades to technology infrastructure and security systems, providing new servers, security cameras, and Wi-Fi equipment.
- Begin planning for renovation work to the BCYF Marshall Pool.

Capital Budget Expenditures	Total Actual '18	Total Actual '19	Estimated '20	Total Projected '21
Total Department	7,999,504	3,597,802	3,750,000	15,700,000

BCYF COMMUNITY CENTER PROGRAM STUDIES

Project Mission

Develop building programs and assess siting options for new community centers in Dorchester and Charlestown. **Managing Department,** Public Facilities Department **Status,** Study Underway

Location, Various neighborhoods Operating Impact, No

Authorizations					
				Non Capital	
Source	Existing	FY21	Future	Fund	Total
City Capital	200,000	0	0	0	200,000
Grants/Other	0	0	0	0	0
Total	200,000	0	0	0	200,000
Expenditures (Actual and Planned)					
	Thru				
Source	6/30/19	FY20	FY21	FY22-25	Total
City Capital	0	50,000	150,000	0	200,000
Grants/Other	0	0	0	0	0
Total	0	50,000	150,000	0	200,000

BCYF CURLEY COMMUNITY CENTER

Project Mission

Major renovation of existing building that supports re-programming the interior space and provides resilient protection from future sea level rise.

Managing Department, Public Facilities Department Status, In Design

Location, South Boston Operating Impact, No

Authorizations					
				Non Capital	
Source	Existing	FY21	Future	Fund	Total
City Capital	15,000,000	15,000,000	0	0	30,000,000
Grants/Other	0	0	0	0	0
Total	15,000,000	15,000,000	0	0	30,000,000
Expenditures (Actual and Planned)					
	Thru				
Source	6/30/19	FY20	FY21	FY22-25	Total
City Capital	121,345	1,000,000	5,000,000	23,878,655	30,000,000
Grants/Other	0	0	0	0	0
Total	121,345	1,000,000	5,000,000	23,878,655	30,000,000

BCYF HYDE PARK COMMUNITY CENTER

Project Mission

Interior renovation including upgrades to mechanical system, new windows and doors. Additional improvements will be made to the athletic facility and tele data upgrades.

Managing Department, Public Facilities Department Status, In Design

Location, Hyde Park Operating Impact, No

Authorizations					
				Non Capital	
Source	Existing	FY21	Future	Fund	Total
City Capital	631,000	0	0	0	631,000
Grants/Other	0	0	0	0	0
Total	631,000	0	0	0	631,000
Expenditures (Actual and Planned)					
	Thru				
Source	6/30/19	FY20	FY21	FY22-25	Total
City Capital	0	100,000	400,000	131,000	631,000
Grants/Other	0	0	0	0	0
Total	0	100,000	400,000	131,000	631,000

BCYF MARSHALL COMMUNITY CENTER POOL

Project Mission

Repair pool systems at BCYF Marshall. Upgrade pool liner and filtration system.

Managing Department, Public Facilities Department Status, New Project

Location, Dorchester Operating Impact, No

Authorizations					
				Non Capital	
Source	Existing	FY21	Future	Fund	Total
City Capital	0	2,500,000	0	0	2,500,000
Grants/Other	0	0	0	0	0
Total	0	2,500,000	0	0	2,500,000
Expenditures (Actual and Planned)					
	Thru				
Source	6/30/19	FY20	FY21	FY22-25	Total
City Capital	0	0	250,000	2,250,000	2,500,000
Grants/Other	0	0	0	0	0
Total	0	0	250,000	2,250,000	2,500,000

BCYF MATTAHUNT COMMUNITY CENTER

Project Mission

Interior renovation that includes refurbishing the lobby, gymnasium, community room, and computer lab.

Managing Department, Public Facilities Department Status, In Design

Location, Mattapan Operating Impact, No

Authorizations					
				Non Capital	
Source	Existing	FY21	Future	Fund	Total
City Capital	1,900,000	600,000	0	0	2,500,000
Grants/Other	0	0	0	0	0
Total	1,900,000	600,000	0	0	2,500,000
Expenditures (Actual and Planned	1)				
	Thru				
Source	6/30/19	FY20	FY21	FY22-25	Total
City Capital	0	150,000	1,100,000	1,250,000	2,500,000
Grants/Other	0	0	0	0	0
Total	0	150,000	1,100,000	1,250,000	2,500,000

BCYF PARIS STREET POOL

Project Mission

Complete building renovation including upgrades to the mechanical systems, bathrooms and locker rooms, pool deck, lighting, and entryway.

Managing Department, Public Facilities Department Status, In Construction

Location, East Boston Operating Impact, No

Authorizations					
				Non Capital	
Source	Existing	FY21	Future	Fund	Total
City Capital	8,900,000	0	0	0	8,900,000
Grants/Other	0	0	0	0	0
Total	8,900,000	0	0	0	8,900,000
Expenditures (Actual and Planne	d)				
	Thru				
Source	6/30/19	FY20	FY21	FY22-25	Total
City Capital	104,595	800,000	6,000,000	1,995,405	8,900,000
Grants/Other	0	0	0	0	0
Total	104,595	800,000	6,000,000	1,995,405	8,900,000

BCYF QUINCY COMMUNITY CENTER

Project Mission

Replace auditorium seating.

Managing Department, Boston Public Schools Status, New Project

Location, Chinatown Operating Impact, No

Authorizations					
				Non Capital	
Source	Existing	FY21	Future	Fund	Total
City Capital	0	250,000	0	0	250,000
Grants/Other	0	0	0	0	0
Total	0	250,000	0	0	250,000
Expenditures (Actual and Planned)					
	Thru				
Source	6/30/19	FY20	FY21	FY22-25	Total
City Capital	0	0	100,000	150,000	250,000
Grants/Other	0	0	0	0	0
Total	0	0	100,000	150,000	250,000

BCYF ROSLINDALE COMMUNITY CENTER

Project Mission

Interior upgrades to mechanical systems and athletic facility.

Managing Department, Public Facilities Department Status, New Project

Location, Roslindale Operating Impact, No

Authorizations					
				Non Capital	
Source	Existing	FY21	Future	Fund	Total
City Capital	0	1,000,000	0	0	1,000,000
Grants/Other	0	0	0	0	0
Total	0	1,000,000	0	0	1,000,000
Expenditures (Actual and Planned)					
	Thru				
Source	6/30/19	FY20	FY21	FY22-25	Total
City Capital	0	0	500,000	500,000	1,000,000
Grants/Other	0	0	0	0	0
Total	0	0	500,000	500,000	1,000,000

BCYF SECURITY & TECHNOLOGY UPGRADES

Project Mission

Improvements to technology infrastructure and security systems including cameras at all stand alone sites.

Managing Department, Boston Centers for Youth and Families Status, New Project

Location, Citywide Operating Impact, No

Authorizations					
				Non Capital	
Source	Existing	FY21	Future	Fund	Total
City Capital	0	750,000	0	0	750,000
Grants/Other	0	0	0	0	0
Total	0	750,000	0	0	750,000
Expenditures (Actual and Planned)					
	Thru				
Source	6/30/19	FY20	FY21	FY22-25	Total
City Capital	0	0	100,000	650,000	750,000
Grants/Other	0	0	0	0	0
Total	0	0	100,000	650,000	750,000

BCYF TOBIN COMMUNITY CENTER RETAINING WALL

Project Mission

Repair or replace the retaining wall adjacent to the BCYF Tobin Community Center.

Managing Department, Public Facilities Department Status, New Project

Location, Mission Hill Operating Impact, No

Authorizations					
				Non Capital	
Source	Existing	FY21	Future	Fund	Total
City Capital	100,000	0	0	0	100,000
Grants/Other	0	0	0	0	0
Total	100,000	0	0	0	100,000
Expenditures (Actual and Planne	d)				
	Thru				
Source	6/30/19	FY20	FY21	FY22-25	Total
City Capital	0	0	100,000	0	100,000
Grants/Other	0	0	0	0	0
Total	0	0	100,000	0	100,000

NORTH END COMMUNITY CENTER DESIGN

Project Mission

Develop a design for a new North End Community Center.

Managing Department, Public Facilities Department Status, To Be Scheduled

Location, North End Operating Impact, No

Authorizations					
				Non Capital	
Source	Existing	FY21	Future	Fund	Total
City Capital	3,000,000	0	0	0	3,000,000
Grants/Other	0	0	0	0	0
Total	3,000,000	0	0	0	3,000,000
Expenditures (Actual and Plans	ned)				
	Thru				
Source	6/30/19	FY20	FY21	FY22-25	Total
City Capital	0	100,000	500,000	2,400,000	3,000,000
Grants/Other	0	0	0	0	0
Total	0	100,000	500,000	2,400,000	3,000,000

POOL REPAIRS

Project Mission

Renovate and upgrade locker rooms and pools including filtration systems, pool liners, and dehumidification and HVAC systems at various BCYF/BPS pool facilities.

Managing Department, Boston Centers for Youth and Families Status, Annual Program

Location, Citywide Operating Impact, No

Authorizations					
				Non Capital	
Source	Existing	FY21	Future	Fund	Total
City Capital	500,000	0	0	0	500,000
Grants/Other	0	0	0	0	0
Total	500,000	0	0	0	500,000
Expenditures (Actual and Planned	1)				
	Thru				
Source	6/30/19	FY20	FY21	FY22-25	Total
City Capital	, , 0	0	500,000	0	500,000
Grants/Other	0	0	0	0	0
Total	0	0	500,000	0	500,000

YOUTH BUDGET ROUND 4

Project Mission

Engage youth across the City to create a capital "Youth Budget", using participatory budgeting methods.

Managing Department, Youth Engagement and Employment Status, Implementation Underway

Location, Citywide Operating Impact, No

Authorizations					
				Non Capital	
Source	Existing	FY21	Future	Fund	Total
City Capital	1,000,000	0	0	0	1,000,000
Grants/Other	0	0	0	0	0
Total	1,000,000	0	0	0	1,000,000
Expenditures (Actual and Plant	ned)				
	Thru				
Source	6/30/19	FY20	FY21	FY22-25	Total
City Capital	0	200,000	500,000	300,000	1,000,000
Grants/Other	0	0	0	0	0
Total	0	200,000	500,000	300,000	1,000,000

YOUTH BUDGET ROUND 5

Project Mission

Engage youth across the City to create a capital "Youth Budget", using participatory budgeting methods.

Managing Department, Youth Engagement and Employment Status, Implementation Underway

Location, Citywide Operating Impact, No

Authorizations					
				Non Capital	
Source	Existing	FY21	Future	Fund	Total
City Capital	1,000,000	0	0	0	1,000,000
Grants/Other	0	0	0	0	0
Total	1,000,000	0	0	0	1,000,000
Expenditures (Actual and Planne	ed)				
	Thru				
Source	6/30/19	FY20	FY21	FY22-25	Total
City Capital	0	100,000	500,000	400,000	1,000,000
Grants/Other	0	0	0	0	0
Total	0	100,000	500,000	400,000	1,000,000

YOUTH BUDGET ROUND 6

Project Mission

Engage youth across the City to create a capital "Youth Budget", using participatory budgeting methods.

Managing Department, Youth Engagement and Employment Status, Implementation Underway

Location, Citywide Operating Impact, No

Authorizations					
				Non Capital	
Source	Existing	FY21	Future	Fund	Total
City Capital	1,000,000	0	0	0	1,000,000
Grants/Oth	er 0	0	0	0	0
Total	1,000,000	0	0	0	1,000,000
Expenditures (Actual and	d Planned)				
	Thru				
Source	6/30/19	FY20	FY21	FY22-25	Total
City Capital	0	0	0	1,000,000	1,000,000
Grants/Oth	er 0	0	0	0	0
Total	0	0	0	1,000,000	1,000,000

YOUTH BUDGET ROUND 7

Project Mission

Engage youth across the City to create a capital "Youth Budget", using participatory budgeting methods.

Managing Department, Youth Engagement and Employment Status, Implementation Underway

Location, Citywide Operating Impact, No

Authoriza	ations					
					Non Capital	
	Source	Existing	FY21	Future	Fund	Total
	City Capital	1,000,000	0	0	0	1,000,000
	Grants/Other	0	0	0	0	0
	Total	1,000,000	0	0	0	1,000,000
Expendit	ures (Actual and Pla	nned)				
		Thru				
	Source	6/30/19	FY20	FY21	FY22-25	Total
	City Capital	0	0	0	1,000,000	1,000,000
	Grants/Other	0	0	0	0	0
	Total	0	0	0	1,000,000	1,000,000

YOUTH BUDGET ROUND 8

Project Mission

Engage youth across the City to create a capital "Youth Budget", using participatory budgeting methods.

Managing Department, Youth Engagement and Employment Status, New Project

Location, Citywide Operating Impact, No

Authorizations					
				Non Capital	
Source	Existing	FY21	Future	Fund	Total
City Capital	0	1,000,000	0	0	1,000,000
Grants/Other	0	0	0	0	0
Total	0	1,000,000	0	0	1,000,000
Expenditures (Actual and Planned)					
	Thru				
Source	6/30/19	FY20	FY21	FY22-25	Total
City Capital	0	0	0	1,000,000	1,000,000
Grants/Other	0	0	0	0	0
Total	0	0	0	1,000,000	1,000,000

Boston VETS Operating Budget

Giselle Sterling, Commissioner, Appropriation 741000

Department Mission

The mission of the Boston Office of Veterans Engagement, Transition, and Services (Boston VETS) is to provide benefits to veterans and their dependents residing in Boston and eligible under M.G.L. c. 115 and 108 CMR; pay the funeral and burial expenses for indigent veterans under prescribed regulations; assist all veterans with obtaining federal, state, or local benefits to which they may be entitled; oversee the decoration of veterans graves and hero squares on Memorial Day; and carry out commemorative activities related to Boston veterans.

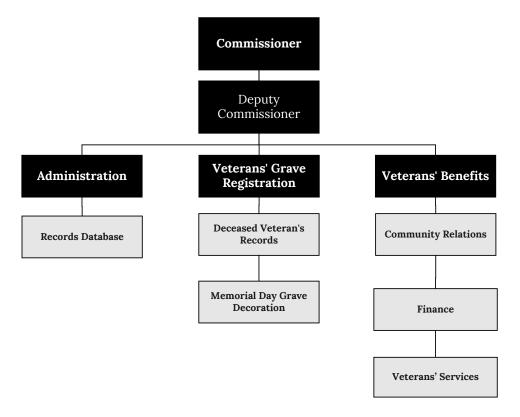
Selected Performance Goals

Veterans' Services

- Advocate-To support events, panels, legislation and summits aimed at meeting the needs of local veterans.
- Engage-To reach out to all 22,000 veterans that call Boston their home through meaningful community engagement.
- Recognize- to recognize the services of veterans who have died in service to their country and to assist with burial costs as needed.
- Serve-To serve our (600+) homeless and low income veterans through a financial assistance program aimed to increase the housing stability of veterans and their families based on household need.

Operating Budget	Program Name	Total Actual '18	Total Actual '19	Total Approp	Total Budget '21
	Veterans' Services	3,233,627	2,937,050	4,705,679	4,612,875
	Total	3,233,627	2,937,050	4,705,679	4,612,875
Operating Budget		Actual '18	Actual '19	Approp '20	Budget '21
Operating Budget	Personnel Services Non Personnel	Actual 18 921,256 2,312,371	Actual '19 860,706 2,076,344	Approp '20 1,036,147 3,669,532	Budget '21 1,049,873 3,563,002

Boston VETS Operating Budget



Authorizing Statutes

- Enabling Legislation, CBC Ord. §§ 12-2.1-12-2.3.
- Veterans' Benefits, M.G.L.A. c. 115, as amended.
- Appropriation for Grave Decoration, M.G.L.A. c. 115, § 9.

Description of Services

The Boston Office of Veterans Engagement, Transition, and Services (Boston VETS) assists Boston veterans in need of financial, medical, or other support services. The Department also coordinates with federal, state, and local agencies to help refer veterans suffering from Agent Orange exposure, Post-Traumatic Stress Disorder, or other issues to appropriate service providers. The Department provides financial assistance and pays medical expenses for eligible veterans and their dependents. In addition, the Department assists veterans with obtaining burial plots in cemeteries owned by the City of Boston and assists indigent veterans with funeral and burial expenses. The Department also oversees the decoration of veterans' graves and hero squares on Memorial Day.

Department History

Personnel Services	FY18 Expenditure	FY19 Expenditure	FY20 Appropriation	FY21 Adopted	Inc/Dec 20 vs 21
51000 Permanent Employees	918,292	859,306	1,036,147	1,049,873	13,726
51100 Emergency Employees 51200 Overtime	0 7	0	0	0	0
51600 Unemployment Compensation	2,957	1,400	0	0	0
51700 Workers' Compensation Total Personnel Services	921,256	0 860,706	0 1,036,147	0 1,049,873	0 13,726
Contractual Services	FY18 Expenditure	FY19 Expenditure	FY20 Appropriation	FY21 Adopted	Inc/Dec 20 vs 21
	-	9,749	•••	10,500	1,970
52100 Communications 52200 Utilities	11,403 0	9,749	8,530 0	0,500	1,970
52400 Snow Removal	0	0	0	0	0
52500 Garbage/Waste Removal 52600 Repairs Buildings & Structures	0	0	0	0	0
52700 Repairs & Service of Equipment	266	0	1,820	1,820	0
52800 Transportation of Persons	2,887	2,538	3,500	0	-3,500
52900 Contracted Services Total Contractual Services	61,297 75,853	62,644 74,931	84,382 98,232	84,382 96,702	0 -1,530
Supplies & Materials	FY18 Expenditure	FY19 Expenditure	FY20 Appropriation	FY21 Adopted	Inc/Dec 20 vs 21
••	-	•		-	·
53000 Auto Energy Supplies 53200 Food Supplies	0 8,165	0 11,114	0 8,000	0 8,000	0
53400 Custodial Supplies	0	0	0	0	0
53500 Med, Dental, & Hosp Supply	0	0	0	0	0
53600 Office Supplies and Materials 53700 Clothing Allowance	8,996 2,250	8,459 1,750	10,500 2,250	10,500 2,250	0
53800 Educational Supplies & Mat	0	0	0	0	0
53900 Misc Supplies & Materials	39,173	36,604	50,800	50,800	0
53900 Misc Supplies & Materials Total Supplies & Materials	39,173 58,584	36,604 57,927	50,800 71,550	50,800 71,550	0
		,			
Total Supplies & Materials Current Chgs & Oblig 54300 Workers' Comp Medical	58,584 FY18 Expenditure	57,927 FY19 Expenditure 0	71,550 FY20 Appropriation 0	71,550 FY21 Adopted 0	0 Inc/Dec 20 vs 21 0
Total Supplies & Materials Current Chgs & Oblig 54300 Workers' Comp Medical 54400 Legal Liabilities	58,584 FY18 Expenditure 0 0	57,927 FY19 Expenditure 0 0	71,550 FY20 Appropriation 0 0	71,550 FY21 Adopted 0 0	0 Inc/Dec 20 vs 21 0 0
Total Supplies & Materials Current Chgs & Oblig 54300 Workers' Comp Medical 54400 Legal Liabilities 54500 Aid To Veterans	58,584 FY18 Expenditure	57,927 FY19 Expenditure 0	71,550 FY20 Appropriation 0	71,550 FY21 Adopted 0	0 Inc/Dec 20 vs 21 0
Total Supplies & Materials Current Chgs & Oblig 54300 Workers' Comp Medical 54400 Legal Liabilities 54500 Aid To Veterans 54600 Current Charges H&I 54700 Indemnification	58,584 FY18 Expenditure 0 0 2,155,577 0 0	57,927 FY19 Expenditure 0 0 1,936,165 0 0	71,550 FY20 Appropriation 0 0 3,494,100 0 0 0	71,550 FY21 Adopted 0 0 3,389,100 0 0	0 Inc/Dec 20 vs 21 0 0 -105,000 0 0
Total Supplies & Materials Current Chgs & Oblig 54300 Workers' Comp Medical 54400 Legal Liabilities 54500 Aid To Veterans 54600 Current Charges H&I 54700 Indemnification 54800 Reserve Account	58,584 FY18 Expenditure 0 0 2,155,577 0 0 0 0	57,927 FY19 Expenditure 0 0 1,936,165 0 0 0 0	71,550 FY20 Appropriation 0 0 3,494,100 0 0 0 0 0	71,550 FY21 Adopted 0 0 3,389,100 0 0 0 0	0 Inc/Dec 20 vs 21 0 0 -105,000 0 0 0
Total Supplies & Materials Current Chgs & Oblig 54300 Workers' Comp Medical 54400 Legal Liabilities 54500 Aid To Veterans 54600 Current Charges H&I 54700 Indemnification	58,584 FY18 Expenditure 0 0 2,155,577 0 0	57,927 FY19 Expenditure 0 0 1,936,165 0 0	71,550 FY20 Appropriation 0 0 3,494,100 0 0 0	71,550 FY21 Adopted 0 0 3,389,100 0 0	0 Inc/Dec 20 vs 21 0 0 -105,000 0 0
Total Supplies & Materials Current Chgs & Oblig 54300 Workers' Comp Medical 54400 Legal Liabilities 54500 Aid To Veterans 54600 Current Charges H&I 54700 Indemnification 54800 Reserve Account 54900 Other Current Charges	58,584 FY18 Expenditure 0 0 2,155,577 0 0 0 2,429	57,927 FY19 Expenditure 0 0 1,936,165 0 0 0 3,264	71,550 FY20 Appropriation 0 0 3,494,100 0 0 0 0 5,650	71,550 FY21 Adopted 0 0 3,389,100 0 0 0 5,650	0 Inc/Dec 20 vs 21 0 0 -105,000 0 0 0 0
Total Supplies & Materials Current Chgs & Oblig 54300 Workers' Comp Medical 54400 Legal Liabilities 54500 Aid To Veterans 54600 Current Charges H&I 54700 Indemnification 54800 Reserve Account 54900 Other Current Charges Total Current Chgs & Oblig Equipment	58,584 FY18 Expenditure 0 0 2,155,577 0 0 2,429 2,158,006 FY18 Expenditure	57,927 FY19 Expenditure 0 0 1,936,165 0 0 3,264 1,939,429 FY19 Expenditure	71,550 FY20 Appropriation 0 0 3,494,100 0 0 0 5,650 3,499,750 FY20 Appropriation	71,550 FY21 Adopted 0 0 3,389,100 0 0 0 5,650 3,394,750	0 Inc/Dec 20 vs 21 0 0 -105,000 0 0 0 -105,000
Total Supplies & Materials Current Chgs & Oblig 54300 Workers' Comp Medical 54400 Legal Liabilities 54500 Aid To Veterans 54600 Current Charges H&I 54700 Indemnification 54800 Reserve Account 54900 Other Current Charges Total Current Chgs & Oblig Equipment 55000 Automotive Equipment 55400 Lease/Purchase	58,584 FY18 Expenditure 0 0 2,155,577 0 0 0 2,429 2,158,006 FY18 Expenditure 0 0	57,927 FY19 Expenditure 0 0 1,936,165 0 0 3,264 1,939,429 FY19 Expenditure 0 0	71,550 FY20 Appropriation 0 0 3,494,100 0 0 0 5,650 3,499,750	71,550 FY21 Adopted 0 0 3,389,100 0 0 5,650 3,394,750 FY21 Adopted	0 Inc/Dec 20 vs 21 0 0 -105,000 0 0 -105,000 Inc/Dec 20 vs 21 0 0
Current Chgs & Oblig 54300 Workers' Comp Medical 54400 Legal Liabilities 54500 Aid To Veterans 54600 Current Charges H&I 54700 Indemnification 54800 Reserve Account 54900 Other Current Charges Total Current Chgs & Oblig Equipment 55000 Automotive Equipment 55400 Lease/Purchase 55600 Office Furniture & Equipment	58,584 FY18 Expenditure 0 0 2,155,577 0 0 0 2,429 2,158,006 FY18 Expenditure 0 0 4,765	57,927 FY19 Expenditure 0 0 1,936,165 0 0 3,264 1,939,429 FY19 Expenditure 0 4,057	71,550 FY20 Appropriation 0 0 3,494,100 0 0 5,650 3,499,750 FY20 Appropriation 0 0 0 0 0 0 0 0 0 0 0 0 0 0 0 0 0 0	71,550 FY21 Adopted 0 0 3,389,100 0 0 5,650 3,394,750 FY21 Adopted 0 0 0 0 0	0 Inc/Dec 20 vs 21 0 0 -105,000 0 0 -105,000 Inc/Dec 20 vs 21 0 0 0 0
Current Chgs & Oblig 54300 Workers' Comp Medical 54400 Legal Liabilities 54500 Aid To Veterans 54600 Current Charges H&I 54700 Indemnification 54800 Reserve Account 54900 Other Current Charges Total Current Chgs & Oblig Equipment 55000 Automotive Equipment 55400 Lease/Purchase 55600 Office Furniture & Equipment 55900 Misc Equipment	58,584 FY18 Expenditure 0 0 2,155,577 0 0 0 2,429 2,158,006 FY18 Expenditure 0 4,765 15,163	57,927 FY19 Expenditure 0 0 1,936,165 0 0 3,264 1,939,429 FY19 Expenditure 0 4,057 0	71,550 FY20 Appropriation 0 0 3,494,100 0 0 5,650 3,499,750 FY20 Appropriation 0 0 0 0 0 0 0 0 0 0 0 0 0 0 0 0 0 0	71,550 FY21 Adopted 0 0 3,389,100 0 0 5,650 3,394,750 FY21 Adopted 0 0 0 0 0	0 Inc/Dec 20 vs 21 0 0 -105,000 0 0 -105,000 Inc/Dec 20 vs 21 0 0 0 0
Current Chgs & Oblig 54300 Workers' Comp Medical 54400 Legal Liabilities 54500 Aid To Veterans 54600 Current Charges H&I 54700 Indemnification 54800 Reserve Account 54900 Other Current Charges Total Current Chgs & Oblig Equipment 55000 Automotive Equipment 55400 Lease/Purchase 55600 Office Furniture & Equipment	58,584 FY18 Expenditure 0 0 2,155,577 0 0 0 2,429 2,158,006 FY18 Expenditure 0 0 4,765	57,927 FY19 Expenditure 0 0 1,936,165 0 0 3,264 1,939,429 FY19 Expenditure 0 4,057	71,550 FY20 Appropriation 0 0 3,494,100 0 0 5,650 3,499,750 FY20 Appropriation 0 0 0 0 0 0 0 0 0 0 0 0 0 0 0 0 0 0	71,550 FY21 Adopted 0 0 3,389,100 0 0 5,650 3,394,750 FY21 Adopted 0 0 0 0 0	0 Inc/Dec 20 vs 21 0 0 -105,000 0 0 -105,000 Inc/Dec 20 vs 21 0 0 0 0
Current Chgs & Oblig 54300 Workers' Comp Medical 54400 Legal Liabilities 54500 Aid To Veterans 54600 Current Charges H&I 54700 Indemnification 54800 Reserve Account 54900 Other Current Charges Total Current Chgs & Oblig Equipment 55000 Automotive Equipment 55400 Lease/Purchase 55600 Office Furniture & Equipment Total Equipment Other	58,584 FY18 Expenditure 0 0 2,155,577 0 0 0 2,429 2,158,006 FY18 Expenditure 0 4,765 15,163 19,928 FY18 Expenditure	57,927 FY19 Expenditure 0 1,936,165 0 0 3,264 1,939,429 FY19 Expenditure 0 4,057 0 4,057	71,550 FY20 Appropriation 0 0 3,494,100 0 0 5,650 3,499,750 FY20 Appropriation 0 0 0 0 0 0 0 0 0 0 0 0 0 0 0 0 0 0	71,550 FY21 Adopted 0 0 3,389,100 0 5,650 3,394,750 FY21 Adopted 0 0 0 0 FY21 Adopted	0 Inc/Dec 20 vs 21 0 -105,000 0 -105,000 Inc/Dec 20 vs 21 0 0 0 0 Inc/Dec 20 vs 21
Current Chgs & Oblig 54300 Workers' Comp Medical 54400 Legal Liabilities 54500 Aid To Veterans 54600 Current Charges H&I 54700 Indemnification 54800 Reserve Account 54900 Other Current Charges Total Current Chgs & Oblig Equipment 55000 Automotive Equipment 55400 Lease/Purchase 55600 Office Furniture & Equipment Total Equipment	58,584 FY18 Expenditure 0 0 2,155,577 0 0 2,429 2,158,006 FY18 Expenditure 0 4,765 15,163 19,928	57,927 FY19 Expenditure 0 1,936,165 0 0 3,264 1,939,429 FY19 Expenditure 0 4,057 0 4,057	71,550 FY20 Appropriation 0 0 3,494,100 0 0 5,650 3,499,750 FY20 Appropriation 0 0 0 0 0 0 0 0 0 0 0 0 0 0	71,550 FY21 Adopted 0 0 3,389,100 0 5,650 3,394,750 FY21 Adopted 0 0 0 0 0 0 0 0	0 Inc/Dec 20 vs 21 0 0 -105,000 0 0 -105,000 Inc/Dec 20 vs 21 0 0 0 0 0 0 0 0 0 0 0 0 0 0 0 0 0 0
Total Supplies & Materials Current Chgs & Oblig 54300 Workers' Comp Medical 54400 Legal Liabilities 54500 Aid To Veterans 54600 Current Charges H&I 54700 Indemnification 54800 Reserve Account 54900 Other Current Charges Total Current Chgs & Oblig Equipment 55000 Automotive Equipment 55400 Lease/Purchase 55600 Office Furniture & Equipment Total Equipment Other 56200 Special Appropriation 57200 Structures & Improvements 58000 Land & Non-Structure	58,584 FY18 Expenditure 0 0 2,155,577 0 0 0 2,429 2,158,006 FY18 Expenditure 0 4,765 15,163 19,928 FY18 Expenditure 0 0 0 0 0 0 0 0 0 0 0 0 0 0	57,927 FY19 Expenditure 0 1,936,165 0 0 3,264 1,939,429 FY19 Expenditure 0 4,057 0 4,057 FY19 Expenditure 0 0 0 0 0 0 0 0 0 0 0 0 0 0 0 0 0 0	71,550 FY20 Appropriation 0 0 3,494,100 0 0 5,650 3,499,750 FY20 Appropriation 0 0 0 0 0 0 0 0 0 0 0 0 0 0 0 0 0 0	71,550 FY21 Adopted 0 0 3,389,100 0 5,650 3,394,750 FY21 Adopted 0 0 0 FY21 Adopted 0 0 0 0 0 0 0 0 0 0 0 0 0 0 0 0 0 0	0 Inc/Dec 20 vs 21 0 0 -105,000 0 -105,000 Inc/Dec 20 vs 21 0 0 0 0 Inc/Dec 20 vs 21 0 0 0 0 0 0 0 0 0 0 0 0 0 0 0 0 0 0
Total Supplies & Materials Current Chgs & Oblig 54300 Workers' Comp Medical 54400 Legal Liabilities 54500 Aid To Veterans 54600 Current Charges H&I 54700 Indemnification 54800 Reserve Account 54900 Other Current Charges Total Current Chgs & Oblig Equipment 55000 Automotive Equipment 55400 Lease/Purchase 55600 Office Furniture & Equipment 55900 Misc Equipment Total Equipment Other 56200 Special Appropriation 57200 Structures & Improvements	58,584 FY18 Expenditure 0 0 2,155,577 0 0 0 2,429 2,158,006 FY18 Expenditure 0 4,765 15,163 19,928 FY18 Expenditure 0 0 0 0 0 0 0 0 0 0 0 0 0 0 0 0 0 0	57,927 FY19 Expenditure 0 1,936,165 0 0 3,264 1,939,429 FY19 Expenditure 0 4,057 0 4,057 FY19 Expenditure 0 0 0 0 0 0 0 0 0 0 0 0 0 0 0 0 0 0	71,550 FY20 Appropriation 0 0 3,494,100 0 0 5,650 3,499,750 FY20 Appropriation 0 0 0 0 0 0 0 0 0 0 0 0 0 0 0 0 0 0	71,550 FY21 Adopted 0 0 3,389,100 0 5,650 3,394,750 FY21 Adopted 0 0 0 FY21 Adopted 0 0 0 0 0 0 0 0 0 0 0 0 0 0 0 0 0 0	0 Inc/Dec 20 vs 21 0 -105,000 0 -105,000 Inc/Dec 20 vs 21 0 0 0 Inc/Dec 20 vs 21 0 0 0 0 0 0 0 0 0 0 0 0 0 0 0 0 0 0

Department Personnel

Title	Union Code	Grade	Position	FY21 Salary	Title	Union Code	Grade	Position	FY21 Salary
Adm Assistant	SE1	04	1.00	75,441	Exec Sec	SE1	05	1.00	54,409
Burial Agent	SU4	17	1.00	68,781	HdAdmClerk/VeteransBenefitsSpc		15	5.00	319,957
Commissioner (Vet)	CDH	NG	1.00	100,275	Principal Adm Asst.	SE1	06	1.00	83,893
Community Relations Specialist	SU4	17	2.00	132,749	Sr Adm Analyst	SE1	06	1.00	90,319
Dep Comm Veterans Benefits & Services	EXM	08	1.00	73,198	Veterans Svcs Supv	SU4	13	1.00	48,851
					Total			15	1,047,873
					Adjustments				
					Differential Payments				0
					Other				2,000
					Chargebacks				0
					Salary Savings				0
					FY21 Total Request			•	1,049,873

Program 1. Veterans' Services

Giselle Sterling, Manager, Organization 741100

Program Description

The Veterans' Services Program explores all legal avenues to provide veterans and their dependents with assistance in obtaining benefits to which they are entitled. The Department provides emergency cash assistance to homeless or about -to-be-displaced eligible veterans and their dependents. The Department also provides financial assistance and reimbursement of medical expenses to indigent veterans. The Department offers employment, housing, and other referral services. In addition, Department employees participate in the Massachusetts Veterans' Service Officer Association to improve services to veterans.

Operating Budget	Actual '18	Actual '19	Approp '20	Budget '21
Personnel Services Non Personnel	921,256 2,312,371	860,706 2,076,344	1,036,147 3,669,532	1,049,873 3,563,002
Total	3,233,627	2,937,050	4,705,679	4,612,875

Performance

Goal: Advocate-To support events, panels, legislation and summits aimed at meeting the needs of local veterans

Performance Measures	Actual '18	Actual '19	Projected '20	Target '21
# Outreach - All Other	21	22	23	20

Goal: Engage-To reach out to all 22,000 veterans that call Boston their home through meaningful community engagement

Performance Measures	Actual '18	Actual '19	Projected '20	Target '21
# of Volunteers Participating - Operation Thank A Vet	195	244	287	300
% of Veterans reached- Operation Thank A Vet (OTAV)	51%	50%	9.4%	50%

Goal: Recognize- to recognize the services of veterans who have died in service to their country and to assist with burial costs as needed

Performance Measures	Actual '18	Actual '19	Projected '20	Target '21
% of Graves decorated	100%	100%	100%	100%
% of Hero Squares decorated	100%	100%	100%	100%

Goal: Serve-To serve our (600+) homeless and low income veterans through a financial assistance program aimed to increase the housing stability of veterans and their families based on household need

Performance Measures	Actual '18	Actual '19	Projected '20	Target '21
# of Homeless Veterans receiving CH115	224	186	187	200
% Reimbursement for Aid to Vet Rate	75%	75%	75%	75%
New Chpt 115 Aid Recipient- Shelter/Residence	184	147	118	100

Commission for Persons With Disabilities Operating Budget

Kristen McCosh, Commissioner, Appropriation 404000

Department Mission

The mission of the Commission is to increase opportunities for people with disabilities by facilitating full and equal participation in all aspects of life within the City of Boston. This includes reducing architectural, procedural, attitudinal, and communication barriers as well as promoting equity in housing, education, employment, transportation, and civic activities.

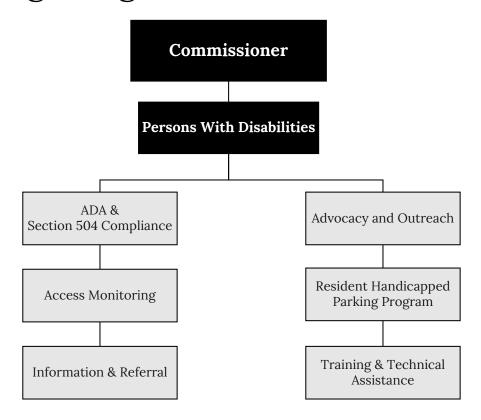
Selected Performance Goals

Disabilities

- Assure adherence to all architectural access guidelines in Boston's built environment.
- Connect the public to the Commission, particularly underserved residents with disabilities.
- Ensure COB compliance with Title II of the ADA, Advise City of Boston agencies on policies and practices that increase access and opportunities for people with disabilities.
- Promote interactive participation between disabled residents and City government.
- Provide effective & prompt services, including warm hand-offs and follow-up, to constituents.

Operating Budget	Program Name	Total Actual '18	Total Actual '19	Total Approp	Total Budget '21
	Disabilities	428,128	400,491	487,540	510,616
	Total	428,128	400,491	487,540	510,616
Operating Budget		Actual 18	Actual '19	Approp '20	Budget '21
	Personnel Services Non Personnel	407,284 20,844	382,462 18,029	465,440 22,100	490,496 20,120
	Total	428,128	400,491	487,540	510,616

Commission for Persons With Disabilities Operating Budget



Authorizing Statutes

- Enabling Legislation, CBC Ord. §§ 12-4.1-12-4.9.
- Powers and Duties, CBC Ord. §§ 12-4.1-12-4.9.
- Responsibilities of City Agencies, CBC Ord. §§ 12-4.1-12-4.9.
- Access to Public Buildings by Physically Handicapped, CBC Ord. §§ 21-4.1-21-4.10.
- Issuance of Temporary Parking Permits, CBC Ord. § 6-7.3.

Description of Services

The Disabilities Commission is responsible for investigating and enforcing anti-discrimination laws, providing information and referral services, advocating the support of disabilities issues, conducting education and outreach to constituents, and coordinating the City's compliance with the Americans with Disabilities Act (ADA).

Department History

Personnel Services	FY18 Expenditure	FY19 Expenditure	FY20 Appropriation	FY21 Adopted	Inc/Dec 20 vs 21
51000 Permanent Employees	407,284	382,462	465,440	490,496	25,056
51100 Emergency Employees	0	0	0	0	0
51200 Overtime 51600 Unemployment Compensation	0	0	0	0	0
51700 Workers' Compensation	0	0	0	0	0
Total Personnel Services	407,284	382,462	465,440	490,496	25,056
Contractual Services	FY18 Expenditure	FY19 Expenditure	FY20 Appropriation	FY21 Adopted	Inc/Dec 20 vs 21
52100 Communications	0	374	2,000	1,020	-980
52200 Utilities	0	0	0	0	0
52400 Snow Removal	0	0	0	0	0
52500 Garbage/Waste Removal 52600 Repairs Buildings & Structures	0	0	0	0	0
52700 Repairs & Service of Equipment	0	0	500	500	0
52800 Transportation of Persons	895	511	1,000	0	-1,000
52900 Contracted Services Total Contractual Services	13,657 14,552	11,230 12,115	11,100 14,600	11,100 12,620	0 -1,980
Supplies & Materials	FY18 Expenditure	FY19 Expenditure	FY20 Appropriation	FY21 Adopted	Inc/Dec 20 vs 21
	-	•		•	,
53000 Auto Energy Supplies 53200 Food Supplies	0 1,140	0 1,152	0 2,000	0 2,000	0
53400 Custodial Supplies	0	0	2,000	2,000	0
53500 Med, Dental, & Hosp Supply	0	0	0	0	0
53600 Office Supplies and Materials	1,743	1,933	2,000	2,000	0
53700 Clothing Allowance 53800 Educational Supplies & Mat	0	0	0	0	0
53900 Misc Supplies & Materials			2 500	2 500	
33300 Misc Supplies & Materials	3,409	2,829	3,500	3,500	0
Total Supplies & Materials	6,292	5,914	7,500	7,500	0
	· ·				
Total Supplies & Materials	6,292	5,914	7,500	7,500	0
Total Supplies & Materials Current Chgs & Oblig 54300 Workers' Comp Medical 54400 Legal Liabilities	6,292 FY18 Expenditure 0 0	5,914 FY19 Expenditure 0 0	7,500 FY20 Appropriation 0 0	7,500 FY21 Adopted 0 0	0 Inc/Dec 20 vs 21 0 0
Total Supplies & Materials Current Chgs & Oblig 54300 Workers' Comp Medical 54400 Legal Liabilities 54500 Aid To Veterans	6,292 FY18 Expenditure 0 0 0 0	5,914 FY19 Expenditure 0 0 0 0	7,500 FY20 Appropriation 0 0 0 0	7,500 FY21 Adopted 0 0 0 0	0 Inc/Dec 20 vs 21 0 0 0 0
Total Supplies & Materials Current Chgs & Oblig 54300 Workers' Comp Medical 54400 Legal Liabilities	6,292 FY18 Expenditure 0 0	5,914 FY19 Expenditure 0 0	7,500 FY20 Appropriation 0 0	7,500 FY21 Adopted 0 0	0 Inc/Dec 20 vs 21 0 0
Total Supplies & Materials Current Chgs & Oblig 54300 Workers' Comp Medical 54400 Legal Liabilities 54500 Aid To Veterans 54600 Current Charges H&I 54700 Indemnification 54800 Reserve Account	6,292 FY18 Expenditure 0 0 0 0 0	5,914 FY19 Expenditure 0 0 0 0 0 0 0 0 0	7,500 FY20 Appropriation 0 0 0 0 0	7,500 FY21 Adopted 0 0 0 0 0	0 Inc/Dec 20 vs 21 0 0 0 0 0 0 0 0
Total Supplies & Materials Current Chgs & Oblig 54300 Workers' Comp Medical 54400 Legal Liabilities 54500 Aid To Veterans 54600 Current Charges H&I 54700 Indemnification 54800 Reserve Account 54900 Other Current Charges	6,292 FY18 Expenditure 0 0 0 0 0 0 0 0 0 0	5,914 FY19 Expenditure 0 0 0 0 0 0 0 0 0 0	7,500 FY20 Appropriation 0 0 0 0 0 0 0 0 0 0	7,500 FY21 Adopted 0 0 0 0 0 0 0 0 0	0 Inc/Dec 20 vs 21 0 0 0 0 0 0 0 0 0 0
Total Supplies & Materials Current Chgs & Oblig 54300 Workers' Comp Medical 54400 Legal Liabilities 54500 Aid To Veterans 54600 Current Charges H&I 54700 Indemnification 54800 Reserve Account 54900 Other Current Charges Total Current Chgs & Oblig	6,292 FY18 Expenditure 0 0 0 0 0 0 0 0 0 0 0	5,914 FY19 Expenditure 0 0 0 0 0 0 0 0 0 0	7,500 FY20 Appropriation 0 0 0 0 0 0 0 0 0 0 0 0	7,500 FY21 Adopted 0 0 0 0 0 0 0 0 0 0	0 Inc/Dec 20 vs 21 0 0 0 0 0 0 0 0 0 0 0
Total Supplies & Materials Current Chgs & Oblig 54300 Workers' Comp Medical 54400 Legal Liabilities 54500 Aid To Veterans 54600 Current Charges H&I 54700 Indemnification 54800 Reserve Account 54900 Other Current Charges Total Current Chgs & Oblig Equipment	6,292 FY18 Expenditure 0 0 0 0 0 0 0 FY18 Expenditure	5,914 FY19 Expenditure 0 0 0 0 0 0 0 0 FY19 Expenditure	7,500 FY20 Appropriation 0 0 0 0 0 0 0 0 FY20 Appropriation	7,500 FY21 Adopted 0 0 0 0 0 0 0 FY21 Adopted	0 Inc/Dec 20 vs 21 0 0 0 0 0 0 0 0 Inc/Dec 20 vs 21
Total Supplies & Materials Current Chgs & Oblig 54300 Workers' Comp Medical 54400 Legal Liabilities 54500 Aid To Veterans 54600 Current Charges H&I 54700 Indemnification 54800 Reserve Account 54900 Other Current Charges Total Current Chgs & Oblig Equipment 55000 Automotive Equipment	6,292 FY18 Expenditure 0 0 0 0 0 0 0 0 FY18 Expenditure	5,914 FY19 Expenditure 0 0 0 0 0 0 0 0 FY19 Expenditure	7,500 FY20 Appropriation 0 0 0 0 0 0 0 0 0 FY20 Appropriation	7,500 FY21 Adopted 0 0 0 0 0 0 0 FY21 Adopted	0 Inc/Dec 20 vs 21 0 0 0 0 0 0 0 Inc/Dec 20 vs 21 0
Current Chgs & Oblig 54300 Workers' Comp Medical 54400 Legal Liabilities 54500 Aid To Veterans 54600 Current Charges H&I 54700 Indemnification 54800 Reserve Account 54900 Other Current Charges Total Current Chgs & Oblig Equipment 55000 Automotive Equipment 55400 Lease/Purchase	6,292 FY18 Expenditure 0 0 0 0 0 0 0 FY18 Expenditure	5,914 FY19 Expenditure 0 0 0 0 0 0 0 0 FY19 Expenditure	7,500 FY20 Appropriation 0 0 0 0 0 0 0 0 FY20 Appropriation	7,500 FY21 Adopted 0 0 0 0 0 0 0 FY21 Adopted	0 Inc/Dec 20 vs 21 0 0 0 0 0 0 0 0 Inc/Dec 20 vs 21 0 0 0
Total Supplies & Materials Current Chgs & Oblig 54300 Workers' Comp Medical 54400 Legal Liabilities 54500 Aid To Veterans 54600 Current Charges H&I 54700 Indemnification 54800 Reserve Account 54900 Other Current Charges Total Current Chgs & Oblig Equipment 55000 Automotive Equipment	6,292 FY18 Expenditure 0 0 0 0 0 0 0 0 FY18 Expenditure 0 0 0	5,914 FY19 Expenditure 0 0 0 0 0 0 0 0 FY19 Expenditure	7,500 FY20 Appropriation 0 0 0 0 0 0 0 0 0 FY20 Appropriation 0 0 0 0 0 0 0 0 0 0 0 0 0 0 0 0 0 0	7,500 FY21 Adopted 0 0 0 0 0 0 0 FY21 Adopted	0 Inc/Dec 20 vs 21 0 0 0 0 0 0 0 Inc/Dec 20 vs 21 0
Current Chgs & Oblig 54300 Workers' Comp Medical 54400 Legal Liabilities 54500 Aid To Veterans 54600 Current Charges H&I 54700 Indemnification 54800 Reserve Account 54900 Other Current Charges Total Current Chgs & Oblig Equipment 55000 Automotive Equipment 55400 Lease/Purchase 55600 Office Furniture & Equipment	6,292 FY18 Expenditure 0 0 0 0 0 0 0 0 FY18 Expenditure 0 0 0 0 0 0 0 0 0 0 0 0 0 0 0 0 0 0	5,914 FY19 Expenditure 0 0 0 0 0 0 0 0 FY19 Expenditure 0 0 0 0 0 0 0 0 0 0 0 0 0 0 0 0 0 0	7,500 FY20 Appropriation 0 0 0 0 0 0 0 0 FY20 Appropriation 0 0 0 0 0 0 0 0 0 0 0 0 0 0 0 0 0 0	7,500 FY21 Adopted 0 0 0 0 0 0 0 FY21 Adopted 0 0 0 0 0 0 0 0 0 0 0 0 0 0 0 0 0 0	0 Inc/Dec 20 vs 21 0 0 0 0 0 0 0 0 Inc/Dec 20 vs 21 0 0 0 0 0 0 0 0 0 0 0 0 0 0 0 0 0 0
Current Chgs & Oblig 54300 Workers' Comp Medical 54400 Legal Liabilities 54500 Aid To Veterans 54600 Current Charges H&I 54700 Indemnification 54800 Reserve Account 54900 Other Current Charges Total Current Chgs & Oblig Equipment 55000 Automotive Equipment 55400 Lease/Purchase 55600 Office Furniture & Equipment 55900 Misc Equipment	6,292 FY18 Expenditure 0 0 0 0 0 0 0 0 FY18 Expenditure 0 0 0 0 0 0 0 0 0 0 0 0 0 0 0 0 0 0	5,914 FY19 Expenditure 0 0 0 0 0 0 0 FY19 Expenditure 0 0 0 0 0 0 0 0 0 0 0 0 0 0 0 0 0 0	7,500 FY20 Appropriation 0 0 0 0 0 0 0 0 FY20 Appropriation 0 0 0 0 0 0 0 0 0 0 0 0 0 0 0 0 0 0	7,500 FY21 Adopted 0 0 0 0 0 0 0 FY21 Adopted 0 0 0 0 0 0 0 0 0 0 0 0 0 0 0 0 0 0	0 Inc/Dec 20 vs 21 0 0 0 0 0 0 0 0 Inc/Dec 20 vs 21 0 0 0 0 0 0 0 0 0 0 0 0 0 0 0 0 0
Current Chgs & Oblig 54300 Workers' Comp Medical 54400 Legal Liabilities 54500 Aid To Veterans 54600 Current Charges H&I 54700 Indemnification 54800 Reserve Account 54900 Other Current Charges Total Current Chgs & Oblig Equipment 55000 Automotive Equipment 55400 Lease/Purchase 55600 Office Furniture & Equipment 55900 Misc Equipment Total Equipment	6,292 FY18 Expenditure 0 0 0 0 0 0 0 FY18 Expenditure 0 0 0 0 0 0 0 0 0 0 0 0 0 0 0 0 0 0	5,914 FY19 Expenditure 0 0 0 0 0 0 0 0 FY19 Expenditure 0 0 0 0 0 0 0 0 0 0 0 0 0 0 0 0 0 0	7,500 FY20 Appropriation 0 0 0 0 0 0 0 0 FY20 Appropriation 0 0 0 0 0 0 0 0 0 0 0 0 0 0 0 0 0 0	7,500 FY21 Adopted 0 0 0 0 0 0 0 FY21 Adopted 0 0 0 0 0 0 0 0 0 0 0 0 0 0 0 0 0 0	0 Inc/Dec 20 vs 21 0 0 0 0 0 0 0 Inc/Dec 20 vs 21
Total Supplies & Materials Current Chgs & Oblig 54300 Workers' Comp Medical 54400 Legal Liabilities 54500 Aid To Veterans 54600 Current Charges H&I 54700 Indemnification 54800 Reserve Account 54900 Other Current Charges Total Current Chgs & Oblig Equipment 55000 Automotive Equipment 55400 Lease/Purchase 55600 Office Furniture & Equipment 55900 Misc Equipment Total Equipment Other 56200 Special Appropriation 57200 Structures & Improvements	6,292 FY18 Expenditure 0 0 0 0 0 0 0 FY18 Expenditure 0 0 0 FY18 Expenditure 0 0 0 0 0 0 0 0 0 0 0 0 0 0 0 0 0 0	5,914 FY19 Expenditure 0 0 0 0 0 0 0 0 0 0 FY19 Expenditure 0 0 0 FY19 Expenditure 0 0 0 0 0 0 0 0 0 0 0 0 0 0 0 0 0 0	7,500 FY20 Appropriation 0 0 0 0 0 0 0 0 0 FY20 Appropriation 0 0 0 0 FY20 Appropriation 0 FY20 Appropriation	7,500 FY21 Adopted 0 0 0 0 0 0 0 0 FY21 Adopted 0 0 0 FY21 Adopted 0 0 0 0 0 0 0 0 0 0 0 0 0 0 0 0 0 0	0 Inc/Dec 20 vs 21 0 0 0 0 0 0 0 0 Inc/Dec 20 vs 21 0 0 0 Inc/Dec 20 vs 21 0 0 0 0 0 0 0 0 0 0 0 0 0 0 0 0 0 0
Total Supplies & Materials Current Chgs & Oblig 54300 Workers' Comp Medical 54400 Legal Liabilities 54500 Aid To Veterans 54600 Current Charges H&I 54700 Indemnification 54800 Reserve Account 54900 Other Current Charges Total Current Chgs & Oblig Equipment 55000 Automotive Equipment 55400 Lease/Purchase 55600 Office Furniture & Equipment Total Equipment Other 56200 Special Appropriation 57200 Structures & Improvements 58000 Land & Non-Structure	6,292 FY18 Expenditure 0 0 0 0 0 0 0 FY18 Expenditure 0 0 0 FY18 Expenditure 0 0 0 0 0 0 0 0 0 0 0 0 0 0 0 0 0 0	5,914 FY19 Expenditure 0 0 0 0 0 0 0 0 0 FY19 Expenditure 0 0 0 0 FY19 Expenditure 0 0 0 0 0 0 0 0 0 0 0 0 0 0 0 0 0 0	7,500 FY20 Appropriation 0 0 0 0 0 0 0 0 FY20 Appropriation 0 0 0 0 FY20 Appropriation 0 0 0 0 0 0 0 0 0 0 0 0 0 0 0 0 0 0	7,500 FY21 Adopted 0 0 0 0 0 0 0 0 FY21 Adopted 0 0 0 FY21 Adopted 0 0 0 0 0 0 0 0 0 0 0 0 0 0 0 0 0 0	0 Inc/Dec 20 vs 21 0 0 0 0 0 0 0 0 Inc/Dec 20 vs 21 0 0 0 Inc/Dec 20 vs 21 0 0 0 0 0 0 0 0 0 0 0 0 0 0 0 0 0 0
Total Supplies & Materials Current Chgs & Oblig 54300 Workers' Comp Medical 54400 Legal Liabilities 54500 Aid To Veterans 54600 Current Charges H&I 54700 Indemnification 54800 Reserve Account 54900 Other Current Charges Total Current Chgs & Oblig Equipment 55000 Automotive Equipment 55400 Lease/Purchase 55600 Office Furniture & Equipment 55900 Misc Equipment Total Equipment Other 56200 Special Appropriation 57200 Structures & Improvements	6,292 FY18 Expenditure 0 0 0 0 0 0 0 FY18 Expenditure 0 0 0 FY18 Expenditure 0 0 0 0 0 0 0 0 0 0 0 0 0 0 0 0 0 0	5,914 FY19 Expenditure 0 0 0 0 0 0 0 0 0 0 FY19 Expenditure 0 0 0 FY19 Expenditure 0 0 0 0 0 0 0 0 0 0 0 0 0 0 0 0 0 0	7,500 FY20 Appropriation 0 0 0 0 0 0 0 0 0 FY20 Appropriation 0 0 0 0 FY20 Appropriation 0 FY20 Appropriation	7,500 FY21 Adopted 0 0 0 0 0 0 0 0 FY21 Adopted 0 0 0 FY21 Adopted 0 0 0 0 0 0 0 0 0 0 0 0 0 0 0 0 0 0	0 Inc/Dec 20 vs 21 0 0 0 0 0 0 0 0 Inc/Dec 20 vs 21 0 0 0 Inc/Dec 20 vs 21 0 0 0 0 0 0 0 0 0 0 0 0 0 0 0 0 0 0

Department Personnel

Title	Union Code	Grade	Position	FY21 Salary	Title	Union Code	Grade	Position	FY21 Salary
Adm Assistant	MYG	17	2.00	98,805	Exec Assistant	MYG	20	1.00	61,101
Commissioner	CDH	NG	1.00	109,299	Program Monitor I	MYG	20	1.00	61,101
Dep Administator	MYO	10	1.00	77,304	Project Mngr III	MYO	10	1.00	82,787
					Total			7	490,397
					Adjustments				
					Differential Payments				0
					Other				100
					Chargebacks				0
					Salary Savings				0
					FY21 Total Request				490,497

Program 1. Disabilities

Kristen McCosh, Manager, Organization 404100

Program Description

The Commission facilitates full and equal participation in all aspects of life by persons with disabilities in the City of Boston. The Commission strives to reduce architectural, procedural, attitudinal, and communication barriers which affect persons with disabilities. The Commission coordinates and monitors the City's compliance with civil rights laws for persons with disabilities.

Operating Budget		Actual '18	Actual '19	Approp '20	Budget '21
	rsonnel Services n Personnel	407,284 20,844	382,462 18,029	465,440 22,100	490,496 20,120
Tota	al	428,128	400,491	487,540	510,616

Performance

Goal: Assure adherence to all architectural access guidelines in Boston's built environment

Performance Measures	Actual '18	Actual '19	Projected '20	Target '21
# Developer meetings to review compliance	5	43	392	300
% Answered technical assistance requests	100%	100%	93%	100%

Goal: Connect the public to the Commission, particularly underserved residents with disabilities

Performance Measures	Actual '18	Actual '19	Projected '20	Target '21
# APS resident applications processed	300	242	298	300
# Neighborhood outreach interactions	8	48	395	400

Goal: Ensure COB compliance with Title II of the ADA, Advise City of Boston agencies on policies and practices that increase access and opportunities for people with disabilities

Performance Measures	Actual '18	Actual '19	Projected '20	Target '21
# Interactions with City Dept on ADA compliance	11	32	331	200

Goal: Promote interactive participation between disabled residents and City government

Performance Measures	Actual '18	Actual '19	Projected '20	Target '21
# City resident interactions	7	60	1,737	1,500

Goal: Provide effective & prompt services, including warm hand-offs and follow-up, to constituents

Performance Measures	Actual '18	Actual '19	Projected '20	Target '21
Average days to review HP applications	30	40	24	25

Fair Housing & Equity Operating Budget

William Onuoha, Director, Appropriation 403000

Department Mission

The mission of the Office of Fair Housing and Equity is to ensure fair and equitable access to housing opportunities. We strive to increase equity and reduce barriers to opportunity for persons living and working in the City of Boston.

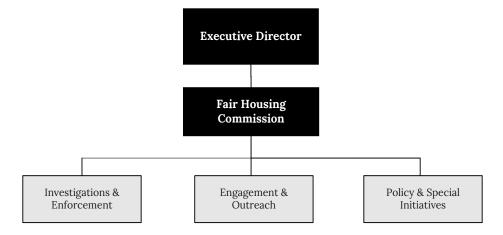
Selected Performance Goals

Fair Housing Commission

- Increase access to housing opportunities through enforcement.
- Increase access to housing opportunity through community engagement.

Operating Budget	Program Name	Total Actual '18	Total Actual '19	Total Approp	Total Budget '21
	Fair Housing Commission	258,665	290,704	318,366	317,514
	Total	258,665	290,704	318,366	317,514
External Funds Budget	Fund Name	Total Actual '18	Total Actual '19	Total Approp	Total Budget '21
	CDBG Fair Housing Asst Prog	450,468 207,164	495,951 215,849	436,773 354,770	346,900 390,946
	Housing Choice Program Regional Opportunity Counseling Program	42,898 39,735	0	0	0
	Total	740,267	711,800	791,543	737,846
Operating Budget		Actual '18	Actual '19	Approp '20	Budget '21
	Personnel Services Non Personnel	246,087 12,578	251,791 38,913	297,666 20,700	296,014 21,500
	Total	258,665	290,704	318,366	317,514

Fair Housing & Equity Operating Budget



Authorizing Statutes

• Enabling Legislation, CBC Ord. §§ 10-3.1-10-3.6.

Description of Services

The Boston Fair Housing Commission is responsible for investigating and enforcing all of the City's anti-discrimination laws, conducting education and outreach, and advocating for internal and external policies that advance fair housing protections. The BFHC monitors compliance with fair housing law.

Department History

Personnel Services	FY18 Expenditure	FY19 Expenditure	FY20 Appropriation	FY21 Adopted	Inc/Dec 20 vs 21
51000 Permanent Employees	246,087	251,791	297,666	296,014	-1,652
51100 Emergency Employees	0	0	0	0	0
51200 Overtime 51600 Unemployment Compensation	0	0	0	0	0
51700 Workers' Compensation	0	0	0	0	0
Total Personnel Services	246,087	251,791	297,666	296,014	-1,652
Contractual Services	FY18 Expenditure	FY19 Expenditure	FY20 Appropriation	FY21 Adopted	Inc/Dec 20 vs 21
52100 Communications	1,499	2,287	2,000	3,900	1,900
52200 Utilities	0	0	0	0	0
52400 Snow Removal 52500 Garbage/Waste Removal	0	0	0	0	0
52600 Repairs Buildings & Structures	0	0	0	0	0
52700 Repairs & Service of Equipment	1,398	610	500	500	0
52800 Transportation of Persons	0	0	1,100	0	-1,100
52900 Contracted Services Total Contractual Services	718 3,615	5,799 8,696	6,950 10,550	6,950 11,350	0 800
Supplies & Materials	FY18 Expenditure	FY19 Expenditure	FY20 Appropriation	FY21 Adopted	Inc/Dec 20 vs 21
••	-	-		-	·
53000 Auto Energy Supplies 53200 Food Supplies	0	0	0	0	0
53400 Custodial Supplies	0	0	0	0	0
53500 Med, Dental, & Hosp Supply	0	0	0	0	0
53600 Office Supplies and Materials	4,019	4,476	8,000	8,000	0
53700 Clothing Allowance	0	0	0	0	0
53800 Educational Supplies & Mat	0	0	0	0	0
	()	()	()	()	Λ
53900 Misc Supplies & Materials Total Supplies & Materials	0 4,019	0 4,476	0 8,000	0 8,000	0
Total Supplies & Materials Current Chgs & Oblig			_		
Total Supplies & Materials Current Chgs & Oblig	4,019 FY18 Expenditure	4,476 FY19 Expenditure	8,000 FY20 Appropriation	8,000 FY21 Adopted	0 Inc/Dec 20 vs 21
Total Supplies & Materials Current Chgs & Oblig 54300 Workers' Comp Medical	4,019 FY18 Expenditure 0	4,476 FY19 Expenditure 0	8,000 FY20 Appropriation 0	8,000 FY21 Adopted 0	0 Inc/Dec 20 vs 21 0
Total Supplies & Materials Current Chgs & Oblig	4,019 FY18 Expenditure	4,476 FY19 Expenditure	8,000 FY20 Appropriation	8,000 FY21 Adopted	0 Inc/Dec 20 vs 21
Total Supplies & Materials Current Chgs & Oblig 54300 Workers' Comp Medical 54400 Legal Liabilities 54500 Aid To Veterans 54600 Current Charges H&I	4,019 FY18 Expenditure 0 0 0 0 0	4,476 FY19 Expenditure 0 0 0 0 0	8,000 FY20 Appropriation 0 0 0 0 0	8,000 FY21 Adopted 0 0 0 0 0	0 Inc/Dec 20 vs 21 0 0 0 0
Total Supplies & Materials Current Chgs & Oblig 54300 Workers' Comp Medical 54400 Legal Liabilities 54500 Aid To Veterans 54600 Current Charges H&I 54700 Indemnification	4,019 FY18 Expenditure 0 0 0 0 0 0 0	4,476 FY19 Expenditure 0 0 0 0 0 0 0	8,000 FY20 Appropriation 0 0 0 0 0 0 0	8,000 FY21 Adopted 0 0 0 0 0 0	0 Inc/Dec 20 vs 21 0 0 0 0
Total Supplies & Materials Current Chgs & Oblig 54300 Workers' Comp Medical 54400 Legal Liabilities 54500 Aid To Veterans 54600 Current Charges H&I 54700 Indemnification 54800 Reserve Account	4,019 FY18 Expenditure 0 0 0 0 0 0 0 0 0	4,476 FY19 Expenditure 0 0 0 0 0 0 0 0 0	8,000 FY20 Appropriation 0 0 0 0 0 0 0 0 0	8,000 FY21 Adopted 0 0 0 0 0 0 0 0	0 Inc/Dec 20 vs 21 0 0 0 0 0
Total Supplies & Materials Current Chgs & Oblig 54300 Workers' Comp Medical 54400 Legal Liabilities 54500 Aid To Veterans 54600 Current Charges H&I 54700 Indemnification	4,019 FY18 Expenditure 0 0 0 0 0 0 0	4,476 FY19 Expenditure 0 0 0 0 0 0 0	8,000 FY20 Appropriation 0 0 0 0 0 0 0	8,000 FY21 Adopted 0 0 0 0 0 0	0 Inc/Dec 20 vs 21 0 0 0 0
Total Supplies & Materials Current Chgs & Oblig 54300 Workers' Comp Medical 54400 Legal Liabilities 54500 Aid To Veterans 54600 Current Charges H&I 54700 Indemnification 54800 Reserve Account 54900 Other Current Charges	4,019 FY18 Expenditure 0 0 0 0 0 0 0 0 519	4,476 FY19 Expenditure 0 0 0 0 0 0 1,749	8,000 FY20 Appropriation 0 0 0 0 0 0 0 2,150	8,000 FY21 Adopted 0 0 0 0 0 0 2,150	0 Inc/Dec 20 vs 21 0 0 0 0 0 0
Total Supplies & Materials Current Chgs & Oblig 54300 Workers' Comp Medical 54400 Legal Liabilities 54500 Aid To Veterans 54600 Current Charges H&I 54700 Indemnification 54800 Reserve Account 54900 Other Current Charges Total Current Chgs & Oblig Equipment	4,019 FY18 Expenditure 0 0 0 0 0 0 519 519 FY18 Expenditure	4,476 FY19 Expenditure 0 0 0 0 0 1,749 1,749 FY19 Expenditure	8,000 FY20 Appropriation 0 0 0 0 0 2,150 2,150 FY20 Appropriation	8,000 FY21 Adopted 0 0 0 0 0 2,150 2,150 FY21 Adopted	0 Inc/Dec 20 vs 21 0 0 0 0 0 0 0 0 Inc/Dec 20 vs 21
Total Supplies & Materials Current Chgs & Oblig 54300 Workers' Comp Medical 54400 Legal Liabilities 54500 Aid To Veterans 54600 Current Charges H&I 54700 Indemnification 54800 Reserve Account 54900 Other Current Charges Total Current Chgs & Oblig	4,019 FY18 Expenditure 0 0 0 0 0 0 519 519	4,476 FY19 Expenditure 0 0 0 0 0 1,749 1,749	8,000 FY20 Appropriation 0 0 0 0 0 0 2,150 2,150	8,000 FY21 Adopted 0 0 0 0 0 0 2,150 2,150	0 Inc/Dec 20 vs 21 0 0 0 0 0 0 0 0 0 0 0 0 0 0 0 0 0 0 0
Current Chgs & Oblig 54300 Workers' Comp Medical 54400 Legal Liabilities 54500 Aid To Veterans 54600 Current Charges H&I 54700 Indemnification 54800 Reserve Account 54900 Other Current Charges Total Current Chgs & Oblig Equipment 55000 Automotive Equipment 55400 Lease/Purchase 55600 Office Furniture & Equipment	4,019 FY18 Expenditure 0 0 0 0 0 0 519 519 FY18 Expenditure	4,476 FY19 Expenditure 0 0 0 0 0 1,749 1,749 FY19 Expenditure	8,000 FY20 Appropriation 0 0 0 0 0 2,150 2,150 FY20 Appropriation	8,000 FY21 Adopted 0 0 0 0 0 2,150 2,150 FY21 Adopted	0 Inc/Dec 20 vs 21 0 0 0 0 0 0 0 0 0 0 0 0 0 0 0 0 0 0 0
Total Supplies & Materials Current Chgs & Oblig 54300 Workers' Comp Medical 54400 Legal Liabilities 54500 Aid To Veterans 54600 Current Charges H&I 54700 Indemnification 54800 Reserve Account 54900 Other Current Charges Total Current Chgs & Oblig Equipment 55000 Automotive Equipment 55400 Lease/Purchase 55600 Office Furniture & Equipment 55900 Misc Equipment	4,019 FY18 Expenditure 0 0 0 0 0 0 519 519 519 FY18 Expenditure 0 0 4,425	4,476 FY19 Expenditure 0 0 0 0 0 1,749 1,749 1,749 FY19 Expenditure 0 0 0 23,992	8,000 FY20 Appropriation 0 0 0 0 0 2,150 2,150 FY20 Appropriation 0 0 0 0 0 0 0 0 0 0 0 0 0 0 0 0 0 0	8,000 FY21 Adopted 0 0 0 0 0 2,150 2,150 FY21 Adopted 0 0 0 0 0 0 0 0 0 0 0 0 0 0	0 Inc/Dec 20 vs 21 0 0 0 0 0 0 0 0 0 0 0 0 0 0 0 0 0 0 0
Current Chgs & Oblig 54300 Workers' Comp Medical 54400 Legal Liabilities 54500 Aid To Veterans 54600 Current Charges H&I 54700 Indemnification 54800 Reserve Account 54900 Other Current Charges Total Current Chgs & Oblig Equipment 55000 Automotive Equipment 55400 Lease/Purchase 55600 Office Furniture & Equipment	4,019 FY18 Expenditure 0 0 0 0 0 0 519 519 519 FY18 Expenditure 0 0 0 0 0 0 0 0 0 0 0 0 0 0 0 0 0 0	4,476 FY19 Expenditure 0 0 0 0 0 1,749 1,749 FY19 Expenditure 0 0 0 0	8,000 FY20 Appropriation 0 0 0 0 0 2,150 2,150 FY20 Appropriation 0 0 0 0 0 0 0 0 0 0 0 0 0 0 0 0 0 0	8,000 FY21 Adopted 0 0 0 0 0 2,150 2,150 FY21 Adopted 0 0 0 0 0 0 0 0 0 0 0 0 0 0 0 0 0 0	0 Inc/Dec 20 vs 21 0 0 0 0 0 0 0 0 0 0 0 0 0 0 0 0 0 0 0
Total Supplies & Materials Current Chgs & Oblig 54300 Workers' Comp Medical 54400 Legal Liabilities 54500 Aid To Veterans 54600 Current Charges H&I 54700 Indemnification 54800 Reserve Account 54900 Other Current Charges Total Current Chgs & Oblig Equipment 55000 Automotive Equipment 55400 Lease/Purchase 55600 Office Furniture & Equipment 55900 Misc Equipment	4,019 FY18 Expenditure 0 0 0 0 0 0 519 519 519 FY18 Expenditure 0 0 4,425	4,476 FY19 Expenditure 0 0 0 0 0 1,749 1,749 1,749 FY19 Expenditure 0 0 0 23,992	8,000 FY20 Appropriation 0 0 0 0 0 2,150 2,150 FY20 Appropriation 0 0 0 0 0 0 0 0 0 0 0 0 0 0 0 0 0 0	8,000 FY21 Adopted 0 0 0 0 0 2,150 2,150 FY21 Adopted 0 0 0 0 0 0 0 0 0 0 0 0 0 0	0 Inc/Dec 20 vs 21 0 0 0 0 0 0 0 0 0 0 0 0 0 0 0 0 0 0 0
Current Chgs & Oblig 54300 Workers' Comp Medical 54400 Legal Liabilities 54500 Aid To Veterans 54600 Current Charges H&I 54700 Indemnification 54800 Reserve Account 54900 Other Current Charges Total Current Chgs & Oblig Equipment 55000 Automotive Equipment 55400 Lease/Purchase 55600 Office Furniture & Equipment 55900 Misc Equipment Total Equipment	4,019 FY18 Expenditure 0 0 0 0 0 0 519 519 519 FY18 Expenditure 0 0 4,425 4,425	4,476 FY19 Expenditure 0 0 0 0 0 1,749 1,749 FY19 Expenditure 0 0 0 23,992 23,992	8,000 FY20 Appropriation 0 0 0 0 0 2,150 2,150 FY20 Appropriation 0 0 0 0 0 0 0 0 0 0 0 0 0 0	8,000 FY21 Adopted 0 0 0 0 0 2,150 2,150 FY21 Adopted 0 0 0 0 0 0 0 0 0 0	Inc/Dec 20 vs 21 0 0 0 0 0 0 0 0 0 0 Inc/Dec 20 vs 21 0 0 0 0 0 0 0 0 0 0 0 0 0 0 0 0 0 0
Current Chgs & Oblig 54300 Workers' Comp Medical 54400 Legal Liabilities 54500 Aid To Veterans 54600 Current Charges H&I 54700 Indemnification 54800 Reserve Account 54900 Other Current Charges Total Current Chgs & Oblig Equipment 55000 Automotive Equipment 55400 Lease/Purchase 55600 Office Furniture & Equipment 55900 Misc Equipment Total Equipment Other 56200 Special Appropriation 57200 Structures & Improvements	4,019 FY18 Expenditure 0 0 0 0 0 0 519 519 FY18 Expenditure 0 0 4,425 4,425 FY18 Expenditure	4,476 FY19 Expenditure 0 0 0 0 0 1,749 1,749 FY19 Expenditure 0 0 23,992 23,992 FY19 Expenditure	8,000 FY20 Appropriation 0 0 0 0 0 0 2,150 2,150 FY20 Appropriation 0 0 0 0 0 0 0 FY20 Appropriation	8,000 FY21 Adopted 0 0 0 0 0 2,150 2,150 FY21 Adopted 0 0 0 0 0 FY21 Adopted	Inc/Dec 20 vs 21 0 0 0 0 0 0 0 0 0 0 0 0 0 0 0 Inc/Dec 20 vs 21
Current Chgs & Oblig 54300 Workers' Comp Medical 54400 Legal Liabilities 54500 Aid To Veterans 54600 Current Charges H&I 54700 Indemnification 54800 Reserve Account 54900 Other Current Charges Total Current Chgs & Oblig Equipment 55000 Automotive Equipment 55400 Lease/Purchase 55600 Office Furniture & Equipment 55900 Misc Equipment Total Equipment Other 56200 Special Appropriation 57200 Structures & Improvements 58000 Land & Non-Structure	4,019 FY18 Expenditure 0 0 0 0 0 0 519 519 519 FY18 Expenditure 0 4,425 4,425 FY18 Expenditure 0 0 0 0 0 0 0 0 0 0 0 0 0 0 0 0 0 0	4,476 FY19 Expenditure 0 0 0 0 0 1,749 1,749 1,749 FY19 Expenditure 0 23,992 23,992 FY19 Expenditure 0 0 0 0 0 0 0 0 0 0 0 0 0 0 0 0 0 0	8,000 FY20 Appropriation 0 0 0 0 0 0 2,150 2,150 FY20 Appropriation 0 0 0 0 0 FY20 Appropriation 0 FY20 Appropriation	8,000 FY21 Adopted 0 0 0 0 0 2,150 2,150 FY21 Adopted 0 0 0 0 FY21 Adopted	Inc/Dec 20 vs 21 0 0 0 0 0 0 0 0 0 0 0 0 0 0 Inc/Dec 20 vs 21 0 Inc/Dec 20 vs 21
Current Chgs & Oblig 54300 Workers' Comp Medical 54400 Legal Liabilities 54500 Aid To Veterans 54600 Current Charges H&I 54700 Indemnification 54800 Reserve Account 54900 Other Current Charges Total Current Chgs & Oblig Equipment 55000 Automotive Equipment 55400 Lease/Purchase 55600 Office Furniture & Equipment 55900 Misc Equipment Total Equipment Other 56200 Special Appropriation 57200 Structures & Improvements	4,019 FY18 Expenditure 0 0 0 0 0 0 519 519 FY18 Expenditure 0 0 4,425 4,425 FY18 Expenditure 0 0 0 0 0 0 0 0 0 0 0 0 0 0 0 0 0 0	4,476 FY19 Expenditure 0 0 0 0 0 1,749 1,749 1,749 FY19 Expenditure 0 23,992 23,992 FY19 Expenditure 0 0 0 0 0 0 0 0 0 0 0 0 0 0 0 0 0 0	8,000 FY20 Appropriation 0 0 0 0 0 0 2,150 2,150 2,150 FY20 Appropriation 0 0 0 0 0 FY20 Appropriation 0 0 0 0 0 0 0 0 0 0 0 0 0 0 0 0 0 0	8,000 FY21 Adopted 0 0 0 0 0 2,150 2,150 FY21 Adopted 0 0 0 FY21 Adopted 0 0 0 0 0 0 0 0 0 0 0 0 0 0 0 0 0 0	Inc/Dec 20 vs 21 0 0 0 0 0 0 0 0 0 0 0 Inc/Dec 20 vs 21 0 0 0 Inc/Dec 20 vs 21

Department Personnel

Title	Union Code	Grade	Position	FY21 Salary	Title	Union Code	Grade	Position	FY21 Salary
Dep Dir	EXM	NG	1.00	96,264	Member-Fair Housing Comm	EXO	NG	5.00	52,143
Exec Dir	CDH	NG	1.00	114,313	Staff Asst III	MYO	07	1.00	75,763
					Total			8	338,483
					Adjustments				
					Differential Payments				0
					Other				9,677
					Chargebacks				-52,145
					Salary Savings				0
					FY21 Total Request				296,014

External Funds History

Personnel Services	FY18 Expenditure	FY19 Expenditure	FY20 Appropriation	FY21 Adopted	Inc/Dec 20 vs 21
51000 Permanent Employees 51100 Emergency Employees 51200 Overtime 51300 Part Time Employees 51400 Health Insurance 51500 Pension & Annuity 51600 Unemployment Compensation 51700 Workers' Compensation 51800 Indirect Costs 51900 Medicare Total Personnel Services	506,581 0 0 76,602 44,112 0 0 0 6,794 634,089	501,648 0 0 0 56,316 44,437 0 27,780 6,256 636,437	669,698 0 0 26,510 15,906 0 0 17,534 2,563 732,211	604,435 0 0 0 30,234 15,140 0 0 18,412 2,923 671,144	-65,263 0 0 0 3,724 -766 0 0 878 360 -61,067
Contractual Services	FY18 Expenditure	FY19 Expenditure	FY20 Appropriation	FY21 Adopted	Inc/Dec 20 vs 21
52100 Communications 52200 Utilities 52400 Snow Removal 52500 Garbage/Waste Removal 52600 Repairs Buildings & Structures 52700 Repairs & Service of Equipment 52800 Transportation of Persons 52900 Contracted Services Total Contractual Services	0 0 0 0 0 0 13,582 88,225 101,807	0 0 0 0 0 707 19,537 40,039 60,283	0 0 0 0 0 0 17,025 36,050 53,075	0 0 0 0 0 800 18,552 36,000 55,352	0 0 0 0 0 800 1,527 -50 2,277
Supplies & Materials	FY18 Expenditure	FY19 Expenditure	FY20 Appropriation	FY21 Adopted	Inc/Dec 20 vs 21
53000 Auto Energy Supplies 53200 Food Supplies 53400 Custodial Supplies 53500 Med, Dental, & Hosp Supply 53600 Office Supplies and Materials 53700 Clothing Allowance 53800 Educational Supplies & Mat 53900 Misc Supplies & Materials Total Supplies & Materials	0 102 0 0 784 0 0 78 964	0 2,321 0 0 1,115 0 0 723 4,159	0 800 0 0 1,085 0 0 0 1,885	0 2,000 0 0 580 0 0 730 3,310	0 1,200 0 0 -505 0 0 730 1,425
Current Chgs & Oblig	FY18 Expenditure	FY19 Expenditure	FY20 Appropriation	FY21 Adopted	Inc/Dec 20 vs 21
54300 Workers' Comp Medical 54400 Legal Liabilities 54600 Current Charges H&I 54700 Indemnification 54800 Reserve Account 54900 Other Current Charges Total Current Chgs & Oblig	0 0 0 0 0 3,333 3,333	0 0 0 0 0 10,887 10,887	0 0 0 0 0 4,372 4,372	0 0 0 0 0 8,000	0 0 0 0 0 3,628 3,628
Equipment	FY18 Expenditure	FY19 Expenditure	FY20 Appropriation	FY21 Adopted	Inc/Dec 20 vs 21
Equipment 55000 Automotive Equipment 55400 Lease/Purchase 55600 Office Furniture & Equipment 55900 Misc Equipment Total Equipment	FY18 Expenditure 0 0 0 74 74	0 0 0 34 34	0 0 0 0 0 0	0 0 0 0 40 40	0 0 0 0 40 40
55000 Automotive Equipment 55400 Lease/Purchase 55600 Office Furniture & Equipment 55900 Misc Equipment	0 0 0 74	0 0 0 34	0 0 0 0	0 0 0 40	0 0 0 40
55000 Automotive Equipment 55400 Lease/Purchase 55600 Office Furniture & Equipment 55900 Misc Equipment Total Equipment	0 0 0 74 74	0 0 0 34 34	0 0 0 0	0 0 0 40 40	0 0 0 40 40

External Funds Personnel

Title	Union Code	Grade	Position	FY21 Salary	Title	Union Code	Grade	Position	FY21 Salary
Adm Assistant	MYG	17	1.00	58,971	Prj Manager	MYO	08	1.00	74,762
Dir - Investigations	MYO	09	1.00	85,227	Sr. Investigator	MYO	07	3.00	182,643
Exec Assistant	MYG	20	1.00	69,246	Staff Asst III	MYO	07	1.00	77,610
					Total			8	548,459
					Adjustments				
					Differential Payments				0
					Other				3,830
					Chargebacks				52,145
					Salary Savings				0
					FY21 Total Request				604,435

Program 1. Fair Housing Commission

William Onuoha, Manager, Organization 403100

Program Description

The Fair Housing Commission works to eliminate discrimination and increase access to housing in Boston through investigation and enforcement, affirmative marketing, and interagency coordination.

Operating Budget	Actual '18	Actual '19	Approp '20	Budget '21
Personnel Services Non Personnel	246,087 12.578	251,791 38.913	297,666 20,700	296,014 21,500
Total	258,665	290,704	318,366	317,514

Performance

Goal: Increase access to housing opportunities through enforcement

Performance Measures	Actual '18	Actual '19	Projected '20	Target '21
# of dual filed investigations completed	65	33	76	65
# of discrimination intakes	1,270	1,208	1,148	1,200
% of discrimination complaints moved to investigations in 30 days	100%	100%	100%	100%
Average age of open cases (days)	196	198	190	150

Goal: Increase access to housing opportunity through community engagement

Performance Measures	Actual '18	Actual '19	Projected '20	Target '21
# of community members engaged and reached at events, meetings, and workshops	3,355	3,360	4,362	3,400
% of current year cases investigated within 200 days	66.7%	47%	32%	50%

External Funds Projects

Community Development Block Grant

Project Mission

The Community Development Block Grant (CDBG) is an annual entitlement grant from the U.S. Department of Housing and Urban Development to the City of Boston designed to fund a variety of neighborhood development activities. At least 70 percent of CDBG funds must be used to benefit low- and moderate-income households. CDBG funds are used to produce and preserve affordable housing, revitalize neighborhood commercial districts, assist the renovation of non-profit facilities, improve vacant lots, promote and monitor fair housing activities, and assist non-profit organizations in the operation of emergency shelters, health care, child care, youth and adult literacy programs. CDBG funds cannot be used for general government services or to replace funding cuts from existing public service activities. The CDBG awards for FY17, FY18, and FY19 were \$15,958,081, \$15,761,309, and \$17,229,498 respectively. The FY20 award was \$17,146,361, and the FY21 award is \$17,437,636.

Fair Housing Assistance Program (FHAP)

Project Mission

The Boston Fair Housing Commission is contracted by the U.S Department of Housing & Urban Development to investigate and enforce complaints of housing discrimination under federal and state law within the City of Boston. The FHAP funding provides the BFHC support for a variety of fair housing administrative and enforcement activities, including complaint investigation, conciliation, administrative and/or judicial enforcement, training, and education and outreach.

Housing Choice Program

Project Mission

The Housing Choice Counseling Program is designed to promote housing choice and to increase housing access for recipients of Section 8 youchers awarded as a result of a consent decree.

Regional Opportunity Counseling Program (ROC)

Project Mission

The ROC program provides housing and counseling to clients. These services include housing search counseling and referral to local agencies which provide resources for maintaining existing housing or locating new housing.

Office for Immigrant Advancement Operating Budget

Yusufi Sabir Vali, Director, Appropriation 113000

Department Mission

The mission of the Office for Immigrant Advancement is to strengthen the ability of immigrants, and the diverse cultural and linguistic communities of which they are a part, to fully participate in the economic, civic, social, and cultural life of the City of Boston, and to promote the commemoration and public understanding of the contributions of immigrants.

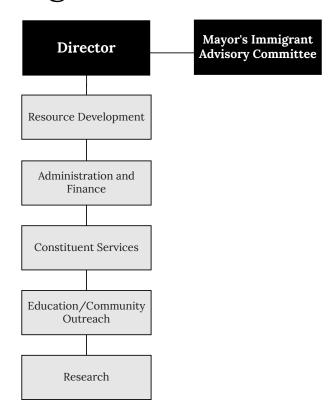
Selected Performance Goals

Immigrant Advancement

- Empowerment-develop resources to build and strengthen immigrant organizations capacity.
- Engagement-Provide access to immigration information and community resources; Promote diversity and inclusiveness.
- Immigrant integration Collaboration with city departments to improve access to city services.

Operating Budget	Program Name	Total Actual '18	Total Actual '19	Total Approp	Total Budget '21
	Immigrant Advancement	443,901	411,935	627,767	1,125,549
	Total	443,901	411,935	627,767	1,125,549
Operating Budget		Actual '18	Actual '19	Approp '20	Budget '21
	Personnel Services Non Personnel	408,490 35,411	333,821 78,114	538,867 88,900	737,339 388,210
	Total	443,901	411,935	627,767	1,125,549

Office for Immigrant Advancement Operating Budget



Description of Services

The Office for Immigrant Advancement provides public education to inform immigrants about City services, information and referral to community services as well as information in conducting outreach to immigrant groups. The Office conducts on-going outreach, including surveys to identify concerns and problems that immigrants face in Boston. The Office works with City departments to better reach and serve diverse cultural and linguistic communities and create a welcoming multicultural environment. The Office collaborates with other agencies to promote multiculturalism and understanding of immigrant history.

Department History

Personnel Services	FY18 Expenditure	FY19 Expenditure	FY20 Appropriation	FY21 Adopted	Inc/Dec 20 vs 21
51000 Permanent Employees	408,490	333,821	538,867	737,339	198,472
51100 Emergency Employees 51200 Overtime	0	0	0	0	0
51600 Unemployment Compensation	0	0	0	0	0
51700 Workers' Compensation	0	0	0	0	0
Total Personnel Services	408,490	333,821	538,867	737,339	198,472
Contractual Services	FY18 Expenditure	FY19 Expenditure	FY20 Appropriation	FY21 Adopted	Inc/Dec 20 vs 21
52100 Communications	976	1,101	2,500	2,500	0
52200 Utilities	0	0	0	0	0
52400 Snow Removal 52500 Garbage/Waste Removal	0	0	0	0	0
52600 Repairs Buildings & Structures	0	0	0	0	0
52700 Repairs & Service of Equipment	2,135	1,599	800	1,000	200
52800 Transportation of Persons	2,812	7,192	5,000	0	-5,000
52900 Contracted Services	11,098	18,952	73,000	372,110	299,110
Total Contractual Services	17,021	28,844	81,300	375,610	294,310
Supplies & Materials	FY18 Expenditure	FY19 Expenditure	FY20 Appropriation	FY21 Adopted	Inc/Dec 20 vs 21
53000 Auto Energy Supplies	0	0	0	0	0
53200 Food Supplies	6,875	6,627	4,000	9,000	5,000
53400 Custodial Supplies 53500 Med, Dental, & Hosp Supply	0	0	0	0	0
53600 Office Supplies and Materials	1,693	2,183	2,200	2,200	0
53700 Clothing Allowance	0	0	0	0	0
53800 Educational Supplies & Mat	0	0	0	0	0
53900 Misc Supplies & Materials	0	0	0	0	0
Total Supplies & Materials Total Supplies & Materials	0 8,568	8,810	6,200	11,200	5,000
		-	-	-	
Total Supplies & Materials Current Chgs & Oblig 54300 Workers' Comp Medical	8,568	8,810	6,200	11,200	5,000
Total Supplies & Materials Current Chgs & Oblig 54300 Workers' Comp Medical 54400 Legal Liabilities	8,568 FY18 Expenditure 0 0	8,810 FY19 Expenditure 0 0	6,200 FY20 Appropriation 0 0	11,200 FY21 Adopted 0 0	5,000 Inc/Dec 20 vs 21 0 0
Total Supplies & Materials Current Chgs & Oblig 54300 Workers' Comp Medical 54400 Legal Liabilities 54500 Aid To Veterans	8,568 FY18 Expenditure 0 0 0 0	8,810 FY19 Expenditure 0 0 0 0	6,200 FY20 Appropriation 0 0 0 0	11,200 FY21 Adopted 0 0 0 0	5,000 Inc/Dec 20 vs 21 0 0 0
Total Supplies & Materials Current Chgs & Oblig 54300 Workers' Comp Medical 54400 Legal Liabilities 54500 Aid To Veterans 54600 Current Charges H&I	8,568 FY18 Expenditure 0 0 0 0 0	8,810 FY19 Expenditure 0 0 0 0 0	6,200 FY20 Appropriation 0 0 0 0 0	11,200 FY21 Adopted 0 0 0 0 0	5,000 Inc/Dec 20 vs 21 0 0 0 0 0
Total Supplies & Materials Current Chgs & Oblig 54300 Workers' Comp Medical 54400 Legal Liabilities 54500 Aid To Veterans	8,568 FY18 Expenditure 0 0 0 0	8,810 FY19 Expenditure 0 0 0 0	6,200 FY20 Appropriation 0 0 0 0	11,200 FY21 Adopted 0 0 0 0	5,000 Inc/Dec 20 vs 21 0 0 0 0
Total Supplies & Materials Current Chgs & Oblig 54300 Workers' Comp Medical 54400 Legal Liabilities 54500 Aid To Veterans 54600 Current Charges H&I 54700 Indemnification 54800 Reserve Account 54900 Other Current Charges	8,568 FY18 Expenditure 0 0 0 0 0 0 0	8,810 FY19 Expenditure 0 0 0 0 0 0 0	6,200 FY20 Appropriation 0 0 0 0 0 0 0 1,400	11,200 FY21 Adopted 0 0 0 0 0 0 0	5,000 Inc/Dec 20 vs 21 0 0 0 0 0 0 0
Total Supplies & Materials Current Chgs & Oblig 54300 Workers' Comp Medical 54400 Legal Liabilities 54500 Aid To Veterans 54600 Current Charges H&I 54700 Indemnification 54800 Reserve Account	8,568 FY18 Expenditure 0 0 0 0 0 0 0 0 0	8,810 FY19 Expenditure 0 0 0 0 0 0 0 0 0	6,200 FY20 Appropriation 0 0 0 0 0 0 0 0 0	11,200 FY21 Adopted 0 0 0 0 0 0 0 0	5,000 Inc/Dec 20 vs 21 0 0 0 0 0 0 0 0
Total Supplies & Materials Current Chgs & Oblig 54300 Workers' Comp Medical 54400 Legal Liabilities 54500 Aid To Veterans 54600 Current Charges H&I 54700 Indemnification 54800 Reserve Account 54900 Other Current Charges	8,568 FY18 Expenditure 0 0 0 0 0 0 0 9,822	8,810 FY19 Expenditure 0 0 0 0 0 0 27,371	6,200 FY20 Appropriation 0 0 0 0 0 0 0 1,400	11,200 FY21 Adopted 0 0 0 0 0 0 1,400	5,000 Inc/Dec 20 vs 21 0 0 0 0 0 0 0 0 0 0
Current Chgs & Oblig 54300 Workers' Comp Medical 54400 Legal Liabilities 54500 Aid To Veterans 54600 Current Charges H&I 54700 Indemnification 54800 Reserve Account 54900 Other Current Charges Total Current Chgs & Oblig Equipment 55000 Automotive Equipment	8,568 FY18 Expenditure 0 0 0 0 0 0 9,822 9,822	8,810 FY19 Expenditure 0 0 0 0 0 27,371 27,371	6,200 FY20 Appropriation 0 0 0 0 0 0 1,400 1,400	11,200 FY21 Adopted 0 0 0 0 0 1,400 1,400	5,000 Inc/Dec 20 vs 21 0 0 0 0 0 0 0 0 0 0 0
Total Supplies & Materials Current Chgs & Oblig 54300 Workers' Comp Medical 54400 Legal Liabilities 54500 Aid To Veterans 54600 Current Charges H&I 54700 Indemnification 54800 Reserve Account 54900 Other Current Charges Total Current Chgs & Oblig Equipment 55000 Automotive Equipment 55400 Lease/Purchase	8,568 FY18 Expenditure 0 0 0 0 0 0 9,822 9,822 FY18 Expenditure 0 0	8,810 FY19 Expenditure 0 0 0 0 0 27,371 27,371 FY19 Expenditure 0 0	6,200 FY20 Appropriation 0 0 0 0 0 1,400 1,400 FY20 Appropriation 0 0 0	11,200 FY21 Adopted 0 0 0 0 0 1,400 1,400 FY21 Adopted 0 0 0 0	5,000 Inc/Dec 20 vs 21 0 0 0 0 0 0 0 Inc/Dec 20 vs 21 0 0 0 0 0
Current Chgs & Oblig 54300 Workers' Comp Medical 54400 Legal Liabilities 54500 Aid To Veterans 54600 Current Charges H&I 54700 Indemnification 54800 Reserve Account 54900 Other Current Charges Total Current Chgs & Oblig Equipment 55000 Automotive Equipment 55400 Lease/Purchase 55600 Office Furniture & Equipment	8,568 FY18 Expenditure 0 0 0 0 0 0 9,822 9,822 FY18 Expenditure 0 0 0 0	8,810 FY19 Expenditure 0 0 0 0 0 27,371 27,371 FY19 Expenditure 0 0 0 0	6,200 FY20 Appropriation 0 0 0 0 0 1,400 1,400 FY20 Appropriation 0 0 0 0 0 0 0 0 0 0 0 0 0 0 0 0 0 0	11,200 FY21 Adopted 0 0 0 0 0 1,400 1,400 FY21 Adopted 0 0 0 0 0 0 0 0 0 0 0 0 0 0 0 0 0 0	5,000 Inc/Dec 20 vs 21 0 0 0 0 0 0 0 Inc/Dec 20 vs 21 0 0 0 0 0 0 0 0 0 0 0 0 0 0 0 0 0 0
Total Supplies & Materials Current Chgs & Oblig 54300 Workers' Comp Medical 54400 Legal Liabilities 54500 Aid To Veterans 54600 Current Charges H&I 54700 Indemnification 54800 Reserve Account 54900 Other Current Charges Total Current Chgs & Oblig Equipment 55000 Automotive Equipment 55400 Lease/Purchase 55600 Office Furniture & Equipment 55900 Misc Equipment	8,568 FY18 Expenditure 0 0 0 0 0 0 9,822 9,822 FY18 Expenditure 0 0 0 0 0 0	8,810 FY19 Expenditure 0 0 0 0 0 27,371 27,371 FY19 Expenditure 0 0 0 13,089	6,200 FY20 Appropriation 0 0 0 0 0 1,400 1,400 FY20 Appropriation 0 0 0 0 0 0 0 0 0 0 0 0 0 0 0 0 0 0	11,200 FY21 Adopted 0 0 0 0 0 1,400 1,400 FY21 Adopted 0 0 0 0 0 0 0 0 0 0 0 0 0 0 0 0 0 0	5,000 Inc/Dec 20 vs 21 0 0 0 0 0 0 0 Inc/Dec 20 vs 21 0 0 0 0 0 0 0 0 0 0 0 0 0 0 0 0 0 0
Current Chgs & Oblig 54300 Workers' Comp Medical 54400 Legal Liabilities 54500 Aid To Veterans 54600 Current Charges H&I 54700 Indemnification 54800 Reserve Account 54900 Other Current Charges Total Current Chgs & Oblig Equipment 55000 Automotive Equipment 55400 Lease/Purchase 55600 Office Furniture & Equipment 55900 Misc Equipment Total Equipment	8,568 FY18 Expenditure 0 0 0 0 0 9,822 9,822 FY18 Expenditure 0 0 0 0 0 0 0	8,810 FY19 Expenditure 0 0 0 0 0 27,371 27,371 FY19 Expenditure 0 0 0 13,089 13,089	6,200 FY20 Appropriation 0 0 0 0 0 1,400 1,400 FY20 Appropriation 0 0 0 0 0 0 0 0 0 0 0 0 0 0 0 0 0 0	11,200 FY21 Adopted 0 0 0 0 0 1,400 1,400 FY21 Adopted 0 0 0 0 0 0 0 0 0 0	5,000 Inc/Dec 20 vs 21 0 0 0 0 0 0 0 Inc/Dec 20 vs 21
Total Supplies & Materials Current Chgs & Oblig 54300 Workers' Comp Medical 54400 Legal Liabilities 54500 Aid To Veterans 54600 Current Charges H&I 54700 Indemnification 54800 Reserve Account 54900 Other Current Charges Total Current Chgs & Oblig Equipment 55000 Automotive Equipment 55400 Lease/Purchase 55600 Office Furniture & Equipment Total Equipment Other	8,568 FY18 Expenditure 0 0 0 0 0 9,822 9,822 FY18 Expenditure 0 0 0 0 0 FY18 Expenditure	8,810 FY19 Expenditure 0 0 0 0 0 27,371 27,371 27,371 FY19 Expenditure 0 0 13,089 13,089 FY19 Expenditure	6,200 FY20 Appropriation 0 0 0 0 0 1,400 1,400 FY20 Appropriation 0 0 0 0 0 0 FY20 Appropriation	11,200 FY21 Adopted 0 0 0 0 0 1,400 1,400 FY21 Adopted 0 0 0 0 FY21 Adopted	5,000 Inc/Dec 20 vs 21 0 0 0 0 0 0 0 0 Inc/Dec 20 vs 21 0 Inc/Dec 20 vs 21
Total Supplies & Materials Current Chgs & Oblig 54300 Workers' Comp Medical 54400 Legal Liabilities 54500 Aid To Veterans 54600 Current Charges H&I 54700 Indemnification 54800 Reserve Account 54900 Other Current Charges Total Current Chgs & Oblig Equipment 55000 Automotive Equipment 55400 Lease/Purchase 55600 Office Furniture & Equipment 55900 Misc Equipment Total Equipment Other	8,568 FY18 Expenditure 0 0 0 0 0 9,822 9,822 FY18 Expenditure 0 0 0 0 0 FY18 Expenditure	8,810 FY19 Expenditure 0 0 0 0 0 27,371 27,371 27,371 FY19 Expenditure 0 0 13,089 13,089 FY19 Expenditure 0 0 0 0 0 0 0 0 0 0 0 0 0 0 0 0 0 0	6,200 FY20 Appropriation 0 0 0 0 0 1,400 1,400 FY20 Appropriation 0 0 0 0 0 0 0 0 0 0 0 0 0 0 0 0 0 0	11,200 FY21 Adopted 0 0 0 0 0 1,400 1,400 FY21 Adopted 0 0 0 0 FY21 Adopted	5,000 Inc/Dec 20 vs 21 0 0 0 0 0 0 0 0 Inc/Dec 20 vs 21 0 Inc/Dec 20 vs 21 Inc/Dec 20 vs 21
Total Supplies & Materials Current Chgs & Oblig 54300 Workers' Comp Medical 54400 Legal Liabilities 54500 Aid To Veterans 54600 Current Charges H&I 54700 Indemnification 54800 Reserve Account 54900 Other Current Charges Total Current Chgs & Oblig Equipment 55000 Automotive Equipment 55400 Lease/Purchase 55600 Office Furniture & Equipment 55900 Misc Equipment Total Equipment Other 56200 Special Appropriation 57200 Structures & Improvements	8,568 FY18 Expenditure 0 0 0 0 0 9,822 9,822 FY18 Expenditure 0 0 0 0 FY18 Expenditure	8,810 FY19 Expenditure 0 0 0 0 0 0 27,371 27,371 27,371 FY19 Expenditure 0 0 13,089 13,089 FY19 Expenditure 0 0 0 0 0 0 0 0 0 0 0 0 0 0 0 0 0 0	6,200 FY20 Appropriation 0 0 0 0 0 1,400 1,400 FY20 Appropriation 0 0 0 0 FY20 Appropriation 0 FY20 Appropriation	11,200 FY21 Adopted 0 0 0 0 0 1,400 1,400 FY21 Adopted 0 0 0 FY21 Adopted 0 0 0 0 0 0 0 0 0 0 0 0 0 0 0 0 0 0	5,000 Inc/Dec 20 vs 21 0 0 0 0 0 0 0 0 Inc/Dec 20 vs 21 0 0 Inc/Dec 20 vs 21 0 0 0 0 Inc/Dec 20 vs 21
Total Supplies & Materials Current Chgs & Oblig 54300 Workers' Comp Medical 54400 Legal Liabilities 54500 Aid To Veterans 54600 Current Charges H&I 54700 Indemnification 54800 Reserve Account 54900 Other Current Charges Total Current Chgs & Oblig Equipment 55000 Automotive Equipment 55400 Lease/Purchase 55600 Office Furniture & Equipment Total Equipment Other 56200 Special Appropriation 57200 Structures & Improvements 58000 Land & Non-Structure	8,568 FY18 Expenditure 0 0 0 0 0 9,822 9,822 FY18 Expenditure 0 0 0 0 FY18 Expenditure	8,810 FY19 Expenditure 0 0 0 0 0 27,371 27,371 27,371 FY19 Expenditure 0 0 13,089 13,089 FY19 Expenditure 0 0 0 0 0 0 0 0 0 0 0 0 0 0 0 0 0 0	6,200 FY20 Appropriation 0 0 0 0 0 1,400 1,400 FY20 Appropriation 0 0 0 0 0 0 0 0 0 0 0 0 0 0 0 0 0 0	11,200 FY21 Adopted 0 0 0 0 0 1,400 1,400 FY21 Adopted 0 0 0 0 FY21 Adopted	5,000 Inc/Dec 20 vs 21 0 0 0 0 0 0 0 0 Inc/Dec 20 vs 21 0 0 0 Inc/Dec 20 vs 21 0 0 0 0 Inc/Dec 20 vs 21
Total Supplies & Materials Current Chgs & Oblig 54300 Workers' Comp Medical 54400 Legal Liabilities 54500 Aid To Veterans 54600 Current Charges H&I 54700 Indemnification 54800 Reserve Account 54900 Other Current Charges Total Current Chgs & Oblig Equipment 55000 Automotive Equipment 55400 Lease/Purchase 55600 Office Furniture & Equipment 55900 Misc Equipment Total Equipment Other 56200 Special Appropriation 57200 Structures & Improvements	8,568 FY18 Expenditure 0 0 0 0 0 9,822 9,822 FY18 Expenditure 0 0 0 0 FY18 Expenditure	8,810 FY19 Expenditure 0 0 0 0 0 0 27,371 27,371 27,371 FY19 Expenditure 0 0 13,089 13,089 FY19 Expenditure 0 0 0 0 0 0 0 0 0 0 0 0 0 0 0 0 0 0	6,200 FY20 Appropriation 0 0 0 0 0 1,400 1,400 FY20 Appropriation 0 0 0 0 0 FY20 Appropriation 0 FY20 Appropriation	11,200 FY21 Adopted 0 0 0 0 0 1,400 1,400 FY21 Adopted 0 0 0 FY21 Adopted 0 0 0 0 0 0 0 0 0 0 0 0 0 0 0 0 0 0	5,000 Inc/Dec 20 vs 21 0 0 0 0 0 0 0 0 Inc/Dec 20 vs 21 0 0 Inc/Dec 20 vs 21 0 0 0 0 Inc/Dec 20 vs 21

Department Personnel

Title	Union Code	Grade	Position	FY21 Salary	Title	Union Code	Grade	Position	FY21 Salary
Assistant Dir Communications Manager Constituent Advocacy	MYO MYO MYO	08 08 06	1.00 1.00 1.00	84,970 67,133 57,227	Outreach & Engagement Manager Policy Analyst Prj Manager	MYO MYO MYO	07 08 08	1.00 1.00 1.00	61,482 79,716 76,174
Coordinator Dirctor	CDH	NG	1.00	105,867	Staff Asst III Total	МҮО	07	1.00	77,610
					Adjustments Differential Payments Other Chargebacks Salary Savings				0 127,160 0 0
					FY21 Total Request				737,339

External Funds History

Si000 Permanent Employees	51100 Emergency Employees 51200 Overtime 51300 Part Time Employees 51400 Health Insurance 51500 Pension & Annuity 51600 Unemployment Compensation 51700 Workers' Compensation 51800 Indirect Costs 51900 Medicare Total Personnel Services Contractual Services 52100 Communications 52200 Utilities 52400 Snow Removal 52500 Garbage/Waste Removal 52600 Repairs Buildings & Structures 52700 Repairs & Service of Equipment 52800 Transportation of Persons 52900 Contracted Services Total Contractual Services
51200 Overtime	51200 Overtime 51300 Part Time Employees 51400 Health Insurance 51500 Pension & Annuity 51600 Unemployment Compensation 51700 Workers' Compensation 51800 Indirect Costs 51900 Medicare Total Personnel Services Contractual Services 52100 Communications 52200 Utilities 52400 Snow Removal 52500 Garbage/Waste Removal 52600 Repairs Buildings & Structures 52700 Repairs & Service of Equipment 52800 Transportation of Persons 52900 Contracted Services Total Contractual Services
51400 Health Insurance 10,597 -4,344 0 0 51500 Pension & Annuity 0 0 0 0 51600 Unemployment Compensation 0 0 0 0 51700 Workers' Compensation 0 0 0 0 51800 Indirect Costs 0 0 0 0 51900 Medicare 518 -192 0 0 Total Personnel Services 51,648 18,338 0 0 Contractual Services FY18 Expenditure FY20 Appropriation FY21 Adopted Inc/Dec 20 vs 21 52100 Communications 0 0 0 0 0 0 52200 Utilities 0 <td>51400 Health Insurance 51500 Pension & Annuity 51600 Unemployment Compensation 51700 Workers' Compensation 51800 Indirect Costs 51900 Medicare Total Personnel Services Contractual Services 52100 Communications 52200 Utilities 52400 Snow Removal 52500 Garbage/Waste Removal 52600 Repairs Buildings & Structures 52700 Repairs & Service of Equipment 52800 Transportation of Persons 52900 Contracted Services Total Contractual Services</td>	51400 Health Insurance 51500 Pension & Annuity 51600 Unemployment Compensation 51700 Workers' Compensation 51800 Indirect Costs 51900 Medicare Total Personnel Services Contractual Services 52100 Communications 52200 Utilities 52400 Snow Removal 52500 Garbage/Waste Removal 52600 Repairs Buildings & Structures 52700 Repairs & Service of Equipment 52800 Transportation of Persons 52900 Contracted Services Total Contractual Services
51500 Pension & Annuity	51500 Pension & Annuity 51600 Unemployment Compensation 51700 Workers' Compensation 51800 Indirect Costs 51900 Medicare Total Personnel Services Contractual Services 52100 Communications 52200 Utilities 52400 Snow Removal 52500 Garbage/Waste Removal 52600 Repairs Buildings & Structures 52700 Repairs & Service of Equipment 52800 Transportation of Persons 52900 Contracted Services Total Contractual Services
51700 Workers' Compensation 0<	51700 Workers' Compensation 51800 Indirect Costs 51900 Medicare Total Personnel Services Contractual Services 52100 Communications 52200 Utilities 52400 Snow Removal 52500 Garbage/Waste Removal 52600 Repairs Buildings & Structures 52700 Repairs & Service of Equipment 52800 Transportation of Persons 52900 Contracted Services Total Contractual Services
51800 Indirect Costs 0 0 0 0 0 51900 Medicare 518 -192 0 0 Total Personnel Services 51,648 18,338 0 0 Contractual Services FY18 Expenditure FY29 Expenditure FY20 Appropriation FY21 Adopted Inc/Dec 20 vs 21 52100 Communications 0 <td< td=""><td>51800 Indirect Costs 51900 Medicare Total Personnel Services Contractual Services 52100 Communications 52200 Utilities 52400 Snow Removal 52500 Garbage/Waste Removal 52600 Repairs Buildings & Structures 52700 Repairs & Service of Equipment 52800 Transportation of Persons 52900 Contracted Services Total Contractual Services</td></td<>	51800 Indirect Costs 51900 Medicare Total Personnel Services Contractual Services 52100 Communications 52200 Utilities 52400 Snow Removal 52500 Garbage/Waste Removal 52600 Repairs Buildings & Structures 52700 Repairs & Service of Equipment 52800 Transportation of Persons 52900 Contracted Services Total Contractual Services
Total Personnel Services 51,648 18,338 0 0 Contractual Services FY18 Expenditure FY29 Expenditure FY20 Appropriation FY21 Adopted Inc/Dec 20 vs 21 52100 Communications 0 0 0 0 0 0 52200 Utilities 0 0 0 0 0 0 0 52400 Snow Removal 0 <td>Contractual Services 52100 Communications 52200 Utilities 52400 Snow Removal 52500 Garbage/Waste Removal 52600 Repairs Buildings & Structures 52700 Repairs & Service of Equipment 52800 Transportation of Persons 52900 Contracted Services Total Contractual Services</td>	Contractual Services 52100 Communications 52200 Utilities 52400 Snow Removal 52500 Garbage/Waste Removal 52600 Repairs Buildings & Structures 52700 Repairs & Service of Equipment 52800 Transportation of Persons 52900 Contracted Services Total Contractual Services
52100 Communications 0 0 0 0 52200 Utilities 0 0 0 0 52400 Snow Removal 0 0 0 0 52500 Garbage/Waste Removal 0 0 0 0 52600 Repairs Buildings & Structures 0 0 0 0 52700 Repairs & Service of Equipment 0 0 0 0 52800 Transportation of Persons 5,157 0 500 500 52900 Contracted Services 198,956 145,692 155,000 155,000 Total Contractual Services 204,113 145,692 155,500 155,500 Supplies & Materials FY18 Expenditure FY19 Expenditure FY20 Appropriation FY21 Adopted Inc/Dec 20 vs 21 53000 Auto Energy Supplies 0 0 0 0 0 53200 Food Supplies 3,154 0 500 500	52100 Communications 52200 Utilities 52400 Snow Removal 52500 Garbage/Waste Removal 52600 Repairs Buildings & Structures 52700 Repairs & Service of Equipment 52800 Transportation of Persons 52900 Contracted Services Total Contractual Services
52200 Utilities 0 0 0 0 52400 Snow Removal 0 0 0 0 52500 Garbage/Waste Removal 0 0 0 0 52600 Repairs Buildings & Structures 0 0 0 0 52700 Repairs & Service of Equipment 0 0 0 0 52800 Transportation of Persons 5,157 0 500 500 52900 Contracted Services 198,956 145,692 155,000 155,000 Total Contractual Services 204,113 145,692 155,500 155,500 Supplies & Materials FY18 Expenditure FY19 Expenditure FY20 Appropriation FY21 Adopted Inc/Dec 20 vs 21 53000 Auto Energy Supplies 0 0 0 0 0 53200 Food Supplies 3,154 0 500 500	52200 Utilities 52400 Snow Removal 52500 Garbage/Waste Removal 52600 Repairs Buildings & Structures 52700 Repairs & Service of Equipment 52800 Transportation of Persons 52900 Contracted Services Total Contractual Services
52400 Snow Removal 0 0 0 0 52500 Garbage/Waste Removal 0 0 0 0 52600 Repairs Buildings & Structures 0 0 0 0 52700 Repairs & Service of Equipment 0 0 0 0 52800 Transportation of Persons 5,157 0 500 500 52900 Contracted Services 198,956 145,692 155,000 155,000 Total Contractual Services 204,113 145,692 155,500 155,500 Supplies & Materials FY18 Expenditure FY19 Expenditure FY20 Appropriation FY21 Adopted Inc/Dec 20 vs 21 53000 Auto Energy Supplies 0 0 0 0 53200 Food Supplies 3,154 0 500 500	52400 Snow Removal 52500 Garbage/Waste Removal 52600 Repairs Buildings & Structures 52700 Repairs & Service of Equipment 52800 Transportation of Persons 52900 Contracted Services Total Contractual Services
52500 Garbage/Waste Removal 0 0 0 0 52600 Repairs Buildings & Structures 0 0 0 0 52700 Repairs & Service of Equipment 0 0 0 0 52800 Transportation of Persons 5,157 0 500 500 52900 Contracted Services 198,956 145,692 155,000 155,000 Total Contractual Services 204,113 145,692 155,500 155,500 Supplies & Materials FY18 Expenditure FY19 Expenditure FY20 Appropriation FY21 Adopted Inc/Dec 20 vs 21 53000 Auto Energy Supplies 0 0 0 0 53200 Food Supplies 3,154 0 500 500	52500 Garbage/Waste Removal 52600 Repairs Buildings & Structures 52700 Repairs & Service of Equipment 52800 Transportation of Persons 52900 Contracted Services Total Contractual Services
52700 Repairs & Service of Equipment 0 0 0 0 0 0 52800 Transportation of Persons 5,157 0 500 500 500 500 500 500 500 500 500 500 500 155,000 155,000 155,000 155,000 Total Contractual Services 204,113 145,692 155,500 155,500 155,500 155,500 155,500 150 <td< td=""><td>52700 Repairs & Service of Equipment 52800 Transportation of Persons 52900 Contracted Services Total Contractual Services</td></td<>	52700 Repairs & Service of Equipment 52800 Transportation of Persons 52900 Contracted Services Total Contractual Services
52900 Contracted Services 198,956 145,692 155,000 155,000 Total Contractual Services 204,113 145,692 155,500 155,500 Supplies & Materials FY18 Expenditure FY19 Expenditure FY20 Appropriation FY21 Adopted Inc/Dec 20 vs 21 53000 Auto Energy Supplies 0 0 0 0 53200 Food Supplies 3,154 0 500 500	52900 Contracted Services Total Contractual Services
Total Contractual Services 204,113 145,692 155,500 155,500 Supplies & Materials FY18 Expenditure FY19 Expenditure FY20 Appropriation FY21 Adopted Inc/Dec 20 vs 21 53000 Auto Energy Supplies 0 0 0 0 53200 Food Supplies 3,154 0 500 500	Total Contractual Services
53000 Auto Energy Supplies 0 0 0 0 0 53200 Food Supplies 3,154 0 500 500	Cumpling 9 Matarials
53200 Food Supplies 3,154 0 500 500	Supplies & Materials
53400 Custodial Supplies 0 0 0	53200 Food Supplies 53400 Custodial Supplies
53500 Med, Dental, & Hosp Supply 0 0 0	53500 Med, Dental, & Hosp Supply
53600 Office Supplies and Materials 22 0 0 0 53700 Clothing Allowance 0 0 0 0	
53800 Educational Supplies & Mat 0 0 0 0 53900 Misc Supplies & Materials 0 0 0 0	
Total Supplies & Materials 3,176 0 500 500	
Current Chgs & Oblig FY18 Expenditure FY19 Expenditure FY20 Appropriation FY21 Adopted Inc/Dec 20 vs 21	Current Chgs & Oblig
54300 Workers' Comp Medical 0 0 0	
54400 Legal Liabilities 0 0 0 0 54600 Current Charges H&I 0 0 0 0	
54700 Indemnification 0 0 0 0	54700 Indemnification
54800 Reserve Account 0 0 0 0 0 54900 Other Current Charges 88,577 90,100 85,000 85,000	
Total Current Chgs & Oblig 88,577 90,100 85,000 85,000	Total Current Chgs & Oblig
Equipment FY18 Expenditure FY19 Expenditure FY20 Appropriation FY21 Adopted Inc/Dec 20 vs 21	Equipment
55000 Automotive Equipment 0 0 0 0 55400 Lease/Purchase 0 0 0 0	
55600 Office Furniture & Equipment 0 0 0	55600 Office Furniture & Equipment
55900 Misc Equipment 0 0 0 0 Total Equipment 0 0 0 0	
Other FY18 Expenditure FY19 Expenditure FY20 Appropriation FY21 Adopted Inc/Dec 20 vs 21	
56200 Special Appropriation 0 0 0 0	56200 Special Appropriation
57200 Structures & Improvements 0 0 0	57200 Structures & Improvements
58000 Land & Non-Structure 0 0 0 0 Total Other 0 0 0 0	
Grand Total 347,514 254,130 241,000 241,000	

Program 1. Immigrant Advancement

Yusufi Sabir Vali, Manager, Organization 113100

Program Description

The Office for Immigrant Advancement aims at building partnerships with immigrant communities, assisting immigrants to participate in city government, providing cultural competence support for city departments so that they can better serve diverse linguistic and cultural constituents, increasing access to city services for immigrants, and developing leadership among Boston immigrant communities.

Operating Budget		Actual '18	Actual '19	Approp '20	Budget '21
	ersonnel Services Ion Personnel	408,490 35,411	333,821 78,114	538,867 88.900	737,339 388,210
-	otal	443,901	411,935	627,767	1,125,549

Performance

Goal: Empowerment-develop resources to build and strengthen immigrant organizations capacity

Performance Measures	Actual '18	Actual '19	Projected '20	Target '21
# of constituents reached via MOIA newsletter and website	26,994	33,621	30,895	34,000
# of constituents served with MOIA- facilitated grants (ENB, MOIA mini- grants, external funds)	1,380	2,525	430	1,800
# of programs developed in communities	6	7	19	5

Goal: Engagement-Provide access to immigration information and community resources; Promote diversity and inclusiveness

Performance Measures	Actual '18	Actual '19	Projected '20	Target '21
# of community members engaged and reached at events/meetings/education workshops	2,000	2,180	1,276	3,000
# of community partners (community-based organizations, faith-based, higher ed, grantees, businesses, labor etc.) engaged and reached @ MOIA initiatives	290	169	813	600
# of constituents contacts (emails, calls, walk-ins)	793	543	834	450
# of events/meetings/education workshops/presentations hosted by MOIA	164	74	186	170
# of immigrants served @ twice- monthly immigration clinics, annual citizenship day, and citywide screening clinics	906	755	835	900
# of materials distributed @ city departments, community events, immigrant information corners, immigration clinincs, presentations etc.	3,410	2,410	3,169	8,000
# of social media hits (twitter and facebook)	1,079,038	282,156	159,092	300,000
# of traditional media stories	71	26	38	100

(mainstream, ethnic, local TV/radio, print)

Goal: Immigrant integration - Collaboration with city departments to improve access to city services

Performance Measures	Actual '18	Actual '19	Projected '20	Target '21
# of collaborations with city departments	312	121	215	175

External Funds Projects

DACA-DAPA Outreach Initiative

Project Mission

Purpose of funding the Deferred Action for Childhood Arrivals (DACA) & Deferred Action for Parental Accountability (DAPA) Outreach Initiative to provide programs that enable New Bostonians to play an active role in the economic, civic, social and cultural life of the city of Boston.

Immigrant Integration & Empowerment

Project Mission

The Immigrant Integration and Empower Initiative seeks to develop a detailed action plan for all City Departments and launch a citywide media and public relations campaign in mainstream, ethnic, and local media outlets to change the rhetoric about immigrants and maximize engagement and participation, and partner with nonprofits to facilitate four annual "Community Leadership Institutes" for immigrant communities that offer leadership training on taking a more active role on decision-making bodies and navigating city government services and resources. Funding is provided by the BARR Foundation that totals \$262,500 over a time frame of 30 months.

New Americans Library Corners

Project Mission

New Americans Library Corners Initiative, to provide citizenship information, financial empowerment, and legal assistance information, and other crucial programs that enable New Bostonians to play an active role in the economic, civic, social and cultural life of the city of Boston.

Office of Immigrant Advancement Fund

Project Mission

Purpose of funding the Immigrant Integration and Empowerment Initiative, Immigrant Information Corners, Immigration Advice Clinics, Citizenship Day, Mini-grants to Immigrant-led non-profit organizations, the English for New Bostonians Initiative, a city-private-community partnership providing access to English classes, and other crucial programs that enable New Bostonians to play an active role in the economic, civic, social and cultural life of the city of Boston and, to promote the commemoration and public understanding of the contributions of immigrants to become full participants in Boston.

Public Health Commission Operating Budget

Rita Nieves, Interim Executive Director, Appropriation 620000

Department Mission

The mission of the Boston Public Health Commission is to protect, preserve and promote the health and well-being of Boston residents, particularly those who are most vulnerable.

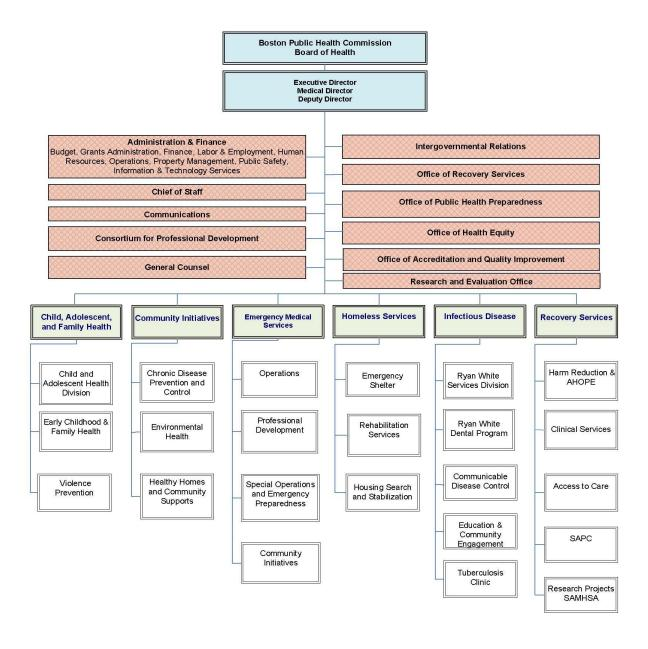
Selected Performance Goals

Public Health Services

- Advance Healthy Equity.
- Improve median response times.
- Respond to critical public health issues.
- Strengthen partnerships with healthcare.

Operating Budget	Program Name	Total Actual '18	Total Actual '19	Total Approp	Total Budget '21
	Public Health Services PHC Administration Public Health Property Total	64,187,973 11,316,056 4,059,310	69,653,333 14,478,351 3,835,718	75,440,844 13,249,510 4,715,073	91,091,090 10,497,587 4,884,852
Operating Budget	Total	79,563,339 Actual 18	87,967,402 Actual '19	93,405,427	106,473,529 Budget '21
Operating Budget		Actual 18	Actual 19	Approp '20	Budget 21
	Non Personnel	79,563,339	87,967,402	93,405,427	106,473,529
	Total	79,563,339	87,967,402	93,405,427	106,473,529

Public Health Commission Operating Budget



Department History

	FY18 Expenditures	FY19 Expenditures	FY20 Budget	FY21 Budget
Recovery Services Bureau	811,759	502,702	534,012	532,432
Residential Services	721,951	1,233,379	993,589	999,299
Resources and Referral Center	1,049,173	2,869,024	3,895,418	4,260,553
Risk Reduction and Overdose Prevention	750,726	826,336	1,281,448	1,360,411
Specialized Outpatient Counseling Services	1,295,812	1,094,369	1,181,379	1,227,626
Total Recovery Services Bureau	4,629,421	6,525,810	7,885,846	8,380,322
CAHD Health Services	3,372,493	3,361,346	3,605,541	3,785,625
Child, Adolescent and Family Health	521,152	598,068	840,298	886,666
Family Justice Center	252,788	346,041	382,833	397,215
Healthy Baby/Healthy Child	3,458,241	3,416,194	3,960,329	3,939,633
VIP/Trauma Prevention	2,399,799	2,966,646	3,266,236	4,658,653
Youth Development Network	517,374	589,260	645,237	597,505
Total Child, Adolescent & Family Health Bureau	10,521,847	11,277,555	12,700,475	14,265,297
Asthma Prevention and Healthy Homes	554,786	725,471	726,923	777,574
Biological Safety	66,341	134,222	154,806	129,764
Community Initiatives Bureau	732,917	699,942	832,885	866,605
Environmental Hazards	1,211,238	1,660,185	1,778,719	1,879,052
Health Promotion	773,484	771,363	832,322	864,664
Injury Prevention	210,431	247,599	234,265	246,178
Mayor's Health Line	363,477	315,588	428,991	433,718
Public Health Wellness Center	338,872	415,037	424,630	428,141
Tobacco Control	71,051	105,123	83,911	105,581
Total Community Initiatives Bureau	4,789,636	5,074,530	5,497,452	5,731,276
Emergency Medical Services	55,803,919	59,430,511	62,069,171	69,748,143
Homeless Services Bureau	6,409,070	6,976,490	7,046,089	7,516,020

Communicable Diseases Control	1,674,017	2,025,117	2,154,137	2,207,816
Education and Outreach	1,946,904	1,511,750	1,938,855	2,119,028
State of Emergency for Communities of Color	100,000	-	100,000	100,000
Infectious Disease Bureau	223,917	536,047	633,955	678,946
Total Infectious Diseases Bureau	3,944,838	4,072,914	4,826,947	5,105,790
Accreditation and Quality Improvement	229,976	215,392	246,462	237,014
Communications	368,601	372,252	550,880	560,243
Community Health Centers	4,109,987	3,634,531	3,786,772	3,786,772
Consortium for Professional Development	806,198	827,918	905,244	908,640
Information Technology Services	4,581,807	4,196,497	4,026,355	4,138,319
Intergovernmental Relations	251,009	278,569	287,972	243,806
Program Operations	2,522,585	2,458,547	2,341,043	2,576,558
Public Health Preparedness	240,172	201,134	188,859	192,920
Racial Equity and Health Improvement	737,579	891,738	765,642	2,347,664
Research and Evaluation	1,278,522	1,406,200	1,548,618	3,132,837
Total Public Health Service Centers	15,126,436	14,482,778	14,647,847	18,124,773
Total Public Health Services Expenditures	101,225,167	107,840,588	114,673,827	128,871,622
Program Revenue EMS	36,608,223	34,231,606	38,812,684	37,780,532
Program Revenue Non EMS	421,043	376,291	420,000	_
Public Health Program Revenue	37,029,266	34,607,897	39,232,684	37,780,532
<u> </u>				
TOTAL PUBLIC HEALTH SERVICES	64,195,901	73,232,691	75,441,143	91,091,090
	FY18 Expenditures	FY19 Expenditures	FY20 Budget	FY21 Budget
	Expenditures	Expenditures	F120 Duuget	1121 Buuget
Administration	290,660	741,679	580,855	573,217
Budget and Grants Office	1,368,598	1,375,218	1,378,336	1,431,786
Executive Director	1,254,105	1,331,011	1,264,677	1,296,348
Finance		2 222 422	0.400.004	
	3,262,684	3,666,180	3,190,924	3,300,663

Labor and Employment	412,605	419,946	456,719	465,146
Office of the General Counsel	1,081,214	757,241	768,164	915,442
Security Administration	3,662,174	3,758,076	3,737,940	4,199,800
Public Health Nursing Administration	2,971	5,747	12,500	12,500
Programs Professional Development				14,000
Health Insurance - Retirees	1,937,900	2,158,965	2,034,859	
Administration Expenditures	14,621,975	15,540,233	14,997,039	13,854,070
Administration Revenue	5,357,600	4,857,883	4,002,827	4,286,383
TOTAL ADMINISTRATION	9,264,375	10,682,350	10,994,212	9,567,687
	FY18 Expenditures	FY19 Expenditures	FY20 Budget	FY21 Budget
Albany Street Campus	876,089	828,318	844,707	896,401
Long Island Campus	970,022	1,083,834	1,294,740	1,329,587
Mattapan Campus	877,345	853,039	1,190,451	1,274,387
Northampton Square	1,670,105	1,353,058	1,642,172	1,854,755
Property Administration	739,328	844,029	950,115	933,647
Southampton Campus	545,698	1,152,885	1,121,887	1,151,075
Environmental Remediation	25,017	-	-	
Total Property Expenditures	5,703,604	6,115,163	7,044,073	7,439,852
Property Revenue	2,676,899	2,664,342	2,324,000	2,555,000
MOMAL PROPERTY	2 026 705	2.450.921	4 720 072	4 994 952
TOTAL PROPERTY	3,026,705	3,450,821	4,720,073	4,884,852
	FY18	FY19		
	Expenditures	Expenditures	FY20 Budget	FY21 Budget
	2.250.000	2.270.000	2.272.000	2.250.000
Other Post Employment Benefits (OPEB)	2,250,000	2,250,000	2,250,000	2,250,000
Total Other Expenditures	2,250,000	2,250,000	2,250,000	2,250,000
	-,,	- 11	- ,,	-,,

Change in Fund Balance	826,358	(856,785)	-	(1,320,100)
COB Appropriation Grand Total	79,563,339	88,759,077	93,405,428	106,473,529

Personnel FTEs

PUBLIC HEALTH PROGRAMS	FY20 Internal	FY20 External	FY20 Total	FY21 Internal	FY21 External	FY21 Total
Recovery Services Bureau	3.37	=	3.37	3.37	-	3.37
Community Prevention Services	-	3.42	3.42	-	4.14	4.14
Residential Services	12.39	46.40	58.79	11.75	45.40	57.15
Resources and Referral Center	34.64	0.10	34.74	35.08	0.28	35.36
Risk Reduction and Overdose Prevention	16.85	16.28	33.13	17.05	13.81	30.86
Specialized Outpatient Counseling Services	12.42	2.70	15.12	12.42	2.70	15.12
Total Addictions Prevention, Treatment, & Recovery Support Services Bureau	79.67	68.90	148.57	79.67	66.33	146.00
Boston Healthy Start	-	4.00	4.00	-	3.50	3.50
CAHD Health Services	32.74	7.76	40.50	33.74	7.39	41.13
Child, Adolescent and Family Health	6.00	-	6.00	6.00	-	6.00
Early Childhood Mental Health	-	-	-	-	3.00	3.00
Family Justice Center	4.00	-	4.00	4.00	-	4.00
Healthy Baby/Healthy Child	35.13	1.78	36.91	34.71	1.19	35.90
VIP/Trauma Prevention	12.35	8.65	21.00	15.40	8.60	24.00
Youth Development Network	7.50	-	7.50	6.50	-	6.50
Total Child, Adolescent, & Family Health Bureau	97.72	22.19	119.91	100.35	23.68	124.03
Asthma Prevention and Healthy Homes	6.82	0.03	6.85	6.87	0.03	6.90
Biological Safety	0.94	0.26	1.20	0.83	0.24	1.07
Community Initiatives Bureau	5.40	-	5.40	5.40	=	5.40
Environmental Hazards	15.08	4.32	19.40	15.10	4.43	19.53
Health Promotion	8.00	-	8.00	8.00	-	8.00
Injury Prevention	2.35	-	2.35	2.35	-	2.35
Mayor's Health Line	4.60	1.00	5.60	4.60	2.00	6.60

Public Health Wellness Center	4.87	-	4.87	4.86	-	4.86
Tobacco Control	0.88	4.12	5.00	0.93	4.07	5.00
Total Community Initiatives Bureau	48.94	9.73	58.67	48.94	10.77	59.71
Emergency Medical Services	425.00	1.50	426.50	425.00	1.50	426.50
Homeless Services Bureau	71.70	92.50	164.20	71.70	102.70	174.40
AIDS Program	-	18.14	18.14	-	18.26	18.26
CDC - Public Health Preparedness	-	2.20	2.20	-	2.30	2.30
Communicable Diseases Control	16.58	0.77	17.35	15.62	0.76	16.38
Education and Outreach	4.65	-	4.65	6.02	-	6.02
HIV Dental	-	6.30	6.30	-	5.85	5.85
Infectious Disease Bureau	2.86	-	2.86	2.82	-	2.82
Tuberculosis Clinic	-	6.50	6.50	-	6.37	6.37
Total Infectious Disease Bureau	24.09	33.91	58.00	24.46	33.54	58.00
Accreditation and Quality Improvement	2.00	-	2.00	2.00	-	2.00
Communications	3.59	-	3.59	3.59	-	3.59
Consortium for Professional Development	7.65	0.15	7.80	7.65	0.15	7.80
Death Registry/Permits	-	2.65	2.65	-	2.80	2.80
Information Technology Services	19.00	-	19.00	19.00	-	19.00
Intergovernmental Relations	2.00	-	2.00	2.00	-	2.00
Program Operations	10.00	-	10.00	10.00	-	10.00
Public Health Preparedness	1.26	13.18	14.44	1.26	13.15	14.41
Racial Equity and Health Improvement	5.00	-	5.00	7.00	-	7.00
Research and Evaluation	10.00	-	10.00	12.00	-	12.00
Total Public Health Service Centers	60.50	15.98	76.48	64.50	16.10	80.60
TOTAL PUBLIC HEALTH PROGRAMS	807.62		1,052.33	814.62	254.62	1,069.24

		244.71				
ADMINISTRATION	FY20 Internal	FY20 External	FY20 Total	FY19 Internal	FY19 External	FY19 Total
Administration	4.00	-	4.00	4.00	-	4.00
Budget and Grants Office	10.25	-	10.25	10.25	-	10.25
Executive Director	6.00	-	6.00	6.00	-	6.00
Finance	25.00	-	25.00	25.00	-	25.00
Human Resources	9.00	-	9.00	9.00	-	9.00
Labor and Employment	3.00	-	3.00	3.00	-	3.00
Office of the General Counsel	6.00	-	6.00	6.00	-	6.00
Security Administration	47.00	-	47.00	47.00	-	47.00
Administration	110.25	-	110.25	110.25	-	110.25
PROPERTY	FY20 Internal	FY20 External	FY20 Total	FY19 Internal	FY19 External	FY19 Total
Albany Street Campus	3.60	-	3.60	3.60	-	3.60
Long Island Campus	1.20	-	1.20	1.20	-	1.20
Mattapan Campus	2.90	-	2.90	2.90	-	2.90
Northampton Square	6.95	-	6.95	6.95	-	6.95
Southampton Campus	2.35	-	2.35	2.35	-	2.35
Property Administration	6.00	-	6.00	6.00	-	6.00
TOTAL PROPERTY	23.00	-	23.00	23.00	-	23.00
TOTAL FTE's	940.87	244.71	1,185.58	947.87	254.62	1,202.49

Program 1. Public Health Services

Rita Nieves, Interim Executive Director, Organization 620100

Program Description

The Boston Public Health Commission promotes the health of the people of Boston by protecting and fostering the three core functions of public health: assessment, assurance and policy development. It carries out these functions through a wide variety of activities including health promotion and disease prevention initiatives (such as neighborhood outreach and community education); provision of critical health services for vulnerable, under-served and at-risk populations (such as health and wellness clinical and education services for school aged children, emergency shelter and transitional housing and support services for the homeless, and substance abuse treatment for those suffering from addiction); emergency preparedness and response (such as pre-hospital emergency medical care and transport, infectious disease surveillance and outbreak control, and environmental hazards prevention and response); monitoring and reporting on the health status of the city's residents (such as city wide and disease specific health status reports); and development of public policy approaches that support positive health outcomes (such as tobacco control, banning the use of transfats in food establishments, regulating biological laboratories, and environmental health regulations).

Operating Budget	Actual '18	Actual '19	Approp '20	Budget '21
Non Personnel	64,187,973	69,653,333	75,440,844	91,091,090
Total	64,187,973	69,653,333	75,440,844	91,091,090

Performance

Goal: Advance Healthy Equity

Performance Measures	Actual '18	Actual '19	Projected '20	Target '21
% HIV services clients from communities of color	75%	73.5%	76%	75%
Number of individuals who receive trauma-informed services	367	503	1,038	1,200

Goal: Improve median response times

Performance Measures	Actual '18	Actual '19	Projected '20	Target '21
Median response time for Priority 1 calls	6.3	6.2	6	6
Median response time for Priority 2 calls	8.6	8.2	8.2	7
Median response time for Priority 3 calls	8.5	8.2	7.9	8

Goal: Respond to critical public health issues

Performance Measures	Actual '18	Actual '19	Projected '20	Target '21
% of active Boston TB cases completing an adequate course of treatment	100%	100%	100%	100%
% of babies who are low birthweight	8.7%	8.7%	8.7%	8.6%
% of tobacco retailers adhering to youth access regulations	80.7%	52.8%	73%	75%
Adult smoking rate	16	16.2	16.2	15
ED visits for asthma in children ages 5 and younger (per 10,000)	319.4	319.4	319	296

Number of homeless individuals placed in permanent housing	287	502	389	465
Number of individuals placed in recovery services	9,349	14,253	11,106	13,000

Goal: Strengthen partnerships with healthcare

Performance Measures	Actual '18	Actual '19	Projected '20	Target '21
Individuals served by the Mayor's Health Line (MHL)	12,697	8,897	13,047	12,500

Program 2. Administration

Rita Nieves, Interim Executive Director, Organization 620200

Program Description

The Boston Public Health Commission promotes the health of the people of Boston by protecting and fostering the three core functions of public health: assessment, assurance and policy development. It carries out these functions through a wide variety of activities including health promotion and disease prevention initiatives (such as neighborhood outreach and community education); provision of critical health services for vulnerable, under-served and at-risk populations (such as health and wellness clinical and education services for school aged children, emergency shelter and transitional housing and support services for the homeless, and substance abuse treatment for those suffering from addiction); emergency preparedness and response (such as pre-hospital emergency medical care and transport, infectious disease surveillance and outbreak control, and environmental hazards prevention and response); monitoring and reporting on the health status of the city's residents (such as city wide and disease specific health status reports); and development of public policy approaches that support positive health outcomes (such as tobacco control, banning the use of transfats in food establishments, regulating biological laboratories, and environmental health regulations).

Operating Budget		Actual '18	Actual '19	Approp '20	Budget '21
	Non Personnel	11,316,056	14,478,351	13,249,510	10,497,587
	Total	11,316,056	14,478,351	13,249,510	10,497,587

Program 3. Public Health Property

Rita Nieves, Interim Executive Director, Organization 620300

Program Description

The Boston Public Health Commission promotes the health of the people of Boston by protecting and fostering the three core functions of public health: assessment, assurance and policy development. It carries out these functions through a wide variety of activities including health promotion and disease prevention initiatives (such as neighborhood outreach and community education); provision of critical health services for vulnerable, under-served and at-risk populations (such as health and wellness clinical and education services for school aged children, emergency shelter and transitional housing and support services for the homeless, and substance abuse treatment for those suffering from addiction); emergency preparedness and response (such as pre-hospital emergency medical care and transport, infectious disease surveillance and outbreak control, and environmental hazards prevention and response); monitoring and reporting on the health status of the city's residents (such as city wide and disease specific health status reports); and development of public policy approaches that support positive health outcomes (such as tobacco control, banning the use of transfats in food establishments, regulating biological laboratories, and environmental health regulations).

Operating Budget		Actual '18	Actual '19	Approp '20	Budget '21
	Non Personnel	4,059,310	3,835,718	4,715,073	4,884,852
	Total	4,059,310	3,835,718	4,715,073	4,884,852

External Funds Projects

Bureau of Recovery Services

Ambulatory Services

Project Mission

Funding obtained from the Massachusetts Department of Public Health for outpatient substance misuse counseling and treatment services provided to residents of Boston.

Behavioral Health Services

Project Mission

Funding obtained from third party billing for a comprehensive mental health clinic serving men and women residents of Boston.

Boston Empowered Communities

Project Mission

Funding obtained from the Department of Health and Human Services Office of Minority Health to expand street outreach and harm reduction services in communities of color in Boston.

Boston Healthcare for the Homeless Program RIZE

Project Mission

Funding obtained from the RIZE Foundation to continue the work of the CareZone van and augment harm reduction services by adding fentanyl drug checking to the menu of Access Harm reduction Overdose Prevention Education (AHOPE) services provided to active users.

DON PAATHS Navigator

Project Mission

Funding from the Steward Health Care to fund a PAATHS Public Health Advocate to provide substance abuse treatment navigation services in the Carney Hospital Emergency Department and the St. Elizabeth's Emergency Department.

Drug Free Counseling - Income

Project Mission

Funding obtained from third-party billing for outpatient behavioral health and addiction psychiatry services provided to men and women residents of Boston.

Enhanced Needle Exchange

Project Mission

Funding from the Massachusetts Department of Public Health (MDPH) for integrated HIV/HCV/STI testing, harm reduction activities, overdose prevention, connection to treatment, and needle exchange for injecting drug users. The goal of this initiative is to reduce the incidence of HIV and hepatitis infections among injecting drug users.

Entre Familia Food Stamps

Project Mission

Funding from the Supplemental Nutrition Assistance Program (SNAP) for meals provided to Entre Familia residents.

Entre Familia Pregnant and Post-Partum Women (PPW) Wellness Program

Project Mission

Funding from Substance Abuse and Mental Health Services Administration (SAMHSA) to integrate primary care, health education, pre-natal and post-natal care and pediatric services into the family residential substance use disorder treatment model at Entre Familia.

Entre Familia - Residential Treatment Program

Project Mission

Funding from the Massachusetts Department of Public Health (MDPH) and Transitional Aid to Needy Families (TANF) to provide residential substance abuse treatment for women and children. This funding also provides for day care for children whose parents are enrolled in Entre Familia.

MBHP Entre Familia

Project Mission

Revenue generated through the Entre Familia Family Residential Program under the Family Residential Recovery Service (RRS) level of care now billable to third party payers.

MBHP Wyman Re-Entry

Project Mission

Revenue generated through the Wyman Recovery Home under the Residential Recovery Service (RRS) level of care now billable to third party payers.

Men's Substance Abuse Income

Project Mission

Funding obtained from third party billing for a comprehensive outpatient substance abuse treatment and case management program for male residents of Boston.

Massachusetts Opioid Abuse Prevention Collaborative (MOAPC)

Project Mission

Funding from the Massachusetts Department of Public Health (MDPH) for the Massachusetts Opioid Abuse Prevention Collaborative (MOAPC). MOAPC Boston is a part of state-wide initiative administered to implement local policy, practice, systems and environmental change to prevent the abuse of opioids and to reduce fatal and non-fatal opioid overdoses.

Mom's Project - Income

Project Mission

Funding obtained from reimbursements from health insurance providers to provide group counseling and individual therapy for women enrolled in the Mom's Project.

SOR Post Overdose Intervention Pilot (POIP)

Project Mission

Funding obtained from the Massachusetts Department of Public Health to continue the Post Overdose Response Team (PORT) initiative. PORT sends a harm reduction specialist and recovery coach to visit with residents in their home following an overdose event. Treatment, recovery coaching and harm reduction services are offered as part of the visit.

South Boston Collaborative Inc

Project Mission

Funding obtained from third-party billing for outpatient substance abuse services provided to young

adults and adolescents residents of Boston.

Strategic Partnership for Success

Project Mission

Funding from the Massachusetts Department of Public Health (MDPH) as part of state-wide initiative to reduce the non-medical misuse of prescription drugs among Boston area high school age youth.

Substance Abuse Prevention Collaboration

Project Mission

Funding from the Massachusetts Department of Public Health (MDPH) focusing on substance use disorder prevention and underage drinking prevention efforts targeting youth across Boston.

Transitions

Project Mission

Funding from the Massachusetts Department of Public Health (MDPH) Bureau of Substance Abuse Services for a 40-bed Transitional Support Services Program to provide intensive substance abuse counseling and short-term residence for men and women being discharged from detoxification programs and awaiting placement in residential recovery.

Wyman Food Stamps

Project Mission

Funding from the Supplemental Nutrition Assistance Program (SNAP) for meals that we provide to Wyman clients.

Wyman Recovery Home

Project Mission

Funding from the Massachusetts Department of Public Health (MDPH) Bureau of Substance Abuse Services for 25 beds to provide 4-6 months of substance use disorder recovery home services for clients with a history in the correctional system.

Child, Adolescent, Family Health

After School Out of School Time

Project Mission

After-school and out-of-school time programs provide quality academic and social supports to students both during the school year and the summer months. High-quality after-school programs supplement learning initiated during the traditional school day and help kids develop into productive citizens and healthy members of their communities.

Boston Healthy Start Initiatives (BHSI)

Project Mission

Boston Healthy Start Initiative aims to reduce disparities in infant mortality and adverse perinatal outcomes by (1) improving access to quality health care and services for women, infants and children (2) strengthening the health workforce (3) building healthy communities and (4) promoting and improving health equity by connecting with appropriate organizations and strengthening family resilience. BHSI funds 5 sites which include community-based health centers and a hospital. The families served are residents of the Boston neighborhoods of Dorchester, Mattapan, and Roxbury. Each BHSI site provides intensive case management services to Black and Latina pregnant women, prenatally and postpartum for up to 18 months post-delivery. It also supports the Father Friendly Initiative (FFI), an initiative to strengthen families by providing men with support related to life planning and informed fatherhood. This project is funded by Health Resources and Services Administration (HRSA).

CH Defending Childhood

Project Mission

The Children's DCI funds will support the Office of Capacity building and Resilience Training within the Division of Violence Prevention. The funding will support the salary of a Training Manager. This office delivers at least two 3-day Trauma, Domestic violence and Resilience Training institutes for Home Visiting and Community – Embedded Providers reaching 60 participants. Deliver at least two 3-day Trauma and Resilience Training Institute for Early Childcare Educators reaching 40 participants. Provide at least 50 hours of tailored training, coaching and technical assistance to at least five organizations (total 250-300 hours).

Community Based Crime Reduction (CBCR)

Project Mission

The CBCR grant will be used to fund a two-prong violence prevention strategy in the Bowdoin Geneva neighborhood. We will partner with Dorchester Bay Economic Development Corp and College Bound to increase services for the Re-Entry population in the neighborhood. Additionally, we will partner with Boston Police Department (BPD)/C-11 and various neighborhood service providers and resident associations to implement Crime Prevention Through Environmental Design (CPTED). Through CPTED, neighborhood groups will partner with BPD/C-11 to identify areas of the neighborhood for enhancement projects aimed at reducing crime and increasing social cohesion.

Determination of Need

Project Mission

Funding from Boston Children's Hospital Determination of Need (DON) provides funds to two community health centers to employ a mental health clinician and a family partner. Together the mental health clinician and family partner support children or adolescents who have been exposed to violence and their families with case management, home visiting, advocacy and clinical care. In addition, the team collaborates with community partners to offer training and consultation to staff and parents and to offer preventative and therapeutic groups.

Family Planning Services

Project Mission

Funding from the Action for Boston Community Development (ABCD) to employ a full-time health educator to provide services at 8 school-based health centers.

Healthy Baby/Child - Income

Project Mission

Funding obtained from various organizations to support the HB/HC food pantry.

Mental Health Systems of Care

Project Mission

Funding from the Substance Abuse and Mental Health Services Administration (SAMHSA) to expand a focus on early childhood mental health systems of care and replicate the previously-developed model for integrating early childhood mental health in primary care, building a comprehensive system of support for young children and their families diagnosed or at imminent risk for a Serious Emotional Disturbance. Expansion sites are Community Service Agencies providing Children's Behavioral Health Initiative services in Boston, Worcester, and Springfield. Funding supports a large focus on Family Engagement, including parent councils and an annual Family Engagement Summit.

Model State Supported AHEC

Project Mission

Funding from the statewide Area Health Education Center (AHEC) through UMass/Medical Center to develop and implement strategies to foster and provide community based training and education to individuals seeking careers in health professions within underserved areas for the purpose of developing

and maintaining a diverse care workforce that is prepared to deliver high quality care, with an emphasis on primary care, in underserved areas or for health disparity populations, in collaboration with health care workforce development programs and in health care safety net sites.

Safe and Successful Youth Initiative

Project Mission

Funding from state Health & Human Services budget that supports the city's PACT initiative as a pass-through from the Boston Police Department. PACT actively engages with individuals who are at high risk of being victims or perpetrators of violence. Individuals are identified by BPD as in need of services and BPHC contracts with 15 community-based organizations to provide a wide variety of support to these individuals, including education/training, job placement and housing.

School Based Health

Project Mission

Funding from the Massachusetts Department of Public Health (MDPH) to support medical services to students served by school-based health centers located in 8 Boston Public High Schools.

School Health Programs-Income

Project Mission

Funding received from third-party payers for services provided to students in school-based health centers. Funding supports medical services to students served by school-based health centers located in 8 Boston Public High Schools.

Teen Dating Violence Intervention

Project Mission

The Teen Dating Violence grant is a federal grant pass through Casa Myrna. The Start Strong program within the Division of Violence Prevention will recruit, train and retrain youth peer leaders and conduct violence prevention workshops that reach middle and high school students over the project period. Integrate Casa Myrna peers into Peer Leader training and delivery of workshops.

Trauma Recovery and Support

Project Mission

Funding from Boston Children's Hospital the Neighborhood Trauma Team Network which provides trauma response and recovery services to Boston residents impacted by community gun violence. These funds will support a BPHC a Program Manager – Performance Analytics. whose key responsibilities is the development of data management protocols and oversight of data management systems.

Welcome Family

Project Mission

Funding through Department of Public Health. The Welcome Family is a program that offers a universal, one-time home visit to mothers with newborns. The one-time home visit is conducted by a maternal child health nurse up to eight weeks postpartum and last approximately 90 minutes. Mothers are the primary target population, but any caregiver is eligible, including fathers, grandparents, adoptive and foster parents.

Community Initiatives Bureau

Asbestos Removal Permits

Project Mission

Funding obtained from permit fees paid for the regulation of asbestos abatement work in the city of Boston.

Bio-Safety Income

Project Mission

Funding obtained from annual issuance of permits to entities seeking to conduct biological research with high risk agents (BSL-3 and BSL-4).

Boston Safe Shops Nail Salon

Project Mission

Funding obtained from issuing permits for operation of nail salons.

Boston Tobacco Control - DPH

Project Mission

Funding from the Massachusetts Department of Public Health (MDPH) to educate and enforce compliance of the local laws, ordinances and regulations.

Boston Tobacco Control - Fines

Project Mission

Funding obtained from City tobacco ordinance fines, including the sale of tobacco to minors.

Boston Tobacco Control - Ordinance Permits

Project Mission

Funding obtained from permits for tobacco retailers.

BPHC Permits

Project Mission

Funding obtained from issuing permits for operation of body art facilities; licenses for body art practitioners; permits for private water well construction and/or operation; and permits for operation of junkyards, recycling businesses, waste container storage lots and issuing burial permits per state regulations with information obtained from original death certificates submitted by funeral directors for permanent registration with City of Boston Death Registry.

Childhood Injury Prevention

Project Mission

Income from sale of window guards and bicycle helmets to the public at a below-cost rate.

Childhood Lead Poisoning Prevention

Project Mission

Funding from the Massachusetts Department of Public Health (MDPH) and the federal Centers for Disease Control and Prevention to respond to elevated blood lead levels in children under six years of age. Staff members provide education, environmental and medical follow-up to ensure proper treatment, improved health status and the abatement of lead paint hazards.

Community Initiatives Income

Project Mission

Other income received by the CIB that does not fall into other defined programs such as speaker fees, stipends, etc. from outside agencies.

Connecting Consumers with Care

Project Mission

Funding from Blue Cross Blue Shield Foundation to help consumers enroll in and maintain access to coverage, collaborate with advocacy organizations to address system-level barriers, and educate and equip consumers to utilize the health care system more effectively and appropriately.

DPH (Statutory) Permits

Project Mission

Funding obtained from issuing permits for operation of tanning salons and indoor ice rinks.

Lead Training Income

Project Mission

Funding obtained from fees collected from the Moderate Risk De-leading and/or Renovate, Repair and Paint (RRP) trainings. Classes in Moderate Risk De-leading taught by program staff are conducted throughout the year and provided to home owners or their agents to teach them techniques they can use themselves to reduce lead hazards in their property. Renovate, Repair, and Paint classes teach contractors lead-safe renovation practices and qualify them for state-mandated certification.

Mass in Motion

Project Mission

Funding from the Massachusetts Department of Public Health (MDPH) supports a partnership with the Madison Park Development Corporation to reduce obesity in Roxbury by implementing policy, systems and environmental changes.

Mass Navigator Program

Project Mission

Funding from the MA Health Connector to develop and implement culturally and linguistically relevant programming that helps consumers apply, enroll and maintain health coverage. Target the city's remaining uninsured, and help to reduce churn.

Medical Marijuana

Project Mission

Funding obtained from issuing permits to operate registered medical marijuana dispensaries and dispensary agent licenses.

Residency Training Agreement

Project Mission

Funding from Boston University School of Medicine to support the supervision of dental residents.

Emergency Medical Services

911 PSAP Support and Initiatives

Project Mission

Funding from the Commonwealth of Massachusetts, overseen by the Executive Office of Public Safety and Security. The purpose of the State 911 Department PSAP and Regional Emergency Communication Center Support and Incentive Grants is to assist public-safety answering points (PSAPs) and regional emergency centers in providing enhanced 911 service. The funding is used to cover both personnel and dispatch-related expenses. Funding is managed locally through the Boston Police Department for all public safety agencies in the city (Police, Fire, and EMS).

Boston EMS Details

Project Mission

Funding obtained from billing for coverage of special events/details (i.e. sports events, performances, exhibitions, concerts, festivals, marches, parades, processions, road races, contests, and film events).

Bragdon Street Lease

Project Mission

Funding from the Mayor's Office of Emergency Management, to cover the rent expenses for 85 Bragdon Street, Jamaica Plain, Massachusetts. Said facility houses Boston's Emergency Operation Center, the EMS Special Operations Division, and preparedness equipment for both the department and City.

Central Medical Emergency Direction (CMED) Grant

Project Mission

Funding from the Region IV EMS council to cover expenses associated with providing Central Medical Emergency Direction (CMED) for the 62 cities and towns in the Metro Boston region. The system allows personnel in ambulances to contact CMED via radio and request entry notification to the destination hospital.

EMS Community Programs

Project Mission

Funding is obtained through fees associated with the Boston EMS EMT Course, provision of car seats and community CPR certification trainings. Revenue is used to cover the costs associated with these services, including personnel time, materials and car seats.

State 911 Training Grant

Project Mission

Funding from the Commonwealth of Massachusetts grant, overseen by the Executive Office of Public Safety. This grant covers fees and personnel expenses associated with approved 911 training courses for certified telecommunicators. Funding is managed locally through the Boston Police Department, for all public safety agencies in the City (Police, Fire & EMS).

Homeless Services Bureau

Boston CABHI/SAMSHA

Project Mission

Funding from the Substance Abuse and Mental Health Administration (SAMSHA) in partnership with Pine Street Inn and Boston Housing Authority to increase to house and provide evidence-based treatment and other services for chronically homeless individuals who have substance use disorders, serious mental illness as well as homeless veterans.

Behavioral Health Community Partners (BH-CP)

Project Mission

A new MassHealth initiative that provides qualified MassHealth enrollees with a service benefit called Behavioral Health Community Partners (BH-CP). BPHC/HSB under the leadership of Boston Health Care for the Homeless Program has partnered with eight community-based providers to form the Social Determinants of Health BH-CP Consortium to serve eligible MassHealth enrollees.

CPS - CSPECH

Project Mission

Funding from the Massachusetts Behavioral Health Partnership (MBHP) to provide an array of services delivered by a community-based, mobile, multidisciplinary teams of paraprofessionals. Community

Support Program (CSP) and Community Support Program for people experiencing Chronic Homelessness (CSPECH) provides reimbursement for case management and care coordination services delivered to MBHP members.

DHCD - Permanent Supportive Housing (SIF)

Project Mission

Funding from the State Department of Housing Community Development (DHCD) through line item 7004-0102 in the state budget that funds emergency assistance for homeless individuals to provide 20 units of permanent housing with supportive services for homeless men and women.

DHCD - Southampton Shelter

Project Mission

Funding from the State Department of Housing and Community Development (DHCD) through line item 7004-0102 in the state budget that funds emergency assistance for homeless individuals to provide 467 emergency shelter and transitional housing beds for homeless men and women.

DHCD - Woods Mullen Shelter

Project Mission

Funding from the State Department of Housing Community Development (DHCD) through line item 7004-0102 in the state budget that funds emergency assistance for homeless individuals to provide 200 emergency shelter beds for homeless men and women at Woods Mullen Shelter.

DMH Adult Community Support

Project Mission

Funding from the Massachusetts Department of Mental Health (MDMH) for social work services at Southampton and Woods Mullen emergency shelters.

DPH Supportive Case Management

Project Mission

The primary goal of SCM is to assist adults, families and young adults in their recovery, stabilization of their housing and achieving self-sufficiency. This goal is achieved through provision of services within a permanent or transitional housing setting that reinforces recovery through establishing community-based supports to maintain ongoing goals in the recovery process. The environment created by SCM reduces risk of relapse through encouraging and supporting residents to coalesce as a community to support each other in their recovery from substances and in the development of independent living skills.

Emergency Solutions Grant

Project Mission

Funding from the US Department of Housing and Urban Development/Emergency Solutions Grant (ESG) administered through DHCD to provide 50 overflow beds in our emergency shelters.

Friends Fund

Project Mission

Funding obtained from donations and grants received by The Friends of Boston's Homeless to support homeless services programs.

General Funds - Homeless

Project Mission

Funding obtain from donations and fees received to support homeless services.

Housing Opportunities for People with-AIDS (HOPWA)

Project Mission

Funding from the US Department of Housing and Urban Development/McKinney Housing Opportunities for People with AIDS. This funding supports the Safe Harbor Program, which serves homeless clients with HIV and substance abuse problems. Funds are used to provide case management and housing placement/stabilization services.

Housing Works Partnerships

Project Mission

Funding from the US Department of Housing and Urban Development (HUD) to provide permanent supportive housing to homeless clients who have been in BPHC shelters for more than one year. Pine Street Inn subcontracts to BPHC to house and provide stabilization services to 15 chronic homeless adults.

Long Term Stayers Housing

Project Mission

Funding from the US Department of Housing and Urban Development (HUD) to provide permanent supportive housing to homeless clients who have been in BPHC shelters for more than one year. Pine Street Inn subcontracts to BPHC to house and provide stabilization services to 10 chronically homeless adults.

MHSA - Home and Healthy for Good

Project Mission

Funding from the state budget line item 4406–3010 to the Massachusetts Housing and Shelter Alliance (MHSA). MHSA sub contracts with BPHC to fund the HUES to Home Program. The goal of the program is to house the highest utilizers of the city's emergency departments.

Pay for Success - Income

Project Mission

Funding from Massachusetts Housing and Shelter Alliance (MHSA) to provide BPHC a bonus of up to \$2,000 per client for each year that client remains in housing (for a maximum of four years) and are involved in the Commonwealth's homeless social innovation financing initiative (also known as SIF or "Pay for Success").

Pay for Success - MBHP

Project Mission

Funding from Massachusetts Behavioral Health Partnership for rent payment for clients who participate in the Commonwealth's homeless social innovation financing initiative (also known as SIF or "Pay for Success").

Rapid Rehousing for the Homeless

Project Mission

Funding from the US Department of Housing and Urban Development (HUD) to provide permanent supportive housing to homeless clients who have been in BPHC shelters for more than one year. Pine Street Inn subcontracts to BPHC to house and provide stabilization services to 15 chronic homeless adults.

Shelter Plus Care - MBHP

Project Mission

Shelter Plus Care rental assistance subsidies through MBHP under the Community Services Block grant.

Infectious Disease Bureau

CDC Suffolk County Jail

Project Mission

Funding from Suffolk County Sheriff's Department to provide HIV program services (nursing case management) at the Suffolk County Jail and House of Correction.

HIV Dental Program

Project Mission

Funding from the Massachusetts Department of Public Health to assist clients with access to dental care and reimburse dental expenses for HIV positive clients who do not have dental insurance covering western counties of Massachusetts as well as the Cape and the Islands.

HIV Emergency Relief Subcontracts

Project Mission

Funding from the Health Resources and Services Administration (HRSA) Ryan White HIV/AIDS Treatment Extension Act (RWTEA) Part A to provide a range of HIV Core and Support services for people living with HIV through subcontracts with Community Health Centers and Community Based Organizations. The service area also known as the Boston Eligible Metropolitan Area (Boston EMA) is made up of seven counties in Massachusetts and three counties in Southern New Hampshire.

I-3 Immunization

Project Mission

Funding from the Massachusetts Department of Public Health (MDPH) to assist in distribution of vaccines to healthcare providers and facilities in Boston and to follow-up on selected vaccine-preventable diseases.

Public Health Preparedness (EPI)

Project Mission

Funding from the US Centers for Disease Control and Prevention (CDC), passed through the Massachusetts Department of Public Health (MDPH), to develop epidemiological and surveillance plans related to mass dispensing of oral medication; to enhance and maintain a surveillance system used to detect significant patterns in emergency room visits; and to perform surveillance including follow-up investigations for bioterrorism and other communicable disease events.

RW Part A Administration

Project Mission

Funding from the HRSA RWTEA "Part A" to administer and manage Part A grant and sub recipients.

RW Part A Dental Program

Project Mission

Funding from the Ryan White Treatment Extension Act, Part A to assist clients with access to dental care and reimburse dental expenses for HIV positive clients who do not have dental insurance. This funding also provides support for HIV/AIDS education to clients and providers. The service area is the Boston EMA, seven counties in Massachusetts and three counties in Southern New Hampshire.

RW Part A Quality Management

Project Mission

Funding from the HRSA RWTEA "Part A" to ensure that services funded under Ryan White meet federal guidelines and improve access and quality care for individuals receiving HIV services in the EMA.

RW Part A Support Services

Project Mission

Funding from the HRSA RWTEA "Part A" to provide support and professional planning services to the Boston EMA HIV Services Planning Council.

RW Part A Training

Project Mission

This program is funded to provide training & capacity building assistance services to providers funded for Medical Case Management located in the Boston EMA. Services can be provided in a range of modalities, including but not limited to, classroom training, webinars, individualized agency technical assistance, the development and dissemination of resource materials, and through smaller regional provider meetings.

TB Clinic-3rd Party Reimbursement

Project Mission

Funding obtain from third-party payers (excluding MDPH) for TB clinic services.

Public Health Service Centers

ASPR RDHRS

Project Mission

Funding from the Assistant Secretary for Preparedness and Response passed through Massachusetts General Hospital for supporting the development of a regional disaster health response system.

CHEC Income

Project Mission

Funding obtained from fees for training programs offered through the Community Health Education Center.

Death Registry/Burial Permits

Project Mission

Funding obtained from issuing burial permits per state regulations with information obtained from original death certificates submitted by funeral directors for permanent registration with City of Boston Death Registry.

GHC Fellows Internship

Project Mission

Funding from Global Health Corps to mobilize a global community of emerging leaders to build the movement for health equity. Global Health Corps trains and supports young health leaders and helps place them in year-long full-time positions in organizations that positively impact health outcomes. The fellows work in pairs, one with a local background and the other an international background. The BPHC Global Health Corps fellows have focused on the areas of health equity communications, community health, and assisting with the BPHC accreditation process.

HMCC ASPR

Project Mission

Funding from the Assistant Secretary for Preparedness and Response passed through the Massachusetts Department of Public Health (MDPH) to support Healthcare System Preparedness, including the management and administration of the City of Boston's Health and Medical Coordinating Coalition and the Boston Hospital Preparedness Program.

HMCC MRC Reserve

Project Mission

Funding from the Massachusetts Department of Public Health (MDPH) to support the administration and management of the Boston Medical Reserve Corps volunteer program.

HMCC Public Health Emergency Preparedness

Project Mission

Funding from CDC, passed through the Massachusetts Department of Public Health (MDPH), to support public health preparedness and response initiatives in the City of Boston, including community resilience, public health emergency management, public health and healthcare emergency response and recovery, and education and training. This funding builds our capacity to provide equitable access for Boston residents to health and human services during and following an emergency.

HMCC Public Information

Project Mission

Funding from US Centers for Disease Control and Prevention (CDC), passed through the Massachusetts Department of Public Health (MDPH), to develop culturally competent risk communication plans and materials to inform and educate residents about emergency preparedness, before, during and after a public health emergency. Public information also includes communicating the need to dispense medication to the entire population within 48 hours.

MAPC Funding

Project Mission

Funding from the Barr Foundation through the Metropolitan Area Planning Council for supporting climate and community resilience in East Boston.

OPHP Income

Project Mission

Funding obtained from fees for training programs offered through the DelValle Institute for Emergency Preparedness.

Statewide Training

Project Mission

Funding from the Massachusetts Department of Public Health (MDPH) to serve as the Massachusetts Emergency Preparedness Education and Training Center. The Education and Training Center assesses, develops, delivers, coordinates, and evaluates competency-based emergency preparedness education and training utilizing an all-hazards approach while focusing on the CDC/ASPR Public Health and Healthcare Preparedness Capabilities.

UASI - Emergency Tracking

Project Mission

Funding from the Urban Area Security Initiative (UASI) through the Mayor's Office of Emergency Management that provides resources for planning, organization, and equipment, training, and exercise needs of the Metro Boston Emergency Tracking System, also known as the Patient Tracking System. This is a secure web-based, HIPAA compliant application, which facilitates incident management, family reunification and overall patient accountability during several types of emergency incidents, including mass casualty incidents, hospital evacuations, mass prophylaxis dispensing clinics and emergency shelter operations.

UASI Mutual Aid

Project Mission

Funding from the Urban Area Security Initiative (UASI) through the Mayor's Office of Emergency Management to continue supporting the Massachusetts Mutual Aid Program which supports and facilitates the evacuation of long term care facilities, and provides situational awareness and mutual aid for community health centers during emergencies.

UASI Social Services Resilience

Project Mission

Funding from the Urban Area Security Initiative (UASI) through the Mayor's Office of Emergency Management to support community, human services, and social services organizations to develop Continuity of Operations plans.

UASI Training for ESF-8

Project Mission

Funding from the Urban Area Security Initiative (UASI) through the Mayor's Office of Emergency Management to provide public health and healthcare system training for the Metro Boston Homeland Security Region.

Public Health Commission Capital Budget

Overview

Capital investment in the facilities used by the Public Health Commission improves service delivery and enhances the administration of public health services provided by the City.

FY21 Major Initiatives

- Begin planning for the development of an EMS Station in the Seaport District to account for increasing emergency response needs.
- Begin renovation of space at 201 Rivermoor Street in West Roxbury for use as an EMS
 Training Academy that will provide a dedicated space for department continuing education,
 Advanced Life Support, paramedic, recruit, and community EMT courses.
- Begin construction for a permanent Engagement Center.
- Planning is underway for bringing recovery services to Long Island. The project will include
 an assessment of programming needs and existing facility conditions along with estimated
 costs for repairs.
- Construction will begin for continued renovations at Woods Mullen Shelter, including installation of new elevator and an improved entrance.
- Upgrades to EMS radio system network and handheld devices.

Capital Budget Expenditures		Total Actual '18	Total Actual '19	Estimated '20	Total Projected '21
	Total Department	2,061,451	2,630,896	2,652,300	18,642,381

EMS RADIO SYSTEM UPGRADES

Project Mission

Design and implementation of upgrades to the EMS radio system.

Managing Department, Boston Public Health Commission Status, Implementation Underway

Location, Citywide Operating Impact, No

Authorizations					
				Non Capital	
Source	Existing	FY21	Future	Fund	Total
City Capital	1,100,000	10,800,000	11,655,000	0	23,555,000
Grants/Other	0	0	0	0	0
Total	1,100,000	10,800,000	11,655,000	0	23,555,000
Expenditures (Actual and Planned)					
	Thru				
Source	6/30/19	FY20	FY21	FY22-25	Total
City Capital	0	1,100,000	10,755,000	11,700,000	23,555,000
Grants/Other	0	0	0	0	0
Total	0	1,100,000	10,755,000	11,700,000	23,555,000

EMS SEAPORT STATION

Project Mission

Design and construction of a new EMS station.

Managing Department, Public Facilities Department Status, To Be Scheduled

Location, South Boston Operating Impact, No

Authorizations									
				Non Capital					
Source	Existing	FY21	Future	Fund	Total				
City Capital	375,000	0	0	0	375,000				
Grants/Other	0	0	0	0	0				
Total	375,000	0	0	0	375,000				
Expenditures (Actual and Planned	Expenditures (Actual and Planned)								
	Thru								
Source	6/30/19	FY20	FY21	FY22-25	Total				
City Capital	0	0	25,000	350,000	375,000				
Grants/Other	0	0	0	0	0				
Total	0	0	25,000	350,000	375,000				

EMS TRAINING ACADEMY

Project Mission

Renovate space at 201 Rivermoor Street to accommodate Emergency Medical Services (EMS) training requirements.

Managing Department, Public Facilities Department Status, In Design

Location, West Roxbury Operating Impact, No

Authorizations					
				Non Capital	
Source	Existing	FY21	Future	Fund	Total
City Capital	800,000	7,700,000	0	0	8,500,000
Grants/Other	0	0	0	0	0
Total	800,000	7,700,000	0	0	8,500,000
Expenditures (Actual and Planned)					
	Thru				
Source	6/30/19	FY20	FY21	FY22-25	Total
City Capital	0	50,000	1,500,000	6,950,000	8,500,000
Grants/Other	0	0	0	0	0
Total	0	50,000	1,500,000	6,950,000	8,500,000

ENGAGEMENT CENTER

Project Mission

Design and build a permanent Engagement Center to enhance recovery support services.

Managing Department, Public Facilities Department Status, In Design

Location, Dorchester Operating Impact, No

Authorizations					
				Non Capital	
Source	Existing	FY21	Future	Fund	Total
City Capital	800,000	7,800,000	0	0	8,600,000
Grants/Other	0	0	0	0	0
Total	800,000	7,800,000	0	0	8,600,000
Expenditures (Actual and Planned)					
	Thru				
Source	6/30/19	FY20	FY21	FY22-25	Total
City Capital	0	250,000	1,500,000	6,850,000	8,600,000
Grants/Other	0	0	0	0	0
Total	0	250,000	1,500,000	6,850,000	8,600,000

LONG ISLAND FACILITY PRESERVATION

Project Mission

Repair and upkeep of buildings on Long Island that may be utilized in the development of the recovery campus.

Managing Department, Public Facilities Department Status, New Project

Location, Harbor Islands Operating Impact, No

Authorizations					
				Non Capital	
Source	Existing	FY21	Future	Fund	Total
City Capital	0	18,000,000	0	0	18,000,000
Grants/Other	0	0	0	0	0
Total	0	18,000,000	0	0	18,000,000
Expenditures (Actual and Planned)					
	Thru				
Source	6/30/19	FY20	FY21	FY22-25	Total
City Capital	0	0	3,000,000	15,000,000	18,000,000
Grants/Other	0	0	0	0	0
Total	0	0	3,000,000	15,000,000	18,000,000

LONG ISLAND RECOVERY CAMPUS

Project Mission

Renovate existing buildings on Long Island to support the creation of a recovery campus.

Managing Department, Public Facilities Department Status, New Project

Location, Harbor Islands Operating Impact, No

Authorizations					
				Non Capital	
Source	Existing	FY21	Future	Fund	Total
City Capital	0	2,000,000	0	0	2,000,000
Grants/Other	0	0	0	0	0
Total	0	2,000,000	0	0	2,000,000
Expenditures (Actual and Planned)					
	Thru				
Source	6/30/19	FY20	FY21	FY22-25	Total
City Capital	0	0	0	2,000,000	2,000,000
Grants/Other	0	0	0	0	0
Total	0	0	0	2,000,000	2,000,000

LONG ISLAND STUDY

Project Mission

The first phase of this study will assess the current condition of the existing PHC facilities. The second phase will be the development of a master plan for the creation of a recovery campus on the island providing a range of services.

Managing Department, Public Facilities Department Status, Study Underway

Location, Harbor Islands Operating Impact, No

Authorizations					
				Non Capital	
Source	Existing	FY21	Future	Fund	Total
City Capital	2,000,000	0	0	0	2,000,000
Grants/Other	0	0	0	0	0
Total	2,000,000	0	0	0	2,000,000
Expenditures (Actual and Planned)					
	Thru				
Source	6/30/19	FY20	FY21	FY22-25	Total
City Capital	31,119	1,500,000	468,881	0	2,000,000
Grants/Other	0	0	0	0	0
Total	31,119	1,500,000	468,881	0	2,000,000

MIRANDA-CREAMER / SEFC REPAIRS

Project Mission

Roof replacement at the Miranda-Creamer and South End Fitness Center buildings. Window and masonry repairs to the interconnecting walkway. Electrical and HVAC upgrades.

Managing Department, Public Facilities Department Status, In Design

Location, South End Operating Impact, No

Authorizations					
				Non Capital	
Source	Existing	FY21	Future	Fund	Total
City Capital	800,000	0	4,300,000	0	5,100,000
Grants/Other	0	0	0	0	0
Total	800,000	0	4,300,000	0	5,100,000
Expenditures (Actual and Planned)					
	Thru				
Source	6/30/19	FY20	FY21	FY22-25	Total
City Capital	0	0	50,000	5,050,000	5,100,000
Grants/Other	0	0	0	0	0
Total	0	0	50,000	5,050,000	5,100,000

SOUTHAMPTON STREET SHELTER GENERATOR

Project Mission

Install generator at 112 Southampton Street to support the shelter and Engagement Center.

Managing Department, Public Facilities Department Status, In Construction

Location, Dorchester Operating Impact, No

Authorizations					
				Non Capital	
Source	Existing	FY21	Future	Fund	Total
City Capital	1,646,000	0	0	0	1,646,000
Grants/Other	0	0	0	0	0
Total	1,646,000	0	0	0	1,646,000
Expenditures (Actual and Planne	d)				
	Thru				
Source	6/30/19	FY20	FY21	FY22-25	Total
City Capital	52,500	750,000	843,500	0	1,646,000
Grants/Other	0	0	0	0	0
Total	52,500	750,000	843,500	0	1,646,000

WOODS MULLEN SHELTER

Project Mission

Replace elevator and relocate entryway to improve accessibility, security, and efficiency. Renovate bathrooms, showers, and increase bed space.

Managing Department, Public Facilities Department Status, In Design

Location, South End Operating Impact, No

Authorizations					
				Non Capital	
Source	Existing	FY21	Future	Fund	Total
City Capital	4,000,000	1,500,000	0	0	5,500,000
Grants/Other	0	0	0	0	0
Total	4,000,000	1,500,000	0	0	5,500,000
Expenditures (Actual and Planned)					
	Thru				
Source	6/30/19	FY20	FY21	FY22-25	Total
City Capital	0	0	500,000	5,000,000	5,500,000
Grants/Other	0	0	0	0	0
Total	0	0	500,000	5,000,000	5,500,000

Youth Engagement & Employment Operating Budget

Rashad Cope, Director, Appropriation 448000

Department Mission

The Youth Engagement & Employment appropriation is used to support activities and services for Boston's youth. The department provides youths and families with resources including employment, out of school time activities, peers who listen, and youth development opportunities.

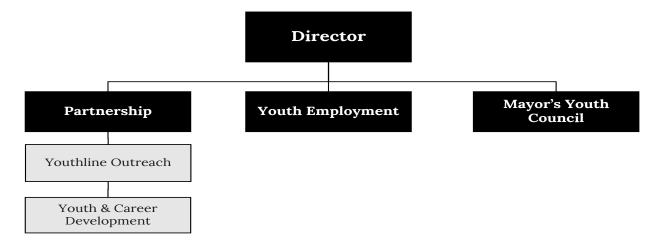
Selected Performance Goals

Youth Engagement & Employment

• To hire the maximum number of young residents.

Operating Budget	Program Name	Total Actual '18	Total Actual '19	Total Approp	Total Budget '21
	Youth Engagement & Employment	6,336,200	6,091,124	6,990,581	7,818,028
	Total	6,336,200	6,091,124	6,990,581	7,818,028
Operating Budget		Actual '18	Actual '19	Approp '20	Budget '21
Operating Budget	Personnel Services Non Personnel	Actual 18 5,482,790 853,410	Actual '19 5,184,758 906,366	Approp '20 6,281,201 709,380	7,031,817 786,211

Youth Engagement & Employment Operating Budget



Description of Services

Youth Engagement and Employment supports employment opportunities and serves as a resource for Boston youth. It provides funding for summer jobs for youth at community based organizations (CBOs) and teams aimed at citywide beautification initiatives. During the school year, Youth Engagement and Employment maintains a fully accessible via web or phone - and comprehensive database of resources available to Boston's youth and their parents. The Youthline provides timely information and referrals to education, health, sport, cultural, civic participation and after-school resources available to youth in the City of Boston.

Department History

Personnel Services	FY18 Expenditure	FY19 Expenditure	FY20 Appropriation	FY21 Adopted	Inc/Dec 20 vs 21
51000 Permanent Employees	345,653	454,878	537,517	570,047	32,530
51100 Emergency Employees 51200 Overtime	5,118,825 11,345	4,707,918 16,836	5,743,684 0	6,461,770 0	718,086 0
51600 Unemployment Compensation	6,967	5,126	0	0	0
51700 Workers' Compensation	0	0	0	0	0
Total Personnel Services	5,482,790	5,184,758	6,281,201	7,031,817	750,616
Contractual Services	FY18 Expenditure	FY19 Expenditure	FY20 Appropriation	FY21 Adopted	Inc/Dec 20 vs 21
52100 Communications	8,600	6,000	6,580	6,580	0
52200 Utilities 52400 Snow Removal	0	0	0	0	0
52500 Garbage/Waste Removal	0	0	0	0	0
52600 Repairs Buildings & Structures	0	0	0	0	0
52700 Repairs & Service of Equipment	0	0	1,000	1,000	0
52800 Transportation of Persons 52900 Contracted Services	46 180,351	0 246,327	0 59,700	0 133,231	0 73,531
Total Contractual Services	188,997	252,327	67,280	140,811	73,531
Supplies & Materials	FY18 Expenditure	FY19 Expenditure	FY20 Appropriation	FY21 Adopted	Inc/Dec 20 vs 21
53000 Auto Energy Supplies	0	0	0	0	0
53200 Food Supplies	0	1,049	0	0	0
53400 Custodial Supplies	188	474	500	500	0
53500 Med, Dental, & Hosp Supply 53600 Office Supplies and Materials	0 10,196	0 5,071	0 5,500	0 5,500	0
53700 Clothing Allowance	0	0,071	0,555	0,555	0
53800 Educational Supplies & Mat	0	0	0	0	0
53900 Misc Supplies & Materials	52,647	49,595	62,500	62,500	0
Total Supplies & Materials	63,031	49,595 56,189	62,500 68,500	68,500	0
		,	,		
Total Supplies & Materials Current Chgs & Oblig 54300 Workers' Comp Medical	63,031 FY18 Expenditure 0	56,189 FY19 Expenditure 0	68,500 FY20 Appropriation 0	68,500 FY21 Adopted 0	0 Inc/Dec 20 vs 21 0
Total Supplies & Materials Current Chgs & Oblig 54300 Workers' Comp Medical 54400 Legal Liabilities	63,031 FY18 Expenditure 0 0	56,189 FY19 Expenditure 0 0	68,500 FY20 Appropriation 0 0	68,500 FY21 Adopted 0 0	0 Inc/Dec 20 vs 21 0 0
Total Supplies & Materials Current Chgs & Oblig 54300 Workers' Comp Medical 54400 Legal Liabilities 54500 Aid To Veterans	63,031 FY18 Expenditure 0 0 0	56,189 FY19 Expenditure 0 0 0 0	68,500 FY20 Appropriation 0	68,500 FY21 Adopted 0	0 Inc/Dec 20 vs 21 0 0 0 0
Total Supplies & Materials Current Chgs & Oblig 54300 Workers' Comp Medical 54400 Legal Liabilities	63,031 FY18 Expenditure 0 0	56,189 FY19 Expenditure 0 0	68,500 FY20 Appropriation 0 0 0 0	68,500 FY21 Adopted 0 0 0 0	0 Inc/Dec 20 vs 21 0 0
Total Supplies & Materials Current Chgs & Oblig 54300 Workers' Comp Medical 54400 Legal Liabilities 54500 Aid To Veterans 54600 Current Charges H&I 54700 Indemnification 54800 Reserve Account	63,031 FY18 Expenditure 0 0 0 0 0 0 0 0	56,189 FY19 Expenditure 0 0 0 0 0 0 0 0	68,500 FY20 Appropriation 0 0 0 0 0 0 0 0 0	68,500 FY21 Adopted 0 0 0 0 0 0 0 0	0 Inc/Dec 20 vs 21 0 0 0 0 0 0 0 0
Total Supplies & Materials Current Chgs & Oblig 54300 Workers' Comp Medical 54400 Legal Liabilities 54500 Aid To Veterans 54600 Current Charges H&I 54700 Indemnification 54800 Reserve Account 54900 Other Current Charges	63,031 FY18 Expenditure 0 0 0 0 0 1,440	56,189 FY19 Expenditure 0 0 0 0 0 0 0 3,783	68,500 FY20 Appropriation 0 0 0 0 0 0 0 0 6,600	68,500 FY21 Adopted 0 0 0 0 0 0 9,900	0 Inc/Dec 20 vs 21 0 0 0 0 0 0 0 3,300
Total Supplies & Materials Current Chgs & Oblig 54300 Workers' Comp Medical 54400 Legal Liabilities 54500 Aid To Veterans 54600 Current Charges H&I 54700 Indemnification 54800 Reserve Account 54900 Other Current Charges Total Current Chgs & Oblig	63,031 FY18 Expenditure 0 0 0 0 0 1,440 1,440	56,189 FY19 Expenditure 0 0 0 0 0 0 3,783 3,783	68,500 FY20 Appropriation 0 0 0 0 0 0 0 6,600 6,600	68,500 FY21 Adopted 0 0 0 0 0 0 9,900 9,900	0 Inc/Dec 20 vs 21 0 0 0 0 0 0 0 3,300 3,300
Total Supplies & Materials Current Chgs & Oblig 54300 Workers' Comp Medical 54400 Legal Liabilities 54500 Aid To Veterans 54600 Current Charges H&I 54700 Indemnification 54800 Reserve Account 54900 Other Current Charges Total Current Chgs & Oblig Equipment	63,031 FY18 Expenditure 0 0 0 0 0 0 1,440 1,440 FY18 Expenditure	56,189 FY19 Expenditure 0 0 0 0 0 3,783 3,783 FY19 Expenditure	68,500 FY20 Appropriation 0 0 0 0 0 0 0 6,600 6,600 FY20 Appropriation	68,500 FY21 Adopted 0 0 0 0 0 9,900 9,900 FY21 Adopted	0 Inc/Dec 20 vs 21 0 0 0 0 0 0 3,300 3,300 Inc/Dec 20 vs 21
Total Supplies & Materials Current Chgs & Oblig 54300 Workers' Comp Medical 54400 Legal Liabilities 54500 Aid To Veterans 54600 Current Charges H&I 54700 Indemnification 54800 Reserve Account 54900 Other Current Charges Total Current Chgs & Oblig Equipment 55000 Automotive Equipment	63,031 FY18 Expenditure 0 0 0 0 0 0 1,440 1,440 FY18 Expenditure	56,189 FY19 Expenditure 0 0 0 0 0 0 3,783 3,783	68,500 FY20 Appropriation 0 0 0 0 0 0 6,600 6,600 FY20 Appropriation	68,500 FY21 Adopted 0 0 0 0 0 0 9,900 9,900	0 Inc/Dec 20 vs 21 0 0 0 0 0 0 3,300 3,300 Inc/Dec 20 vs 21
Total Supplies & Materials Current Chgs & Oblig 54300 Workers' Comp Medical 54400 Legal Liabilities 54500 Aid To Veterans 54600 Current Charges H&I 54700 Indemnification 54800 Reserve Account 54900 Other Current Charges Total Current Chgs & Oblig Equipment 55000 Automotive Equipment 55400 Lease/Purchase 55600 Office Furniture & Equipment	63,031 FY18 Expenditure 0 0 0 0 0 1,440 1,440 FY18 Expenditure 0 0 0 0	56,189 FY19 Expenditure 0 0 0 0 0 3,783 3,783 3,783 FY19 Expenditure 0 0 14,265	68,500 FY20 Appropriation 0 0 0 0 0 0 0 6,600 6,600 FY20 Appropriation	68,500 FY21 Adopted 0 0 0 0 0 9,900 9,900 FY21 Adopted	0 Inc/Dec 20 vs 21 0 0 0 0 0 0 3,300 3,300 Inc/Dec 20 vs 21
Total Supplies & Materials Current Chgs & Oblig 54300 Workers' Comp Medical 54400 Legal Liabilities 54500 Aid To Veterans 54600 Current Charges H&I 54700 Indemnification 54800 Reserve Account 54900 Other Current Charges Total Current Chgs & Oblig Equipment 55000 Automotive Equipment 55400 Lease/Purchase 55600 Office Furniture & Equipment 55900 Misc Equipment	63,031 FY18 Expenditure 0 0 0 0 0 1,440 1,440 FY18 Expenditure 0 0 0 37,442	56,189 FY19 Expenditure 0 0 0 0 0 3,783 3,783 3,783 FY19 Expenditure 0 14,265 17,212	68,500 FY20 Appropriation 0 0 0 0 0 0 6,600 6,600 FY20 Appropriation 0 0 0 4,500	68,500 FY21 Adopted 0 0 0 0 9,900 9,900 FY21 Adopted 0 0 0 4,500	0 Inc/Dec 20 vs 21 0 0 0 0 0 3,300 3,300 Inc/Dec 20 vs 21 0 0 0 0
Total Supplies & Materials Current Chgs & Oblig 54300 Workers' Comp Medical 54400 Legal Liabilities 54500 Aid To Veterans 54600 Current Charges H&I 54700 Indemnification 54800 Reserve Account 54900 Other Current Charges Total Current Chgs & Oblig Equipment 55000 Automotive Equipment 55400 Lease/Purchase 55600 Office Furniture & Equipment	63,031 FY18 Expenditure 0 0 0 0 0 1,440 1,440 FY18 Expenditure 0 0 0 0	56,189 FY19 Expenditure 0 0 0 0 0 3,783 3,783 3,783 FY19 Expenditure 0 0 14,265	68,500 FY20 Appropriation 0 0 0 0 0 0 6,600 6,600 FY20 Appropriation 0 0 0 4,500 4,500	68,500 FY21 Adopted 0 0 0 0 9,900 9,900 FY21 Adopted 0 0 0 0 0 0 0 0 0 0 0 0 0 0 0 0 0 0	0 Inc/Dec 20 vs 21 0 0 0 0 0 0 3,300 3,300 Inc/Dec 20 vs 21 0 0 0
Total Supplies & Materials Current Chgs & Oblig 54300 Workers' Comp Medical 54400 Legal Liabilities 54500 Aid To Veterans 54600 Current Charges H&I 54700 Indemnification 54800 Reserve Account 54900 Other Current Charges Total Current Chgs & Oblig Equipment 55000 Automotive Equipment 55400 Lease/Purchase 55600 Office Furniture & Equipment 55900 Misc Equipment	63,031 FY18 Expenditure 0 0 0 0 0 1,440 1,440 FY18 Expenditure 0 0 0 37,442	56,189 FY19 Expenditure 0 0 0 0 0 3,783 3,783 3,783 FY19 Expenditure 0 14,265 17,212	68,500 FY20 Appropriation 0 0 0 0 0 0 6,600 6,600 FY20 Appropriation 0 0 0 4,500	68,500 FY21 Adopted 0 0 0 0 9,900 9,900 FY21 Adopted 0 0 0 4,500	0 Inc/Dec 20 vs 21 0 0 0 0 0 3,300 3,300 Inc/Dec 20 vs 21 0 0 0 0
Total Supplies & Materials Current Chgs & Oblig 54300 Workers' Comp Medical 54400 Legal Liabilities 54500 Aid To Veterans 54600 Current Charges H&I 54700 Indemnification 54800 Reserve Account 54900 Other Current Charges Total Current Chgs & Oblig Equipment 55000 Automotive Equipment 55400 Lease/Purchase 55600 Office Furniture & Equipment 55900 Misc Equipment Total Equipment Other	63,031 FY18 Expenditure 0 0 0 0 1,440 1,440 FY18 Expenditure 0 0 37,442 37,442 FY18 Expenditure	56,189 FY19 Expenditure 0 0 0 0 0 3,783 3,783 3,783 FY19 Expenditure 0 0 14,265 17,212 31,477 FY19 Expenditure 562,590	68,500 FY20 Appropriation 0 0 0 0 0 0 0 6,600 6,600 FY20 Appropriation 0 4,500 4,500 FY20 Appropriation	68,500 FY21 Adopted 0 0 0 0 0 9,900 9,900 FY21 Adopted 0 4,500 4,500 FY21 Adopted	0 Inc/Dec 20 vs 21 0 0 0 0 0 3,300 3,300 Inc/Dec 20 vs 21 0 0 0 Inc/Dec 20 vs 21 0 0 0 0
Total Supplies & Materials Current Chgs & Oblig 54300 Workers' Comp Medical 54400 Legal Liabilities 54500 Aid To Veterans 54600 Current Charges H&I 54700 Indemnification 54800 Reserve Account 54900 Other Current Charges Total Current Chgs & Oblig Equipment 55000 Automotive Equipment 55400 Lease/Purchase 55600 Office Furniture & Equipment 55900 Misc Equipment Total Equipment Other 56200 Special Appropriation 57200 Structures & Improvements	63,031 FY18 Expenditure 0 0 0 0 1,440 1,440 FY18 Expenditure 0 0 37,442 37,442 FY18 Expenditure 562,500 0	56,189 FY19 Expenditure 0 0 0 0 0 0 3,783 3,783 3,783 FY19 Expenditure 0 14,265 17,212 31,477 FY19 Expenditure 562,590 0	68,500 FY20 Appropriation 0 0 0 0 0 0 0 6,600 6,600 FY20 Appropriation 0 4,500 4,500 FY20 Appropriation 562,500 0	68,500 FY21 Adopted 0 0 0 0 0 9,900 9,900 FY21 Adopted 0 4,500 4,500 FY21 Adopted 562,500 0	0 Inc/Dec 20 vs 21 0 0 0 0 0 3,300 3,300 Inc/Dec 20 vs 21 0 0 0 Inc/Dec 20 vs 21 0 0 0 0 0 0 0 0 0 0 0 0 0 0 0 0 0 0
Total Supplies & Materials Current Chgs & Oblig 54300 Workers' Comp Medical 54400 Legal Liabilities 54500 Aid To Veterans 54600 Current Charges H&I 54700 Indemnification 54800 Reserve Account 54900 Other Current Charges Total Current Chgs & Oblig Equipment 55000 Automotive Equipment 55400 Lease/Purchase 55600 Office Furniture & Equipment Total Equipment Other 56200 Special Appropriation 57200 Structures & Improvements 58000 Land & Non-Structure	63,031 FY18 Expenditure 0 0 0 0 1,440 1,440 FY18 Expenditure 0 0 37,442 37,442 47,442 562,500 0 0 0 0	56,189 FY19 Expenditure 0 0 0 0 0 0 3,783 3,783 3,783 FY19 Expenditure 0 0 14,265 17,212 31,477 FY19 Expenditure 562,590 0 0 0	68,500 FY20 Appropriation 0 0 0 0 0 0 0 6,600 6,600 FY20 Appropriation 0 4,500 4,500 4,500 FY20 Appropriation 562,500 0 0 0	68,500 FY21 Adopted 0 0 0 0 0 9,900 9,900 FY21 Adopted 0 4,500 4,500 FY21 Adopted 562,500 0 0	0 Inc/Dec 20 vs 21 0 0 0 0 0 3,300 3,300 Inc/Dec 20 vs 21 0 0 0 Inc/Dec 20 vs 21 0 0 0 0 0 0 0 0 0 0 0 0 0 0 0 0 0 0
Total Supplies & Materials Current Chgs & Oblig 54300 Workers' Comp Medical 54400 Legal Liabilities 54500 Aid To Veterans 54600 Current Charges H&I 54700 Indemnification 54800 Reserve Account 54900 Other Current Charges Total Current Chgs & Oblig Equipment 55000 Automotive Equipment 55400 Lease/Purchase 55600 Office Furniture & Equipment 55900 Misc Equipment Total Equipment Other 56200 Special Appropriation 57200 Structures & Improvements	63,031 FY18 Expenditure 0 0 0 0 1,440 1,440 FY18 Expenditure 0 0 37,442 37,442 FY18 Expenditure 562,500 0	56,189 FY19 Expenditure 0 0 0 0 0 0 3,783 3,783 3,783 FY19 Expenditure 0 14,265 17,212 31,477 FY19 Expenditure 562,590 0	68,500 FY20 Appropriation 0 0 0 0 0 0 0 6,600 6,600 FY20 Appropriation 0 4,500 4,500 FY20 Appropriation 562,500 0	68,500 FY21 Adopted 0 0 0 0 0 9,900 9,900 FY21 Adopted 0 4,500 4,500 FY21 Adopted 562,500 0	0 Inc/Dec 20 vs 21 0 0 0 0 0 3,300 3,300 Inc/Dec 20 vs 21 0 0 0 Inc/Dec 20 vs 21 0 0 0 0 0 0 0 0 0 0 0 0 0 0 0 0 0 0

Department Personnel

Title	Union Code	Grade	Position	FY21 Salary	Title	Union Code	Grade	Position	FY21 Salary
Director	MYN	NG	1.00	81,405	Youth Employment Coord	MYO	05	2.00	113,581
Mayor's Youth Council Manager	MYO	06	1.00	70,491	Youth Employment Manager	MYO	06	1.00	70,491
Office Manager.	MYO	04	1.00	58,624	Youth Outreach Coord	MYO	05	1.00	45,660
Partnerships Manager	MYO	06	1.00	67,132	Yth & Career Development Coord	MYO	05	1.00	58,862
					Total			9	566,246
					Adjustments				
					Differential Payments				0
					Other				3,800
					Chargebacks				0
					Salary Savings				0
					FY21 Total Request				570,046

External Funds History

Personnel Services	FY18 Expenditure	FY19 Expenditure	FY20 Appropriation	FY21 Adopted	Inc/Dec 20 vs 21
51000 Permanent Employees 51100 Emergency Employees 51200 Overtime 51300 Part Time Employees 51400 Health Insurance 51500 Pension & Annuity 51600 Unemployment Compensation 51700 Workers' Compensation 51800 Indirect Costs 51900 Medicare Total Personnel Services	5,000 849,426 0 0 0 0 0 0 0 0 0	0 823,000 0 0 0 0 0 0 0 0 0	936,920 0 0 0 0 0 0 0 0 0 0 936,920	0 1,000,000 0 0 0 0 0 0 0 0	0 63,080 0 0 0 0 0 0 0 0 0
Contractual Services	FY18 Expenditure	FY19 Expenditure	FY20 Appropriation	FY21 Adopted	Inc/Dec 20 vs 21
52100 Communications 52200 Utilities 52400 Snow Removal 52500 Garbage/Waste Removal 52600 Repairs Buildings & Structures 52700 Repairs & Service of Equipment 52800 Transportation of Persons 52900 Contracted Services Total Contractual Services	0 0 0 0 0 0 0 89,926 89,926	0 0 0 0 0 0 0 20,615 20,615	0 0 0 0 0 0 0	0 0 0 0 0 0 0	0 0 0 0 0 0 0 0
Supplies & Materials	FY18 Expenditure	FY19 Expenditure	FY20 Appropriation	FY21 Adopted	Inc/Dec 20 vs 21
53000 Auto Energy Supplies 53200 Food Supplies 53400 Custodial Supplies 53500 Med, Dental, & Hosp Supply 53600 Office Supplies and Materials 53700 Clothing Allowance 53800 Educational Supplies & Mat 53900 Misc Supplies & Materials Total Supplies & Materials	0 518 0 0 2,877 0 0 3,071 6,466	0 5,658 0 0 0 0 0 6,774 12,432	0 0 0 0 0 0 0 0	0 0 0 0 0 0 0 0	0 0 0 0 0 0 0 0
Current Chgs & Oblig	FY18 Expenditure	FY19 Expenditure	FY20 Appropriation	FY21 Adopted	Inc/Dec 20 vs 21
54300 Workers' Comp Medical 54400 Legal Liabilities 54600 Current Charges H&I 54700 Indemnification 54800 Reserve Account 54900 Other Current Charges Total Current Chgs & Oblig	0 0 0 0 0 0	0 0 0 0 0 0	0 0 0 0 0 0	0 0 0 0 0 0	0 0 0 0 0 0
Equipment	FY18 Expenditure	FY19 Expenditure	FY20 Appropriation	FY21 Adopted	Inc/Dec 20 vs 21
55000 Automotive Equipment 55400 Lease/Purchase 55600 Office Furniture & Equipment 55900 Misc Equipment Total Equipment	0 0 0 0 0	0 0 0 0	0 0 0 0	0 0 0 0	0 0 0 0
Other	FY18 Expenditure	FY19 Expenditure	FY20 Appropriation	FY21 Adopted	Inc/Dec 20 vs 21
56200 Special Appropriation 57200 Structures & Improvements 58000 Land & Non-Structure Total Other	0 0 0 0	0 0 0 0	0 0 0 0	0 0 0 0	0 0 0 0
Grand Total	950,818	856,047	936,920	1,000,000	63,080

Program 1. Youth Engagement & Employment

Rashad Cope, Manager, Organization 448100

Program Description

The Youth Engagement & Employment Program manages partnerships with community based organizations to provide employment, events, activities, resources, and other services for Boston's youth. This includes the summer employment program, school year employment program, Mayor's Youth Council, career development workshops, and Youth Lead the Change Participatory Budgeting.

Opera	iting Budget		Actual '18	Actual '19	Approp '20	Budget '21
		Personnel Services Non Personnel	5,482,790 853,410	5,184,758 906,366	6,281,201 709,380	7,031,817 786,211
		Total	6,336,200	6,091,124	6,990,581	7,818,028
Performance						
Goal:	To hire the maximu	ım number of young residents				
		Performance Measures	Actual '18	Actual '19	Projected '20	Target '21
		% of summer youth jobs accepted	95%	95%	90%	95%
Goal:	To hire the maximu	ım number of young residents.				
		Performance Measures	Actual '18	Actual '19	Projected '20	Target '21
		% of school-year youth jobs accepted	100%	100%	100%	100%

External Funds Projects

Youth Jobs Grant

Project Mission

As a result of events precipitated by two private companies: Bechtel International Corp. and Turner Broadcasting Systems, the city of Boston received financial settlements totaling over two million. These funds were dedicated by the Mayor to supplement the year-around youth job program.

Youth at Risk

Project Mission

The Youth at Risk program is a summer jobs program for at-risk youth funded through the Commonwealth of Massachusetts. Funds are targeted to cities in Massachusetts that have the greatest incidence of juvenile detention and adjudication, where low-income youth are especially in need of access to summer job opportunities.

Youth Employment & Enrichment Fund

Project Mission

The Youth Employment & Enrichment Fund was established 2014 to ensure that Boston youth have access to high quality opportunities for employment, enrichment and personal development during the summer and school months. The fund was made possible by financial contributions from local corporations and foundations committed to supporting youth employment in the City of Boston. The fund is used to hire youth and to pay for non-personnel costs associated with youth employees such as enrichment training, materials and supplies.